Product Datasheet

10-port Full Gigabit Managed PoE Switch

ONV-POE33010PFM



OVERVIEW

The ONV-POE33010PFM series is a full gigabit L2+ managed PoE fiber switch independently developed by ONV. It has 8*10/100/1000Base-T RJ45 ports and 2*100/1000Base-X SFP fiber slot ports. Port 1-8 can support IEEE802.3af/at standard PoE power supply. single port PoE power reaches 30W, and the maximum PoE output power is 130W(at-250W). As a PoE power supply device, it can automatically detect and recognize the power receiving equipment that meets the standard and supply power through the network cable. It can supply power to POE terminal equipment such as wireless AP, webcam, VoIP phone, building visual access control intercom through network cable, to meet the network environment that needs high-density PoE power supply, suitable for hotels, campuses, parks, supermarkets, scenic spots, Factory quarters and SMB small and medium-sized enterprises form a cost-effective network.

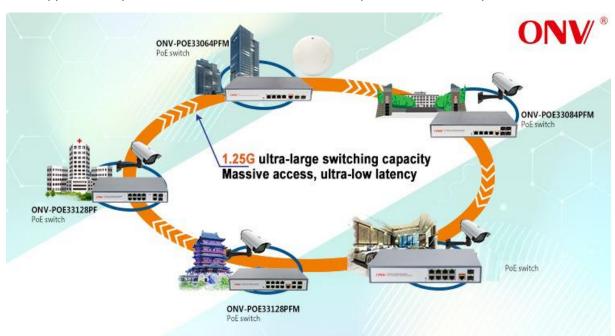
The ONV-POE33010PFM has L2+ full network management, support IPV4 management, static route full line rate forwarding, security protection mechanism, complete ACL/QoS policy and rich VLAN functions, and is easy to manage and maintain. Supports multiple network redundancy

protocols STP/RSTP/MSTP (<50ms) to improve link backup and network reliability. When one-way network fails, communication can be quickly restored to ensure important Uninterrupted communication for applications. According to the actual application requirements, you can configure multiple application services such as PoE power management, port traffic control, VLAN division, and SNMP through the Web network management mode.

FEATURE

■ Gigabit access, Gigabit SFP fiber port uplink

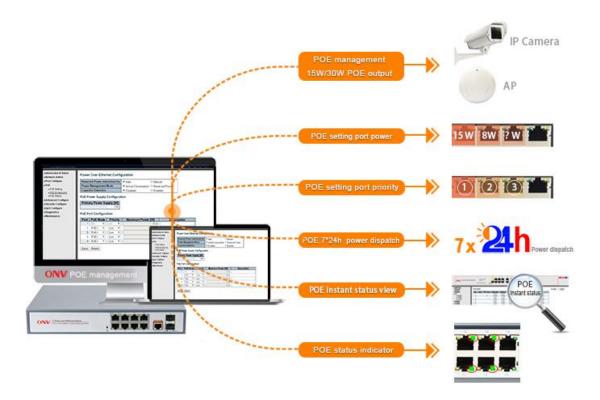
- ♦ All series support "Gigabit Ethernet port and Gigabit SFP port" combination, which enables users to flexibly build networking to meet the needs of various scenarios.
- Support non-blocking wire-speed forwarding.
- ♦ Support full-duplex based on IEEE802.3x and half-duplex based on backpressure.



■ Intelligent PoE power supply

- ♦ 8*10/100/1000Base-T RJ45 ports, meeting the needs of security monitoring, teleconferencing system, wireless coverage, and other scenarios.
- ♦ IEEE802.3af/at PoE standard, without damaging non-PoE devices.
- Priority system for PoE port, it will supply power to the high priority level port first when the power budget is insufficient and avoid overwork of the device.

 PoE network management, realize PoE port power allocation, priority setting, port power status viewing, time scheduling, etc.



Strong business processing capability

- ♦ IEEE802.1Q VLAN, flexible VLAN division.
- QoS, Priority mode based on 802.1P, Port & DSCP, queue scheduling algorithm including Equ, SP, WRR & SP+WRR.
- ♦ ALC, filter data packet through configuring matching rules, processing operation & time permission, and provide flexible and safe access control.
- ♦ IGMP V1/V2 and IGMP Snooping.
- ♦ STP/RSTP/MSTP.
- Static and dynamic aggregation.

Security

- ♦ 802.1X authentication.
- ◇ Port isolation,Storm control.

◇ IP-MAC-VLAN-Port binding.



Stable and reliable

- ♦ Low power consumption, galvanized steel casing, The fan active cooling.
- ♦ Self-developed power supply, high redundancy design, providing a long term and stable PoE power output.
- ♦ CCC,CE, FCC, RoHS.
- ♦ The user-friendly panel, it can show the device status through the LED indicator of PWR, Link ,PoE.

Easy operation and maintenance management

- ♦ Web management, CLI command line (Console, Telnet), SNMP (V1/V2/V3).
- ♦ HTTPS, SSLV3, and SSHV1/V2.
- ◇ RMON, system log, LLDP, and port traffic statistics.
- ♦ CPU monitoring, memory monitoring, Ping test, and cable diagnose.

TECHNICAL SPECIFICATION

Model	ONV-POE33010PFM	ONV-POE33010PFM-at
Interface Characteristics		
Fixed Port	8*10/100/1000Base-T PoE ports	(Data/Power)
	2*100/1000Base-X uplink SFP slo	ot ports (Data)
	1 * RS232 console port(115200,N	1,8,1)
Ethernet Port	10/100/1000Base-T(X), auto-sens	sing, full/half duplex MDI/MDI-X
Ethernet Fort	self-adaption	
Twisted Pair	10BASE-T: Cat3,4,5 UTP(≤100 m	neter)
Transmission	100BASE-TX: Cat5 or later UTP(:	≤100 meter)
Transmission	1000BASE-T: Cat5e or later UTP	(≤100 meter)
	Gigabit SFP optical fiber interface	e, default matching optical modules
SFP Slot Port	(optional order single-mode / mult	i-mode, single fiber / dual fiber optical
	module. LC)	
Optical Cable/	Multi mode: 850nm / 0 ~ 500M, si	ngle mode: 1310nm/ 0 ~ 40KM,
Distance	1550nm /0 ~ 120KM.	
Chip Parameter		
Network	L2+	
Management Type	L2 !	
	IEEE802.3 10BASE-T; IEEE802.3	Bi 10Base-T;
	IEEE802.3u 100Base-TX;	
Network Protocol	IEEE802.3ab 1000Base-T	
	IEEE802.3z 1000Base-X	
	IEEE802.3x	
Forwarding Mode	Store and Forward(Full Wire Spec	ed)

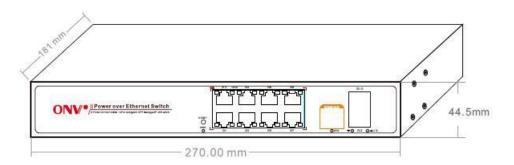
Switching Capacity	56Gbps	
Forwarding	14.88Mpps	
Rate@64byte		
MAC	8K	
Buffer Memory	4.1M	
Jumbo Frame	10K	
1551 " (Power:PWR (yellow), system :SY	'S (green), network ;Link/Act (yellow),
LED Indicator	POE: PoE (green), Fiber port: L/A	A(green)
Reset Switch	Yes, One-button factory reset	
PoE & Power		
PoE Port	Port 1 to 8 IEEE802.3af/at @ POE	
	Total power limit of PoE power supply	
	PoE output power allocation, off& af &at	
	PoE output priority configuration	
PoE Management	PoE working status	
	Delay start of power supply	
	Scheduling of PoE operation and time	
Power Supply Pin	Defaul 1/2 (+), 3/6 (-)	
Max Power Per Port	30W; IEEE802.3af/at	
Total PWR / Input		
Voltage	130W (AC100-240V)	250W (AC100-240V)
Power Consumption	Standby:<8W;Full load:<120W	Standby:<10W;Full load:<240W
	Built-in power supply, AC	Built-in power supply, AC 100~240V
Power Supply	100~240V 50-60Hz 2.3A	50-60Hz 4.1A
Physical Parameter		
Operation TEMP /		
Humidity	-25~+55°C;5%~90% RH Non cor	ndensing
Storage TEMP /	-40~+75°C;5%~95% RH Non cor	ndensing

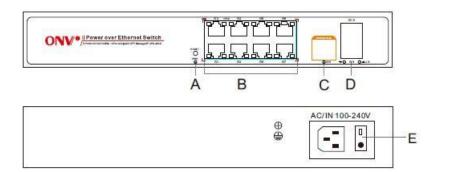
Humidity	
Dimension (L*W*H)	270*181*44.5mm
Net /Gross Weight	<1.7kg / <2.2kg
Installation	Desktop, 19 inch 1U cabinet
Certification & Warra	nty
Lightning protection / protection level	Lightning protection: 4KV 8/20us; Protection level: IP30
Certification	CCC;CE mark, commercial; CE/LVD EN60950;FCC Part 15 Class B; RoHS;
Warranty	3 years, lifelong maintenance.
Network Managemen	t Features
	IEEE802.3X (Full-duplex)
	Broadcast storm control based on port speed
Interface	Port real-time traffic management (Flow Interval)
	The speed limit of the message flow in the access port. The minimum
	particle size is 1Gbps.
	L2+ Network management
Layer 3 Features	IPV4 management
	Static route, Default route @ 128 pcs, APR @ 1024 pcs
	VLAN based on the protocol
VLAN	4K VLAN based on port, IEEE802.1q
	Port configuration of Access, Trunk, Hybrid
Port Aggregation	LACP, Static aggregation
	Max 5 aggregation groups and 8 ports per group.
Spanning Tree	STP (IEEE802.1d), RSTP (IEEE802.1w), MSTP (IEEE802.1s)
Multicast	IGMP Snooping v1/v2, Max 1024 multicast groups, Fast log out
	Multicast VLAN
Port Mirroring	Bidirectional data mirroring based on port

	Flow-based redirection
QoS	Flow-based rate limiting
	Flow-based packet filtering
	8*Output queues of each port
	802.1p/DSCP priority mapping
	Diff-Serv QoS,Priority Mark/Remark
	Queue Scheduling Algorithm (SP, WRR, SP+WRR)
	Port-based Issuing ACL
	ACL based on port and VLAN
ACL	L2 to L4 packet filtering, matching first 80 bytes message. Provide ACL
	based on MAC, Destination MAC address, IP Source, Destination IP, IP
	Protocol Type, TCP/UDP Port, TCP/UDP Port Range, and VLAN, etc.
	IP-MAC-VLAN-Port binding
	ARP inspection,Anti-DoS attack
	AAA & RADIUS,MAC learning limit
Security	Mac black holes,IP source protection
	Broadcast storm control,Backup for host datum
	SSH 2.0,SSL,Port isolation,ARP message speed limit
	User hierarchical management and password protection
DHCP	DHCP Client, DHCP Snooping, DHCP Server
	One-key recovery
	Cable Diagnose,LLDP
	Web Management (HTTPS)
Management	NTP,System work log,Ping Test
	CPU instant utilization status view
	Console/AUX Modem/Telnet/SSH2.0 CLI
	ONV-NMS - Smart Network Management System Platform
	(LLDP+SNMP)
	Download & Management on FTP, TFTP, Xmodem, SFTP,SNMP

	V1/V2C/V3
System	Category 5 Ethernet network cable
	Web browser: Mozilla Firefox 2.5 or higher, Google browser chrome V42
	or higher, Microsoft Internet Explorer10 or later;
	TCP/IP, network adapter, and network operating system (such as
	Microsoft Windows, Linux, or Mac OS X) installed on each computer in a
	network

DIMENSION



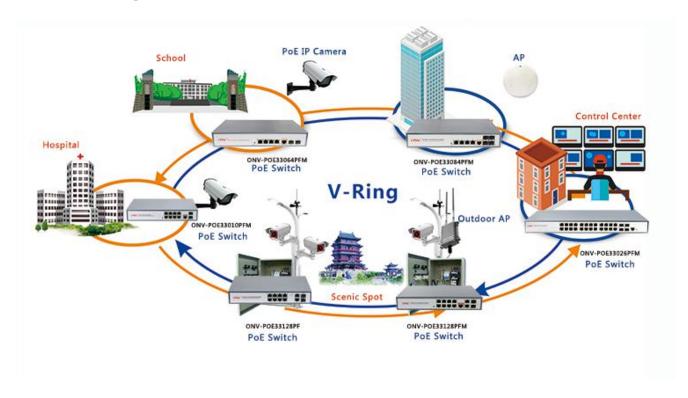


- A. Working indicator
- B. 8* PoE ports

C. Console port

- D. 2*Gigabit SFP ports
- E. AC power input port 100-240v, 50/60Hz

APPLICATION



ORDERING INFORMATION

Model	Description
ONV-POE33010PFM	L2+ managed PoE fiber switch with 8* 10/100/1000M RJ45 ports and
	2*100/1000M SFP fiber slot ports, Port 1-8 can support IEEE802.3af/at
	PoE standard, Built-in 130W power supply.
ONV-POE33010PFM-at	L2+ managed PoE fiber switch with 8* 10/100/1000M RJ45 ports and
	2*100/1000M SFP fiber slot ports, Port 1-8 can support IEEE802.3af/at
	PoE standard, Built-in 250W power supply.
Note: PoE switch does not match SFP module by default.	

PACKING LIST

	CONTENT	QTY	UNIT
	10-port full gigabit managed PoE switch	1	SET
	RJ45-DB9 Line	1	PC
Packing List	AC Power Cable	1	PC
	Mounting Kits (Hanging Ear)	1	SET
	User Guide	1	PC
	Warranty Card	1	PC

OPTICAL MODULE INFORMATION

Product	Model	Description	Unit
	ONV-2630	SFP optical module, 1.25G, multi mode dual fiber 850nm, transmission distance: 550m, LC interface, support DDM function, support hot plug and pull. SFP optical module, 1.25G, single-mode dual fiber	PC
1.25G Optical	ONV-2632	1310nm, transmission distance: 20km, LC interface, support DDM function, support hot plug and pull.	PC
Module	ONV-2612-T	SFP optical module, 1.25G, single-mode single fiber TX1310nm/RX1550nm, transmission distance: 20km, LC interface, support DDM function, support hot plug and pull.	PC
	ONV-2613-R	SFP optical module, 1.25G, single-mode single fiber TX1550nm/RX1310nm, transmission distance: 20km, LC interface, support DDM function, support hot plug	PC

		and pull.	
	ONV-2612-T- SC	SFP optical module, 1.25G, single-mode single fiber TX1310nm/RX1550nm, transmission distance: 20km, SC interface, support DDM function, support hot plug and pull.	PC
	ONV-2613-R -SC	SFP optical module, 1.25G, single-mode single fiber TX1550nm/RX1310nm, transmission distance: 20km, SC interface, support DDM function, support hot plug and pull.	PC
Power Module	ONV-2633	1.25G SFP optical module transfers to 10/100/1000M RJ45 port.	PC

RELATED PRODUCT

Model	Description
ONV-POE33020PFM	L2+ managed PoE fiber switch with 16*10/100/1000M RJ45 ports and
	4*10/1000M SFP slot ports, Port 1-16 can support IEEE802.3af/at
	PoE. Built-in 250W power supply.
	L2+ managed PoE fiber switch with 24* 10/100/1000M RJ45 ports and
ONV-POE33028PFM	4*100/1000M SFP fiber slot ports, Port 1-24 can support
	IEEE802.3af/at PoE standard, Built-in 400W power supply.
	L2+ managed PoE fiber switch with 24*10/100/1000M RJ45 ports and
ONV-POE36036PFM	8*100/1000M SFP slot ports and 4*1/10G SFP+ slot ports, Port 1-24
	can support IEEE802.3af/at PoE. Built-in 400W power supply.
ONV-POE36048PFM	L2+ managed PoE fiber switch with 48*10/100/1000M RJ45 ports and
	4*1/10G SFP+ slot ports, Port 1-48 can support IEEE802.3af/at PoE.
	Built-in 600W power supply.



	L2+ managed PoE fiber switch with 12*10/100/1000M RJ45 ports and
ONV-POE36448PFM	28*100/1000M SFP slot ports and 4*1/10G SFP+ slot ports, Port 1-8
	can support IEEE802.3af/at PoE. Built-in 400W power supply.

CONTACT US



Optical Network Video Technologies (Shenzhen) Co., Ltd.

Tel: 0086-755-33376606

Fax: 0086-755-33376608

Email: onv@onv.com.cn

Website: www.onvcom.com

Zip: 518000

Headquarter Address: Room 1003, Block D, Terra Building, Futian District, Shenzhen, China

Factory Address: The 4-6th Floor, No. 59, Huaning Road, Xinwei Community, Dalang Street,

Longhua District, Shenzhen, China

