Product Datasheet

10-port Full Gigabit Managed Fiber PoE Switch

ONV-POE33108PFM



OVERVIEW

The ONV-POE33108PFM series is a I2+ managed PoE fiber switch independently developed by ONV. It has 8*10/100/1000Base-T RJ45 ports and 2*100/1000Base-X SFP fiber slot ports. Port 1-8 can support IEEE 802.3af/at standard PoE power supply. single port PoE power reaches 30W, and the maximum PoE output power is 130W(at-250W). As a PoE power supply device, it can automatically detect and recognize the power receiving equipment that meets the standard and supply power through the network cable. It can supply power to POE terminal equipment such as wireless AP, webcam, VoIP phone, building visual access control intercom, etc. through a network cable to meet the network environment that needs high-density PoE power supply. It is suitable for hotels, campuses, parks, shopping malls, scenic spots, hospitals,, factory dormitory and small and medium-sized enterprise.

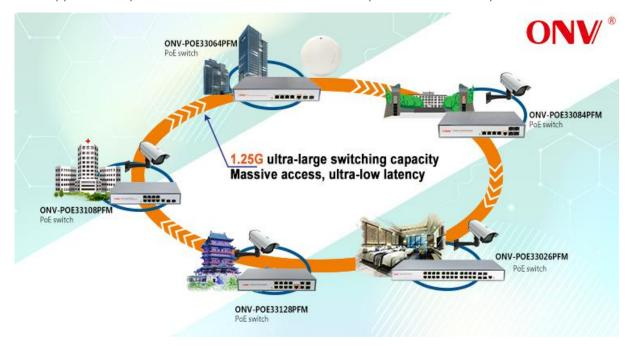
The ONV-POE33108PFM has L2+ full network management function, supports IPV4/IPV6 management, static route full line rate forwarding, complete security protection mechanism, complete ACL/QoS policy and rich VLAN functions, and is easy to manage and maintain.

Supports multiple network redundancy protocols STP/RSTP/MSTP (<50ms) and (ITU-T G.8032) ERPS to improve link backup and network reliability. When one-way network fails, communication can be quickly restored to ensure important Uninterrupted communication for applications. According to the actual application requirements, you can configure multiple application services such as PoE power management, port traffic control, VLAN division, and SNMP through the Web network management mode.

FEATURE

■ Gigabit access, gigabit SFP port uplink

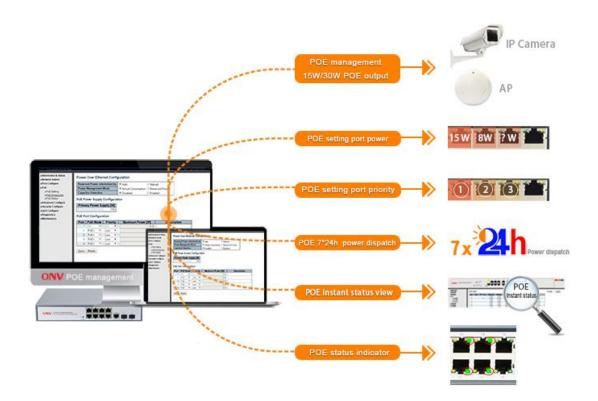
- ♦ All series supports "10/100/1000M RJ45 port + Gigabit SFP port " combination, which enables users to flexibly build networking to meet the needs of various scenarios.
- Support non-blocking wire-speed forwarding.
- ♦ Support full-duplex based on IEEE802.3x and half-duplex based on backpressure.



■ Intelligent PoE power supply

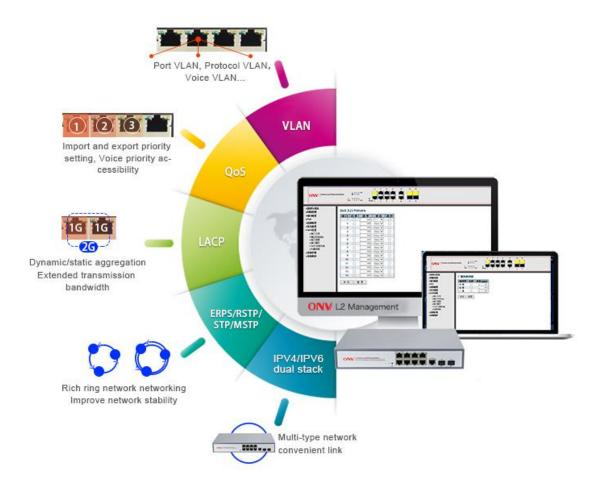
- ♦ 8*10/100/1000Base-T RJ45 ports, meeting the needs of security monitoring, teleconferencing system, wireless coverage, and other scenarios.
- ♦ IEEE 802.3af/at PoE standard, without damaging non-PoE devices.

- Priority system for PoE port, it will supply power to the high priority level port first when the power budget is insufficient and avoid overwork of the device.
- ◇ PoE network management, realize PoE port power allocation, priority setting, port power status viewing, time scheduling, etc.



Strong business processing capability

- ♦ IEEE802.1Q VLAN, flexible VLAN division, Voice VLAN and QinQ configuration.
- QoS, Priority mode based on 802.1P, Port & DSCP, queue scheduling algorithm including Equ,
 SP, WRR & SP+WRR.
- ♦ ALC, filter data packet through configuring matching rules, processing operation & time permission, and provide flexible and safe access control.
- ♦ IGMP V1/V2 and IGMP Snooping.
- ♦ ERPS/STP/RSTP/MSTP.
- ♦ Static and dynamic aggregation.



Security

- ♦ 802.1X authentication.
- Port isolation,Storm control.
- ♦ IP-MAC-VLAN-Port binding.



■ Stable and reliable

- ♦ CCC,CE, FCC, RoHS.
- ♦ Low power consumption, galvanized steel casing, The Fan active cooling.
- Self-developed power supply, high redundancy design, providing a long term and stable PoE power output.
- ♦ The user-friendly panel, it can show the device status through the LED indicator of PWR, Link ,PoE.



Easy operation and maintenance management

- ♦ Web management, CLI command line (Console, Telnet), SNMP (V1/V2/V3).
- ♦ HTTPS, SSLV3, and SSHV1/V2.
- ♦ RMON, system log, LLDP, and port traffic statistics.
- ♦ CPU monitoring, memory monitoring, Ping test, and cable diagnose.

TECHNICAL SPECIFICATION

Model	ONV-POE33108PFM	ONV-POE33108PFM-at	
Interface Characteristics			
	8*10/100/1000Base-T PoE ports	(Data/Power)	
Fixed Port	2*100/1000Base-X uplink SFP slot ports		
	1 * RS232 console port(115200,N	1,8,1)	
Ethernet Port	10/100/1000Base-T(X),auto-sens	ing,Full/half duplex MDI/MDI-X	
Linemetroit	self-adaption		
Twisted Pair	10BASE-T: Cat3,4,5 UTP(≤100 m	neter)	
Transmission	100BASE-TX: Cat5 or later UTP(:	≤100 meter)	
Halisillission	1000BASE-T: Cat5e or later UTP	(≤100 meter)	
	Gigabit SFP optical fiber interface	, default matching optical modules	
SFP Slot Port	(optional order single-mode / multi-mode, single fiber / dual fiber optical		
	module. LC)		
Optical Cable	Multi mode: 850nm 0 ~ 550M,sing	gle mode: 1310nm 0 ~ 40KM, 1550nm	
Optical Cable	0 ~ 120KM.		
Chip Parameter			
Network	L2+		
Management Type	LZT		
	IEEE802.3 10BASE-T; IEEE802.3	Bi 10Base-T;	
Network Protocol	IEEE802.3u 100Base-TX; IEEE802.3ab 1000Base-T		
Network i Totocoi	IEEE802.3z 1000Base-X		
	IEEE802.3x		
Forwarding Mode	Store and Forward(Full Wire Speed)		
Switching Capacity	192Gbps (Non-blocking)		
Forwarding	14.88Mpps		

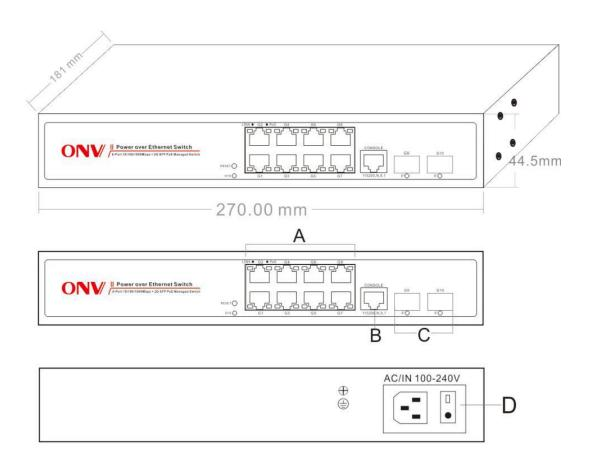
Rate@64byte			
MAC	8K		
Buffer Memory	6M		
Jumbo Frame	9.6K		
LED Indicator	Power: PWR (green), system: SYS (green), network: Link (yellow),		
LED Indicator	fiber port :L/A (green), POE: PoE (green)		
Reset Switch	Yes, One-button factory reset		
PoE & Power			
PoE Port	Port 1 to 8 IEEE802.3af/at @ PO	Е	
	Total power limit of PoE power su	upply	
	PoE output power allocation, off8	af &at	
PoE Management	PoE output priority configuration		
1 or Management	PoE working status		
	Delay start of power supply		
	Scheduling of PoE operation and time		
Power Supply Pin	Defaul 1/2 (+), 3/6 (-)		
Max Power Per Port	30W; IEEE802.3af/at		
Total PWR / Input	130W (AC100-240V)	250W (AC100-240V)	
Voltage	130VV (AC100-2+0V)	25000 (AC100-2400)	
Power Consumption	Standby<8W, Full Load<120W	Standby<10W, Full Load<240W	
Power Supply	Built-in power supply, AC	Built-in power supply, AC 100~240V	
. ower cappiy	100~240V 50-60Hz 2.3A	50-60Hz 4.1A	
Physical Parameter	Physical Parameter		
Operation TEMP /	-20~+55°C, 5%~90% RH Non condensing		
Humidity	20 100 0, 070 0070 1111101100	ndonomy	
Storage TEMP /	-40~+75°C, 5%~95% RH Non co	ndensina	
Humidity			
Dimension (L*W*H)	270*181*44.5mm		

Net /Gross Weight	<1.7kg / <2.2kg	
Installation	Desktop, 19 inch 1U cabinet	
Certification & Warranty		
Lightning protection / protection level	Lightning protection: 4KV 8/20us; Protection level: IP30	
Certification	CCC,CE mark, commercial; CE/LVD EN60950;FCC Part 15 Class B; RoHS	
Warranty	3 years, lifelong maintenance.	
Network Management	t Features	
Interface	IEEE802.3X (Full-duplex) Port temperature protection setting Port green Ethernet Energy-saving setting Broadcast storm control based on port speed The speed limit of the message flow in the access port. The minimum particle size is 64Kbps.	
Layer 3 Features	L2+ network management ,IPV4/IPV6 management L3 soft routing forwarding, Static route, Default route @ 128 pcs, APR @ 1024 pcs	
VLAN	4K VLAN based on port, IEEE802.1q VLAN based on the protocol VLAN based on MAC Voice VLAN, QinQ configuration Port configuration of Access, Trunk, Hybrid	
Port Aggregation	LACP, Static aggregation Max 5 aggregation groups and 8 ports per group.	
Spanning Tree	STP (IEEE802.1d),RSTP (IEEE802.1w),MSTP (IEEE802.1s)	
Industrial Ring Network Protocol	G.8032 (ERPS),Recovery time less than 20ms 250 Ring at most, Max 254 devices per ring.	

Multicast	MLD Snooping v1/v2,Multicast VLAN
ividiticast	IGMP Snooping v1/v2, Max 250 multicast groups, Fast log out
Port Mirroring	Bidirectional data mirroring based on port
	Flow-based Rate Limiting
	Flow-based Packet Filtering
QoS	8*Output queues of each port
Q05	802.1p/DSCP priority mapping
	Diff-Serv QoS,Priority Mark/Remark
	Queue Scheduling Algorithm (SP, WRR, SP+WRR)
	Port-based Issuing ACL,ACL based on port and VLAN
ACL	L2 to L4 packet filtering, matching first 80 bytes message. Provide ACL
ACL	based on MAC, Destination MAC address, IP Source, Destination IP, IP
	Protocol Type, TCP/UDP Port, TCP/UDP Port Range, and VLAN, etc.
	IP-MAC-VLAN-Port binding
	ARP inspection,Anti-DoS attack
	AAA & RADIUS,MAC learning limit
Security	Mac black holes,IP source protection
Security	IEEE802.1X & MAC address authentication
	Broadcast storm control,Backup for host datum
	SSH 2.0,SSL,Port isolation,ARP message speed limit
	User hierarchical management and password protection
DHCP	DHCP Client, DHCP Snooping, DHCP Server, DHCP Relay
	One-key recovery
	Cable Diagnose,LLDP
Management	Web Management (HTTPS)
Management	NTP,System work log,Ping Test
	CPU instant utilization status view
	Console/AUX Modem/Telnet/SSH2.0 CLI

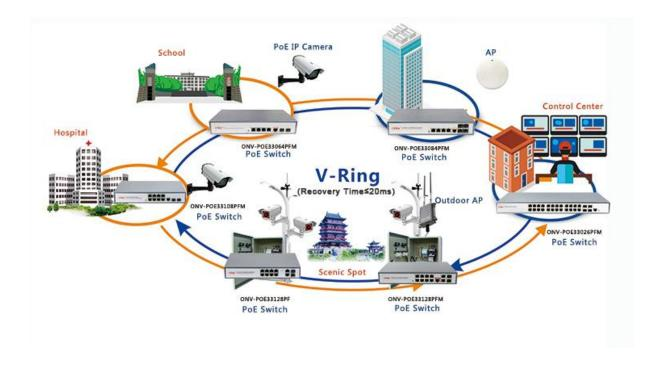
	Download & Management on FTP, TFTP, Xmodem, SFTP,SNMP V1/V2C/V3 ONV NMS - smart network management system platform(LLDP+SNMP)
System	Category 5 Ethernet network cable Web browser: Mozilla Firefox 2.5 or higher, Google browser chrome V42 or higher, Microsoft Internet Explorer10 or later; TCP/IP, network adapter, and network operating system (such as Microsoft Windows, Linux, or Mac OS X) installed on each computer in a network

DIMENSION



- A. PoE Port
- C. SFP ports
- B. CONSOLE Port
- D. 100-240VAC, 50/60Hz

APPLICATION



ORDERING INFORMATION

Model	Description
ONV-POE33108PFM	L2+ managed PoE fiber switch with 8* 10/100/1000M RJ45 ports and
	2*100/1000M SFP fiber slot ports, Port 1-8 can support IEEE802.3af/at
	PoE standard, Built-in 130W power supply. Support 1U/19 inch rack
	installation.
ONV-POE33108PFM-at	L2+ managed PoE fiber switch with 8* 10/100/1000M RJ45 ports and
	2*100/1000M SFP fiber slot ports, Port 1-8 can support IEEE802.3af/at
	PoE standard, Built-in 250W power supply. Support 1U/19 inch rack
	installation.
Note: PoE switch does not match the SFP module.	

PACKING LIST

	CONTENT	QTY	UNIT
	10-port full gigabit managed PoE fiber switch	1	SET
	RJ45-DB9 Line	1	PC
PACKING LIST	AC Power Cable	1	PC
	Mounting Kits(Hanging Ear)	1	SET
	User Guide	1	PC
	Warranty Card	1	PC

OPTICAL MODULE INFORMATION

Product	Model	Description	Unit
		SFP optical module, 1.25G, multi mode dual fiber	
	ONV-2630	850nm, transmission distance: 550m, LC interface,	PC
		support DDM function, support hot plug and pull.	
		SFP optical module, 1.25G, single-mode dual fiber	
1.25G	ONV-2632	1310nm, transmission distance: 20km, LC interface,	PC
Optical		support DDM function, support hot plug and pull.	
Module		SFP optical module, 1.25G, single-mode single fiber	
	ONV-2612-T	TX1310nm/RX1550nm, transmission distance:	PC
		20km, LC interface, support DDM function, support	10
		hot plug and pull.	
	ONV-2613-R	SFP optical module, 1.25G, single-mode single fiber	PC
	ONV-2013-R	TX1550nm/RX1310nm, transmission distance:	гО

		20km, LC interface, support DDM function, support	
		hot plug and pull.	
		SFP optical module, 1.25G, single-mode single fiber	
	ONV-2612-T-S	TX1310nm/RX1550nm, transmission distance:	PC.
	С	20km, SC interface, support DDM function, support	PC
		hot plug and pull.	
		SFP optical module, 1.25G, single-mode single fiber	
	ONV-2613-R-S	TX1550nm/RX1310nm, transmission distance:	PC
	С	20km, SC interface, support DDM function, support	PC
		hot plug and pull.	
Power	ONIV 2622	1.25G SFP optical module transfers to	PC
Module	ONV-2633	10/100/1000M RJ45 port.	PC

RELATED PRODUCT

Model	Description
	L2+ managed PoE fiber switch with 18*10/100/1000M RJ45 ports
ONV-POE33018PFM	and 2*10/1000M SFP slot ports, Port 1-16 can support
	IEEE802.3af/at PoE. Built-in 250W power supply.
	L2+ managed PoE fiber switch with 24*10/100/1000M RJ45 ports
ONV-POE36028PFM	and 4*1/10G SFP slot ports, Port 1-24 can support IEEE802.3af/at
	PoE. Built-in 400W power supply.
	L2+ managed PoE fiber switch with 24*10/100/1000M RJ45 ports
ONV-POE36036PFM	and 8*100/1000M SFP slot ports and 4*1/10G SFP+ slot ports, Port
	1-24 can support IEEE802.3af/at PoE. Built-in 400W power supply.

ONV-POE36048PFM	L2+ managed PoE fiber switch with 48*10/100/1000M RJ45 ports
	and 4*1/10G SFP+ slot ports, Port 1-48 can support IEEE802.3af/at
	PoE. Built-in 600W power supply.
ONV-POE36448PFM	L2+ managed PoE fiber switch with 12*10/100/1000M RJ45 ports
	and 28*100/1000M SFP slot ports and 4*1/10G SFP+ slot ports,
	Port 1-8 can support IEEE802.3af/at PoE. Built-in 400W power
	supply.

CONTACT US



Optical Network Video Technologies (Shenzhen) Co., Ltd.

Tel: 0086-755-33376606

Fax: 0086-755-33376608

Email: onv@onv.com.cn

Website: www.onvcom.com

Zip: 518000

Headquarter Address: Room 1003, Block D, Terra Building, Futian District, Shenzhen, China

Factory Address: The 4-6th Floor, No. 59, HuaNing Road, Xinwei Community, Dalang Street,

Longhua District, Shenzhen, China

