Product Datasheet

52-port Gigabit Managed Ethernet Switch

(ONV-H3052FM)



OVERVIEW

The ONV-H3052FM is a gigabit managed Ethernet switch independently developed by ONV. It has 48*10/100/1000Base-T adaptive RJ45 ports and 2*100/1000Base-X uplink SFP fiber ports. Each port can support wire-speed forwarding.

The ONV-H3052FM has L2+ network management functions. It can support IPV4 management and static routing forwarding, complete security protection mechanisms, complete ACL/ QoS policies, and rich VLAN functions, making it easy to manage and maintain. Supports multiple network redundancy protocols RSTP (<50ms) to improve link backup and network reliability. When a one-way network fails, communication can be quickly restored to ensure uninterrupted communication of important transmissions. According to application needs, port flow control, VLAN division, QoS, and other application service configurations can be performed through network management methods such as Web, CLI, SNMP, and Telnet. It satisfies high-density network application environment and is suitable for medium, large-scale scenes such as hotel, campus, park, shopping mall, scenic spot, hospital, bank to form an economical, efficient and reliable communication network.

FEATURE

■ Gigabit access, uplink SFP fiber port

- Support non-blocking wire-speed forwarding.
- ♦ Support full-duplex based on IEEE802.3x and half-duplex based on Backpressure.
- Support Gigabit RJ45 port and Gigabit SFP port combination, which enables users to flexibly build networking to meet the needs of various scenarios.

Strong business processing capability

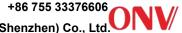
- ♦ Support IEEE 802.1Q VLAN.
- Ring network RSTP spanning tree protocol eliminates layer 2 loops and realizes link backup.
- Support IGMP Snooping V1/V2 to meet the needs of multi-terminal high-definition video surveillance and video conferencing access.
- ♦ Support QoS, three priority modes based on port, 802.1P-based and DSCP-based, and four queue scheduling algorithms: SP, WRR, and WFQ.
- Static aggregation and dynamic aggregation effectively increase link bandwidth, achieve load balancing, and link backup, and improve link reliability.
- Support ACL to filter data packets by configuring matching rules, processing operations, and time permissions to provide flexible security access control strategies.

Security

- Port isolation and storm control.
- 802.1X authentication provides authentication functions for LAN computers and
 controls the authorization status of controlled ports according to the authentication
 results.

Stable and reliable

- ♦ CCC, CE, FCC, RoHS.
- The user-friendly panel can show the device status through the LED indicator of PWR, SYS, and Link.



- ♦ Self-developed power supply, high redundancy design, providing a long-term and stable power output.
- ♦ Low power consumption, galvanized steel metal housing, and excellent heat dissipation to ensure the stable operation of the switch.

■ Easy O&M management

- ♦ CPU monitoring, memory monitoring, and Ping detection.
- System logs and port traffic statistics facilitate network optimization and transformation.
- ♦ LLDP facilitates the network management system to query and determine the communication status of the link.
- ♦ Web network management, CLI (Console, Telnet), SNMP (V1/V2/V3), Telnet, and other diversified management and maintenance methods.

TECHNICAL SPECIFICATION

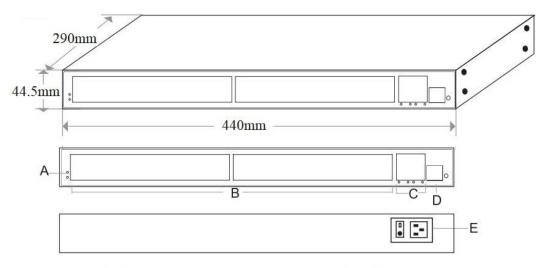
Model	ONV-H3052FM
Interface Characteristics	
	1*RS232 console port(115200,N,8,1)
Fixed Port	48*10/100/1000Base-T RJ45 ports (Data)
	4*100/1000Base-X uplink SFP fiber ports (Data)
Ethernet Port	Port 1-48 can support 10/100/1000Base-T(X) auto-sensing, full/ half
	duplex MDI/ MDI-X self-adaption
Twisted Pair Transmission	10BASE-T: Cat3,4,5 UTP (≤100 meters)
	100BASE-TX: Cat5 or later UTP (≤100 meters)
	1000BASE-T: Cat5e or later UTP (≤100 meters)
Ontical Eiber Port	Gigabit optical fiber interface, default no include optical module (optional
Optical Fiber Port	single-mode/ multi-mode, single fiber/ dual fiber optical module. LC)
Ontical Cable/ Distance	Multi-mode: 850nm /0-550m, Single-mode: 1310nm /0-40km, 1550nm
Optical Cable/ Distance	/0-120km.

Chip Parameter	
Network Management Type	L2+
Network Protocol	IEEE 802.3 10BASE-T, IEEE 802.3i 10Base-T, IEEE 802.3u 100Base-TX, IEEE 802.3ab 1000Base-T, IEEE 802.3z 1000Base-X, IEEE 802.3x
Forwarding Mode	Store and Forward (Full Wire Speed)
Switching Capacity	104Gbps (non-blocking)
Forwarding Rate @64byte	77.38Mpps
CPU	750MHz
DRAM	1G
FLASH	256M
MAC	16K
Buffer Memory	12M
LED Indicator	Power: PWR (Yellow), System: SYS (Yellow), Network: Link/Act (Yellow), Fiber port: L/A(Green)
Reset Switch	Yes, One-button factory reset
Power Supply	
Total PWR / Input Voltage	60W/ (AC100-240V)
Power Consumption	Standby<35W, Full load<55W
Power Supply	Built-in power supply, AC 100~240V 50-60Hz, 1.0A
Physical Parameter	
Operation TEMP/ Humidity	-20~+55°C, 5%~90% RH Non condensing
Storage TEMP/ Humidity	-40~+75°C, 5%~95% RH Non condensing
Dimension (L*W*H)	440*290*44.5mm
Net /Gross Weight	3.6kg/ 4.5kg
Installation	Desktop, 1U/19" cabinet

Certification & Warranty	
Lightning Protection	Lightning protection: 4KV 8/20us, Protection level: IP30
Certification	CCC, CE mark, commercial, CE/LVD EN62368-1, FCC Part 15 Class B,
	RoHS
Warranty	3 years, lifelong maintenance.
Network Management Fe	eature
	IEEE802.3x flow control (Full duplex)
	Broadcast storm suppression based on port rate
Interface	Port real-time traffic management (Flow Interval)
	Limit the rate of packet traffic on incoming and outgoing ports, mini
	granularity is 16Kbps and max is 1Gbps
L3 Feature IPV4 static route/ default route	
VLAN	Port-based VLAN (4K), VLAN based on the protocol
VLAIN	IEEE802.1q, Port configuration of Access, Trunk, Hybrid
Port Aggregation	LACP dynamic aggregation, Static aggregation
1 ort Aggregation	Max 26 aggregation groups and 8 ports per group
Spanning Tree	RSTP (IEEE 802.1w)
ERPS	ERPSv2
Multicast	Multicast VLAN, User quick exit mechanism, IGMP Snooping v1/v2
Port Mirroring	Bidirectional data mirroring based on port
	802.1p/ DSCP priority mapping, Diff-Serv QoS
QoS	Queue scheduling algorithm (SP, WRR, WFQ)
Q03	Flow-based rate limiting, Flow-based packet filtering
	Flow-based based redirection, 8*Output queues of each port
	Port-based and VLAN-delivered ACL
	The L2-L4 packet filtering function can match the first 80 bytes of the
ACL	packet and provide information based on source MAC address,
	destination MAC address, source IP address, destination IP address, IP
	protocol type, TCP/UDP port, TCP/UDP port range to define the ACL.

Security	Port isolation, Port broadcast message suppression Port-based and Mac-based IEEE802.1X certification
	User hierarchical management and password protection AAA&RADIUS certification, IP source address protection
DHCP	DHCP Client, DHCP Snooping
Management	Web network management (https), Ping detection ONV-NMS platform cluster management (LLDP+SNMP) One click recovery, View CPU real-time utilization status Link Layer Discovery Protocol (LLDP), System work log Console/ Telnet and CLI configuration, SNMP V1/V2/V3 NTP clock, HTTP file upload and download management
System	Web browser: Mozilla Firefox 2.5 or higher, Google Chrome V42 or higher, Cat5 and above Ethernet cable TCP/IP, network adapter, and network operating system (such as Microsoft Windows, Linux, Mac OS X) installed on each computer in the network Cat5 and above Ethernet cable

DIMENSION

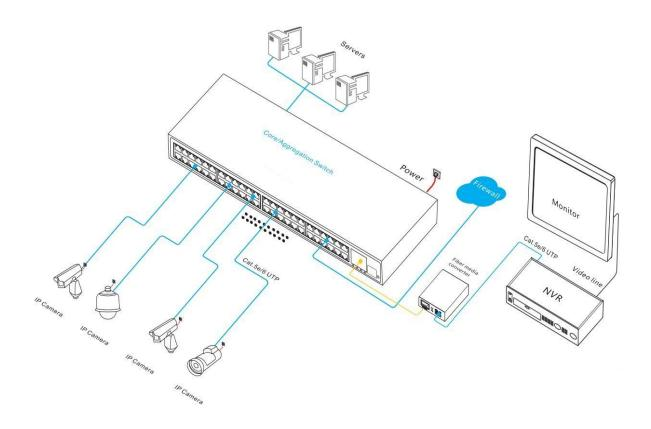


A. Working indicator

- B. 48*10/100/1000M RJ45 ports
- C. 4*100/1000M uplink SFP fiber ports
- D. Console port
- E. Power input port AC100-240V, 50/60Hz



APPLICATION



ORDERING INFORMATION

Model	Description	Built-in Power Supply		
ONV-H3052FM	L2+ managed Ethernet switch with 48*10/100/1000M RJ45 ports and 4*100/1000M uplink SFP fiber ports. It built-in power supply and 1U/19" cabinet installation.	60W		
Note: The optical module is not included and needs to be purchased.				

PACKING LIST

	Content	Qty	Unit
Packing List	52-port gigabit managed Ethernet switch	1	SET
	AC Power Cable	1	PC
	RJ45-DB9 Adapter Cable	1	PC
	Mounting Kit (Hanging Ear)	1	SET
	User Guide	1	PC
	Warranty Card and Certificate of Conformity	1	PC

OPTICAL MODULE

Product	Model	Description	Unit
	2630	SFP optical module, 1.25G multi-mode dual fiber 850nm, transmission distance: 550m, LC interface. supports DDM function and hot plugging.	PC
	2632	SFP optical module, 1.25G single-mode dual fiber 1310nm, transmission distance: 20km, LC interface. supports DDM function and hot plugging.	PC
1.25G Optica Module	2612-T	SFP optical module, 1.25G single-mode single fiber TX1310nm/ RX1550nm, transmission distance: 20km, LC interface. supports DDM function and hot plugging.	PC
	2613-R	SFP optical module, 1.25G single-mode single fiber TX1550nm/ RX1310nm, transmission distance: 20km, LC interface. supports DDM function and hot plugging.	PC
	2612-T-SC	SFP optical module, 1.25G single-mode single fiber TX1310nm/ RX1550nm, transmission distance: 20km, SC interface. supports DDM function and hot plugging.	PC
	2613-R-SC	SFP optical module, 1.25G single-mode single fiber	PC

		TX1550nm/ RX1310nm, transmission distance: 20km, SC	
		interface. supports DDM function and hot plugging.	
Power	2633	1.25G SFP optical module transfers to 10/100/1000M RJ45	DC
Module		port.	PC

CONTACT US

ONV Optical Network Video Technologies (Shenzhen) Co., Ltd.

Tel: 0086-755-33376606

Fax: 0086-755-33376608

Email:onv@onv.com.cn

Skype: onv@onv.com.cn

WeChat ID: ONV-PoE-IoT

Website: www.onvcom.com

Headquarter Address: Room 1003, Block D, Terra Building, Futian District, Shenzhen

Factory Address: Building B3, Galaxy Artificial Intelligence Industrial Park, No. 333,

Zhongkai 6th Road, Chenjiang Street, Zhongkai High-tech Zone, Huizhou

