Product Datasheet

20-port Gigabit Managed Ethernet Switch

(ONV33020FM)



OVERVIEW

The ONV33020FM is a gigabit managed Ethernet fiber switch independently developed by ONV. It has 16*10/100/1000Base-T adaptive RJ45 ports and 4*100/1000Base-X uplink SFP fiber ports. Each port can support wire-speed forwarding.

The ONV33020FM has L2+ network management functions. It can support IPV4 management and static routing forwarding, complete security protection mechanisms, complete ACL/ QoS policies, and rich VLAN functions, making it easy to manage and maintain. Supports multiple network redundancy protocols RSTP (<50ms) to improve link backup and network reliability. When a one-way network fails, communication can be quickly restored to ensure uninterrupted communication of important transmissions. According to application needs, port flow control, VLAN division, QoS, and other application service configurations can be performed through network management methods such as Web, CLI, SNMP, and Telnet. It satisfies a high-density network application environment and is suitable for medium, large-scale scenes such as hotels, campuses, parks, shopping malls, scenic spots, hospitals, and banks to form an economical, efficient, and reliable communication network.

FEATURE

■ Gigabit access, uplink SFP fiber port

- Support non-blocking wire-speed forwarding.
- ♦ Support full-duplex based on IEEE802.3x and half-duplex based on Backpressure.
- Support Gigabit RJ45 port and Gigabit SFP port combination, which enables users to flexibly build networking to meet the needs of various scenarios.

Strong business processing capability

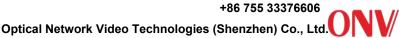
- ♦ Support IEEE 802.1Q VLAN.
- Ring network RSTP spanning tree protocol eliminates layer 2 loops and realizes link backup.
- Support IGMP Snooping V1/V2 to meet the needs of multi-terminal high-definition video surveillance and video conferencing access.
- Support QoS, three priority modes based on port, 802.1P-based and DSCP-based, and four queue scheduling algorithms: SP, WRR, and WFQ.
- Static aggregation and dynamic aggregation effectively increase link bandwidth, achieve load balancing, and link backup, and improve link reliability.
- Support ACL to filter data packets by configuring matching rules, processing operations, and time permissions to provide flexible security access control strategies.

Security

- Port isolation and storm control.
- ♦ 802.1X authentication provides authentication functions for LAN computers and controls the authorization status of controlled ports according to the authentication results.

Stable and reliable

- ♦ CCC, CE, FCC, RoHS.
- ♦ The user-friendly panel can show the device status through the LED indicator of PWR and Link.
- Self-developed power supply, high redundancy design, providing a long-term and stable power output.



♦ Low power consumption, galvanized steel metal housing, and excellent heat dissipation to ensure the stable operation of the switch.

■ Easy O&M management

- ♦ CPU monitoring, memory monitoring, and Ping detection.
- ♦ System logs and port traffic statistics facilitate network optimization and transformation.
- LLDP facilitates the network management system to query and determine the communication status of the link.
- Web network management, CLI (Console, Telnet), SNMP (V1/V2/V3), Telnet, and other diversified management and maintenance methods.

TECHNICAL SPECIFICATION

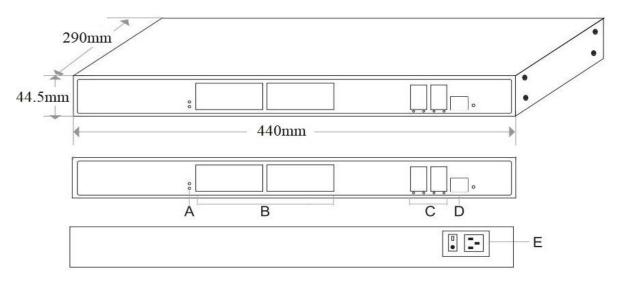
Model	ONV33020FM		
Interface Characteristics			
	1*RS232 console port (115200,N,8,1)		
Fixed Port	16*10/100/1000Base-T RJ45 ports (Data)		
	4*100/1000Base-X uplink SFP fiber ports (Data)		
Ethernet Port	Port 1-16 can support 10/100/1000Base-T(X) auto-sensing, full/ half duplex		
Ellielliel Folt	MDI/ MDI-X self-adaption		
Twisted Pair	10BASE-T: Cat3,4,5 UTP (≤100 meters)		
Transmission	100BASE-TX: Cat5 or later UTP (≤100 meters)		
Hansinission	1000BASE-T: Cat5e or later UTP (≤100 meters)		
Ontical Fibor Port	Gigabit optical fiber interface, default no include optical module (optional		
Optical Fiber Port	single-mode/ multi-mode, single fiber/ dual fiber optical module. LC)		
Optical Cable/	Multi-mode: 850nm /0-550m, Single-mode: 1310nm /0-40km, 1550nm		
Distance	/0-120km.		
Chip Parameter			
Network	1.2+		
Management Type	LZT		

Network Protocol	IEEE 802.3 10BASE-T, IEEE 802.3i 10Base-T, IEEE 802.3u 100Base-TX,		
	IEEE 802.3ab 1000Base-T, IEEE 802.3z 1000Base-X, IEEE 802.3x		
Forwarding Mode	Store and Forward (Full Wire Speed)		
Switching Capacity	56Gbps (non-blocking)		
Forwarding Rate	20.76Mnna		
@64byte	29.76Mpps		
CPU(Hz)	500M		
DRAM	1G		
Flash	256M		
MAC	8K		
Buffer Memory	4.1M		
LED Indicator	Power: PWR (Yellow), System: SYS(Yellow), Network: Link/Act(Yellow), Fiber		
LED Indicator	port: L/A(Green)		
Reset Switch	Yes, One-button factory reset		
Power Supply			
Total PWR / Input	60W/ (AC100-240V)		
Voltage	00W/ (AC100-240V)		
Power Consumption	Standby<16W, Full load<30W		
Power Supply	Built-in power supply, AC100~240V 50-60Hz, 1.0A		
Physical Parameter			
Operation TEMP/	-20~+55°C, 5%~90% RH Non condensing		
Humidity	-20°+33 C, 376°-9076 INT Nort Condensing		
Storage TEMP/	-40~+75°C, 5%~95% RH Non condensing		
Humidity	-40 175 C, 570 9570 KH I Nort Condensing		
Dimension (L*W*H)	440*290*44.5mm		
Net /Gross Weight	3.1kg/ 4.1kg		
Installation	Desktop, 1U/19" cabinet, Wall mount		
Certification & Warra	nty		
Lightning Protection	Lightning protection: 4KV 8/20us, Protection level: IP30		

	www.onvedin.com	
Certification	CCC, CE mark, commercial, CE/LVD EN62368-1, FCC Part 15 Class B,	
	RoHS	
Warranty	3 years, lifelong maintenance.	
Network Management Feature		
	IEEE802.3x flow control (Full duplex)	
	Broadcast storm suppression based on port rate	
Interface	Port real-time traffic management (Flow Interval)	
	Limit the rate of packet traffic on incoming and outgoing ports, mini granularity	
	is 16Kbps and max is 1Gbps	
L3 Feature	IPV4 static route/ default route	
VLAN	Port-based VLAN (4K), VLAN based on the protocol	
VLAIN	IEEE802.1q, Port configuration of Access, Trunk, Hybrid	
Port Aggregation	LACP dynamic aggregation, Static aggregation	
Port Aggregation	Max 10 aggregation groups and 8 ports per group	
Spanning Tree	RSTP (IEEE 802.1w)	
ERPS	ERPSv2	
Multicast	Multicast VLAN, User quick exit mechanism, IGMP Snooping v1/v2	
Port Mirroring	Bidirectional data mirroring based on port	
	802.1p/ DSCP priority mapping, Diff-Serv QoS	
QoS	Queue scheduling algorithm (SP, WRR, WFQ)	
QUS	Flow-based rate limiting, Flow-based packet filtering	
	Flow-based based redirection, 8*Output queues of each port	
	Port-based and VLAN-delivered ACL	
	The L2-L4 packet filtering function can match the first 80 bytes of the packet	
ACL	and provide information based on source MAC address, destination MAC	
	address, source IP address, destination IP address, IP protocol type,	
	TCP/UDP port, TCP/UDP port range to define the ACL.	
Socurity	Port isolation, Port broadcast message suppression	
Security	Port-based and Mac-based IEEE802.1X certification	

Use PoE,Choo	www.onvcom.com
	User hierarchical management and password protection
	AAA&RADIUS certification, IP source address protection
DHCP	DHCP Client, DHCP Snooping
	Web network management (https), Ping detection
	ONV-NMS platform cluster management (LLDP+SNMP)
Managament	One click recovery, View CPU real-time utilization status
Management	Link Layer Discovery Protocol (LLDP), System work log
	Console/ Telnet and CLI configuration, SNMP V1/V2/V3
	NTP clock, HTTP file upload and download management
System	Web browser: Mozilla Firefox 2.5 or higher, Google Chrome V42 or higher,
	Cat5 and above Ethernet cable
	TCP/IP, network adapter, and network operating system (such as Microsoft
	Windows, Linux, Mac OS X) installed on each computer in the network Cat5

DIMENSION

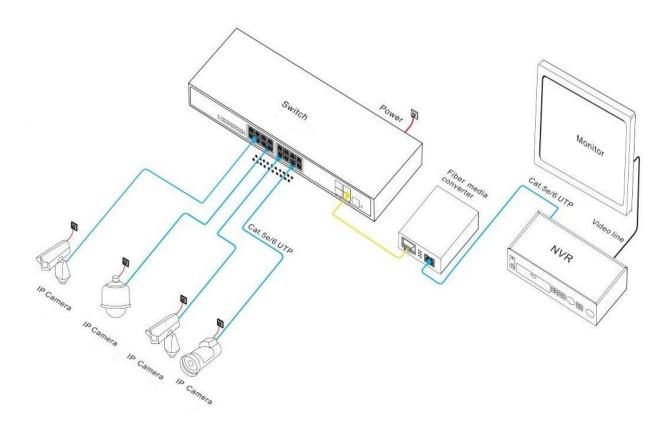


A. Working indicator

- B. 16*10/100/1000M RJ45 ports
- C. 4*100/1000M uplink SFP fiber ports
- D. Console port
- E. Power input port AC100-240V, 50/60Hz

and above Ethernet cable

APPLICATION



ORDERING INFORMATION

Model	Description	Built-in Power Supply	
ONV33020FM	L2+ managed Ethernet fiber switch with 16*10/100/1000M RJ45 ports and 4*100/1000M uplink SFP fiber ports. It built-in power supply and 1U/19" cabinet installation.	60W	
Note: The entired module is not included and needs to be purchased			

Note: The optical module is not included and needs to be purchased.

PACKING LIST

	Content	Qty	Unit
Packing List	20-port gigabit managed Ethernet switch	1	SET
	AC Power Cable	1	PC
	RJ45-DB9 Adapter Cable	1	PC
	Mounting Kit (Hanging Ear)	1	SET
	User Guide	1	PC
	Warranty Card and Certificate of Conformity	1	PC

OPTICAL MODULE

Product	Model	Description	Unit
		SFP optical module, 1.25G multi-mode dual fiber 850nm,	
	2630	transmission distance: 550m, LC interface. support DDM	PC
		function and hot plugging.	
		SFP optical module, 1.25G single-mode dual fiber 1310nm,	
	2632	transmission distance: 20km, LC interface. support DDM	PC
		function and hot plugging.	
		SFP optical module, 1.25G single-mode single fiber	
1.25G	2612-T	TX1310nm/ RX1550nm, transmission distance: 20km, LC	PC
Optical		interface. support DDM function and hot plugging.	
Module	2613-R	SFP optical module, 1.25G single-mode single fiber	
		TX1550nm/ RX1310nm, transmission distance: 20km, LC	PC
		interface. support DDM function and hot plugging.	
	2612-T-SC	SFP optical module, 1.25G single-mode single fiber	
		TX1310nm/ RX1550nm, transmission distance: 20km, SC	PC
		interface. support DDM function and hot plugging.	
	2613-R-SC	SFP optical module, 1.25G single-mode single fiber	PC
		TX1550nm/ RX1310nm, transmission distance: 20km, SC	PC

		interface. support DDM function and hot plugging.		
Power	2633	1.25G SFP optical module transfers to 10/100/1000M RJ45	PC	
Module		port.	PC	

CONTACT US

ONV Optical Network Video Technologies (Shenzhen) Co., Ltd.

Tel: 0086-755-33376606

Fax: 0086-755-33376608

Email:onv@onv.com.cn

Skype: onv@onv.com.cn

WeChat ID: ONV-PoE-IoT

Website: www.onvcom.com

Headquarter Address: Room 1003, Block D, Terra Building, Futian District, Shenzhen

Factory Address: Building B3, Galaxy Artificial Intelligence Industrial Park, No. 333, Zhongkai 6th

Road, Chenjiang Street, Zhongkai High-tech Zone, Huizhou



www.onvcom.com