Product Datasheet

52-port 10G Uplink Managed Industrial Ethernet Switch (ONV-IPS36048FM)



OVERVIEW

The ONV-IPS36048FM is a 10G uplink managed industrial Ethernet fiber switch independently developed by ONV. It has 48*10/100/1000Base-T adaptive RJ45 ports and 4*1/10G uplink SFP+ fiber ports. Each port can support wire-speed forwarding.

The ONV-IPS36048FM has L2+ network management function, supports IPV4/ IPV6 management, static route forwarding, complete security protection mechanism, complete ACL/QoS policy, and rich VLAN functions for easy management and maintenance. Supports multiple network redundancy protocols STP/RSTP/MSTP (<50ms) and (ITU-T G.8032) ERPS (<20ms) to improve link backup and network reliability, and can quickly restore communications when a one-way network fails. Ensure uninterrupted communication for important applications. According to the application needs, various application services configurations such as port management, routing address



management, port flow control, VLAN division, IGMP, security policy, and other network management methods are carried out through Web, CLI, SNMP, Telnet, and other network management methods. It meets the needs of various industrial Ethernet application environments and is suitable for establishing economical, efficient, stable, and reliable communication networks in industrial scenarios such as intelligent transportation, rail transportation, power industry, mining, petroleum, shipping, metallurgy, and green energy construction.

FEATURE

■ Gigabit access, uplink 1/10G SFP+ fiber port

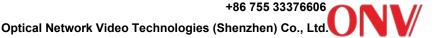
- Support non-blocking wire-speed forwarding.
- ♦ Support full-duplex based on IEEE 802.3x and half-duplex based on Backpressure.
- Support Gigabit RJ45 port and 1/10G uplink SFP+ fiber port to meet the networking requirements of various scenarios.

Security

- ♦ Support port isolation and port broadcast storm suppression.
- Support IP+MAC+port+VLAN quadruple flexible combination binding function.
- Support 802.1X authentication to provide authentication functions for LAN computers, and control the authorization status of controlled ports according to the authentication results.

Strong business processing capability

- Support ERPS ring network and STP/RSTP/MSTP to eliminate layer 2 loops and realize link backup.
- Support IEEE802.1Q VLAN, Users can flexibly divide VLAN, Voice VLAN, and QinQ configuration according to their needs.
- Support static and dynamic aggregation to effectively increase link bandwidth, realize load balancing, link backup, and improve link reliability.
- ♦ Support QoS, port-based, 802.1P-based, and DSCP-based three priority modes and



four queue scheduling algorithms: Equ, SP, WRR, and SP+WRR.

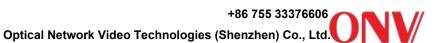
- Support ACL to filter data packets by configuring matching rule processing operations and time permissions, and provide flexible security access control policies.
- ♦ Support IGMP V1/V2/V3 multicast protocol, IGMP Snooping meets multi-terminal high-definition video surveillance and video conference access requirements.

Stable and reliable

- ♦ CCC, CE, FCC, RoHS.
- The user-friendly panel can show the device status through the LED indicator of PWR and Link.
- Self-developed power supply, redundant dual power supply provides long-term stable power output.
- ♦ Low power consumption, no fan, galvanized steel housing, an aluminum alloy heat sink combination, and excellent heat dissipation ensure the switch's stable operation.

■ Easy O&M management

- Support CPU monitoring, memory monitoring, Ping detection, and cable length detection.
- ♦ Support RMON, system log, and port traffic statistics to facilitate network optimization and transformation.
- Support HTTPS, SSLV3, SSHV1/V2, and other encryption methods, making management more secure.
- Supports LLDP, making it easier for the network management system to query and determine the communication status of the link.
- ♦ Support Web network management, CLI command line (Console, Telnet), SNMP (V1/V2/V3), and other diversified management and maintenance.

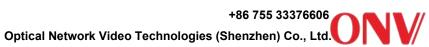


TECHNICAL SPECIFICATION

Model	ONV-IPS36048FM	
Interface Characteristics		
	1*Console port (115200,N,8,1)	
	2*AC100-240V power input ports	
Fixed Port	Power off alarm switch port (FAULT)	
rixed Fort	4*1/10G uplink SFP+ fiber ports (Data)	
	48*10/100/1000Base-T RJ45 ports (Data)	
	2*DC12-48V power input ports (support anti-reverse protection)	
Ethernet Port	Port 1-48 can support 10/100/1000Base-T(X) auto-sensing, full/ half duplex	
Luiemet Fort	MDI/ MDI-X self-adaption	
Twisted Pair	10BASE-T: Cat3,4,5 UTP(≤100 meters)	
Transmission	100BASE-TX: Cat5 or later UTP(≤100 meters)	
Hallottiloolott	1000BASE-T: Cat5e or later UTP(≤100 meters)	
Optical Fiber Port	1/10G SFP+ optical fiber port, default no include optical module (optional	
Optical Fiber Fort	single-mode/ multi-mode, single fiber/ dual fiber optical module. LC)	
Optical Fiber Port	Turbo overclocking 2.5G optical module expansion and ring network	
Expansion	Turbo overclocking 2.50 optical module expansion and mig network	
Optical Cable/	Multi-mode: 850nm/ 0-550m, 850nm/ 0-300m(10G), Single-mode: 1310nm/	
Distance	0-40km, 1550nm/ 0-120km	
Chip Parameter		
Network	L2+	
Management Type	L2 '	
	IEEE 802.3 10BASE-T, IEEE 802.3i 10Base-T, IEEE 802.3u 100Base-TX,	
Network Protocol	IEEE 802.3ab 1000Base-T, IEEE 802.3z 1000Base-X, IEEE 802.3ae	
	10GBase-LR/SR, IEEE 802.3x	
Forwarding Mode	Store and Forward (Full Wire Speed)	
Switching Capacity	176Gbps (non-blocking)	

Forwarding Rate @64byte	131Mpps		
CPU(Hz)	500M		
DRAM	4G		
FLASH	256M		
MAC	32K		
Buffer Memory	32M		
Jumbo Frame	9.6K		
LED Indicator	Power: PWR (Yellow), System: SYS (Yellow), Network: Link/ Act (Yellow),		
	Fiber port: L/A (Green)		
Reset Switch	Yes		
Power Supply	Power Supply		
Total PWR / Input	60W/ (AC100-240V)		
Voltage			
Power Consumption	Standby<30W, Full load<50W		
Power Input Interface	Built-in power supply, AC 100~240V 50-60Hz, 0.65A		
	Alarm switch port, 2*AC power input ports, 2*DC12-48V input ports		
Dougar Innut Dort	Dual input power port design: AC power supply priority to support		
Power Input Port	anti-reverse connection protection, and automatically switches to DC		
	connection when power fails.		
Physical Parameter			
Operation Temp/ Humidity	-40~+80°C, 5%~90% RH Non condensing		
Storage Temp/ Humidity	-40~+85°C, 5%~95% RH Non condensing		
Dimension (L*W*H)	440*298*44mm		
Net /Gross Weight	4.3kg /5.1kg		
Installation	Desktop, 1U/19" cabinet		

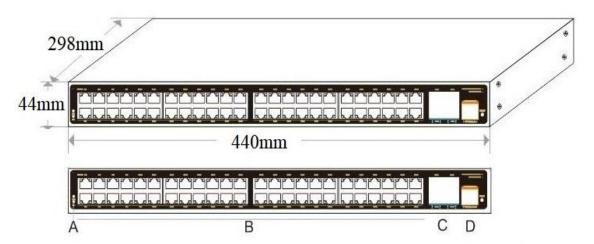
Certification & Warranty			
	Protection level: IP40		
	Lightning protection: 6KV 8/20us		
	IEC61000-4-3(RS):10V/m (80~1000MHz)		
	FCC Part 15/CISPR22(EN55022): Class B		
	IEC61000-6-2(Common Industrial Standard)		
	IEC61000-4-9(Pulsed magnet field): 1000A/m		
Lightwing Drotoction	IEC61000-4-10(Damped oscillation): 30A/m, 1MHz		
Lightning Protection	IEC61000-4-12/18(Shockwave): CM 2.5kV, DM 1kV		
	IEC61000-4-4(EFT): Power cable:±4kV, Data cable: ±2kV		
	IEC61000-4-16(Common-mode transmission): 30V, 300V, 1s		
	IEC61000-4-2(ESD): ±8kV contact discharge, ±15kV air discharge		
	IEC61000-4-6(Radio frequency transmission): 10V(150kHz~80MHz)		
	IEC61000-4-8(Power frequency magnetic field):100A/m,1000A/m,1 to 3s		
	IEC61000-4-5(Surge): Power cable: CM±4kV/DM±2kV, Data cable: ±4kV		
Mechanical	IEC60068-2-6 (Anti Vibration), IEC60068-2-32 (Free Fall), IEC60068-2-27		
Properties	(Anti Shock)		
Contification	CCC, CE mark, commercial, CE/LVD EN62368-1, FCC Part 15 Class B,		
Certification	RoHS		
Warranty	5 years, lifelong maintenance.		
Network Managemen	nt Feature		
	Port temperature protection setting		
	No connection port automatic sleep		
Interface	IEEE 802.3x flow control (Full duplex)		
	Port green Ethernet Energy-saving setting		
Interiace	Broadcast storm control based on port speed		
	SFP+ optical port DDMI real-time digital diagnosis		
	Limit the rate of packet traffic on incoming and outgoing ports, mini		
	granularity is 64Kbps		



L3 Feature	ARP protocol, max 1024 entries
	Static routing/default routing, max 128 entries
	L2+ network management function, IPV4/IPV6 dual-stack management
	L3 routing and forwarding, support communication between different
	network segments and different VLAN
	VLAN based on MAC, VLAN based on the protocol
VLAN	Port configuration of Access, Trunk, Hybrid, GVRP VLAN protocol
	(4K) VLAN based on port, IEEE802.1q, Voice VLAN, QinQ configuration
Deat American time	Static aggregation, LACP dynamic aggregation
Port Aggregation	Max 26 aggregation groups, per group support up to 8 ports
Spanning Tree	STP (IEEE802.1d), RSTP (IEEE802.1w), MSTP (IEEE802.1s)
Industrial Ring	G.8032 (ERPS), Recovery time less than 20ms, 250 Ring at most, Max 250
Network Protocol	devices per ring.
Multiport	MLD Snooping, Multicast VLAN, Fast log out, IGMP Snooping v1/v2/v3,
Multicast	Max 1024 multicast groups
Port Mirroring	Bidirectional data mirroring based on port
	Flow-based rate limiting, Flow-based redirection
0.00	Queue scheduling algorithm (SP, WRR, SP+WRR)
QoS	Flow-based packet filtering, 8*Output queues of each port
	802.1p/DSCP priority mapping, Diff-Serv QoS, Priority mark/ remark
	ACL distribution based on port and VLAN
	L2-L4 packet filtering function, matching the first 80 bytes message, and
ACL	provides ACL definitions based on source MAC address, destination MAC
	address, source IP address, destination IP address, IP protocol type,
	TCP/UDP port, TCP/UDP port range, VLAN, etc.
	IP source address protection
Security	ARP intrusion detection function
Journal	ARP message rate limiting function
	Port broadcast message suppression

	AAA&RADIUS&TACACS+ certification
	SSL ensures data transmission security
	Anti-DoS attack, MAC address black hole
	Limit the number of MAC addresses learned
	Port isolation, Host data backup mechanism
	Quadruple binding function of IP+MAC+VLAN+port
	User hierarchical management and password protection
	SSH 2.0 provides a secure encrypted channel for user login
	IEEE802.1X authentication/ centralized MAC address authentication
DHCP	DHCP Server, DHCP Client, DHCP Relay, DHCP Snooping
	System work log, Dual system backup
	NTP clock, CPU real-time utilization status check
	One-click restore, Link layer discovery protocol LLDP
Managament	FTP, TFTP, Xmodem, SFTP file upload and download management
Management	SNMP V1/V2/V3, Ping detection, Web network management (https)
	Console/AUX Modem/Telnet/SSH2.0 CLI command line configuration
	Cable length status detection, Mobile APP operation and maintenance
	ONV-NMS Network management platform cluster management (PC+cloud)
	Web browser: Mozilla Firefox 2.5 or higher, Google Chrome V42 or higher,
	Cat5 and above Ethernet cable
System	TCP/IP, network adapter, and network operating system (such as Microsoft
	Windows, Linux, Mac OS X) installed on each computer in the network Cat5
	and above Ethernet cable

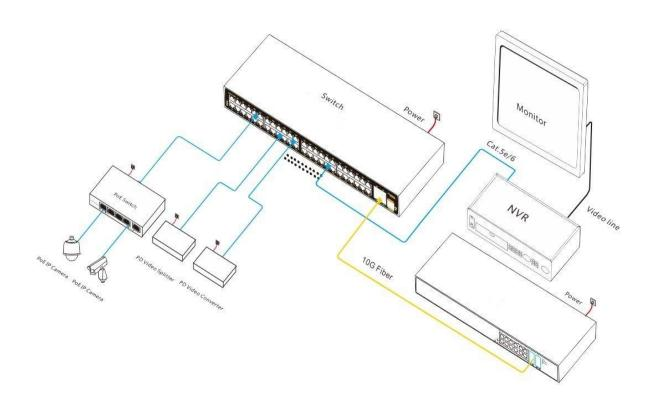
DIMENSION



A. Working indicator

- B. 48*10/100/1000M RJ45 ports
- C. 4*1/10G uplink SFP+ fiber ports D. Console port

APPLICATION



ORDERING INFORMATION

Model	Description	Built-in Power Supply
	L2+ managed industrial Ethernet switch 4*1/10G uplink SFP+ fiber ports and 48*10/100/1000M RJ45	
ONV-IPS36048FM	ports. It has a built-in redundant dual power supply, supports 2AC+DC power terminal input, and 1U/19"	2*60W
	cabinet installation.	
Note: The optical module is not included and needs to be purchased.		

PACKING LIST

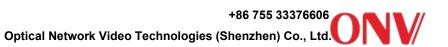
	Content	Qty	Unit
	52-port 10G uplink managed industrial Ethernet switch	1	SET
	AC Power Cable	1	PC
Packing List	RJ45-DB9 Adapter Cable	1	PC
	Mounting Kit	1	SET
	User Guide	1	PC
	Warranty Card and Certificate of Conformity	1	PC

OPTICAL MODULE

Product	Model	Description	Unit
1.25G Optical	2630-G	Industrial SFP optical module, 1.25G multi-mode dual fiber 850nm, transmission distance: 550m, LC interface. supports DDM function and hot plugging.	PC
Module	2632-G	Industrial SFP optical module, 1.25G single-mode dual fiber 1310nm, transmission distance: 20km, LC interface. supports DDM function and hot plugging.	PC

www.	onvcom	.com

	2612-T-G	Industrial SFP optical module, 1.25G single-mode single fiber TX1310nm/ RX1550nm, transmission distance: 20km, LC interface. supports DDM function and hot plugging.	PC
	2613-R-G	Industrial SFP optical module, 1.25G single-mode single fiber TX1550nm/ RX1310nm, transmission distance: 20km, LC interface. supports DDM function and hot plugging.	PC
	2612-T-SC-G	Industrial SFP optical module, 1.25G single-mode single fiber TX1310nm/ RX1550nm, transmission distance: 20km, SC interface. supports DDM function and hot plugging.	PC
	2613-R-SC-G	Industrial SFP optical module, 1.25G single-mode single fiber TX1550nm/ RX1310nm, transmission distance: 20km, SC interface. supports DDM function and hot plugging.	PC
	6630-G	Industrial SFP+ optical module, 10G multi-mode dual fiber 850nm, transmission distance: 300m, LC interface. supports DDM function and hot plugging.	PC
10G Optical	7832-G	Industrial SFP+ optical module, 10G single-mode dual fiber 1310nm, transmission distance: 20km, LC interface. supports DDM function and hot plugging.	PC
Module	7832-33-G	Industrial SFP+ optical module, 10G single-mode single fiber TX1330nm/ RX1270nm, transmission distance: 20km, LC interface. supports DDM function and hot plugging.	PC
	7832-27-G	Industrial SFP+ optical module, 10G single-mode single fiber TX1270nm/ RX13300nm, transmission distance: 20km, LC interface. supports DDM function and hot plugging.	PC



RELATED PRODUCT

Model	Description	
ONV-IPS33018FM	L2+ managed industrial Ethernet fiber switch with 16*10/100/1000M	
	RJ45 ports and 2*100/1000M uplink SFP fiber ports. It has a built-in	
014V-11 0330 101 1VI	redundant dual power supply, supports 2AC+DC power terminal input,	
	and 1U/19" cabinet installation.	
	L2+ managed industrial Ethernet fiber switch with 24*10/100/1000M	
ONV-IPS36028FM	RJ45 ports and 4*1/10G uplink SFP+ fiber ports. It has a built-in	
014V-11 0300201 W	redundant dual power supply, supports 2AC+DC power terminal input,	
	and 1U/19" cabinet installation.	
	L2+ managed industrial Ethernet fiber switch with 24*10/100/1000M	
ONV-IPS36036FM	RJ45 ports and 8*100/1000M SFP fiber ports and 4*1/10G uplink SFP+	
CITY II COCCCCI IVI	fiber ports. It has a built-in redundant dual power supply, supports	
	2AC+DC power terminal input, and 1U/19" cabinet installation.	
	L2+ managed industrial Ethernet fiber switch with 8*10/100/1000M RJ45	
ONV-IPS36368FM	ports and 24*100/1000M SFP fiber ports and 4*1/10G uplink SFP+ fiber	
CITY II COCCCCI IVI	ports. It has a built-in redundant dual power supply, supports 2AC+DC	
	power terminal input, and 1U/19" cabinet installation.	
	L2+ managed industrial Ethernet switch 12*10/100/1000M RJ45 ports	
ONV-IPS36448FM	and 28*100/1000M SFP fiber ports and 4*1/10G uplink SFP+ fiber ports.	
311V 11 3004401 WI	It has a built-in redundant dual power supply, supports 2AC+DC power	
	terminal input, and 1U/19" cabinet installation.	

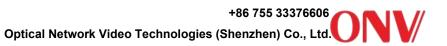
CONTACT US

ONV Optical Network Video Technologies (Shenzhen) Co., Ltd.

Tel: 0086-755-33376606

Fax: 0086-755-33376608

WeChat: ONV-PoE-IoT



Email: onv@onv.com.cn

Skype: onv@onv.com.cn

Website: www.onvcom.com

Headquarter Address: Room 1003, Block D, Terra Building, Futian District, Shenzhen

Factory Address: Building B3, Galaxy Artificial Intelligence Industrial Park, No. 333,

Zhongkai 6th Road, Chenjiang Street, Zhongkai High-tech Zone, Huizhou