#### **Product Datasheet**

# 28-port 10G Uplink Managed Industrial Ethernet Switch (ONV-IPS38028FM)



### **OVERVIEW**

The ONV-IPS38028FM is a 10G uplink managed industrial Ethernet fiber switch independently developed by ONV. It has 24\*10/100/1000Base-T adaptive RJ45 ports and 4\*1/10G uplink SFP+ fiber ports. Each port can support wire-speed forwarding.

The ONV-IPS38028FM has L3 network management functions, supports IPV4/IPV6 management, dynamic routing and full line-speed forwarding, complete security protection mechanism, perfect ACL/QoS strategy, and rich VLAN functions for easy management and maintenance. Supports various industrial-grade redundant ring network protocols, each port can form a ring to support chain, star, double star, ring, tangent ring, intersecting ring, coupled ring, and the ring network self-heals within 20ms. Supports remote management and cooperates with ONV-NMS network management platform for cluster management to achieve full-range blind spot network management. Complying with



industrial product design and materials, it has excellent adaptability to industrial site environments (including mechanical stability, climate environment adaptability, electromagnetic environment adaptability, etc.). It is suitable for industrial scenarios such as intelligent transportation, rail transportation, power industry, mining, petroleum, shipping, metallurgy, and green energy construction to form an economical, efficient, stable, and reliable communication network.

## **FEATURE**

#### ■ Gigabit access, uplink 1/10G SFP+ fiber port

- Support non-blocking wire-speed forwarding.
- ♦ Support full-duplex based on IEEE 802.3x and half-duplex based on Backpressure.
- Support Gigabit RJ45 port and 1/10G uplink SFP+ fiber port to meet the networking requirements of various scenarios.

#### Security

- ♦ Support port isolation and port broadcast storm suppression.
- Support IP+MAC+port+VLAN quadruple flexible combination binding function.
- Support 802.1X authentication to provide authentication functions for LAN computers, and control the authorization status of controlled ports according to the authentication results.

#### Strong business processing capability

- Support ERPS ring network and STP/RSTP/MSTP to eliminate layer 2 loops and realize link backup.
- Support IEEE802.1Q VLAN, Users can flexibly divide VLAN, Voice VLAN, and QinQ configuration according to their needs.
- Support static and dynamic aggregation to effectively increase link bandwidth, realize load balancing, link backup, and improve link reliability.
- Support QoS, port-based, 802.1P-based, and DSCP-based three priority modes and four queue scheduling algorithms: Equ, SP, WRR, and SP+WRR.



- Support ACL to filter data packets by configuring matching rule processing operations and time permissions, and provide flexible security access control policies.
- ♦ Support IGMP V1/V2/V3 multicast protocol, IGMP Snooping meets multi-terminal high-definition video surveillance and video conference access requirements.

#### Stable and reliable

- ♦ CCC, CE, FCC, RoHS.
- ♦ The user-friendly panel can show the device status through the LED indicator of PWR and Link.
- Self-developed power supply, redundant dual power supply provides long-term stable power output.
- ♦ Low power consumption, no fan, galvanized steel housing, an aluminum alloy heat sink combination, and excellent heat dissipation ensure the switch's stable operation.

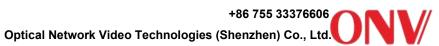
#### ■ Easy O&M management

- Support CPU monitoring, memory monitoring, Ping detection, and cable length detection.
- ♦ Support RMON, system log, and port traffic statistics to facilitate network optimization and transformation.
- Support HTTPS, SSLV3, SSHV1/V2, and other encryption methods, making management more secure.
- Supports LLDP, making it easier for the network management system to query and determine the communication status of the link.
- ♦ Support Web network management, CLI command line (Console, Telnet), SNMP (V1/V2/V3), and other diversified management and maintenance.

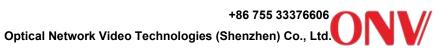


# **TECHNICAL SPECIFICATION**

Model	ONV-IPS38028FM	
Interface Characteristics		
	1*Console port (115200,N,8,1)	
	2*AC100-240V power input ports	
Fixed Port	Power off alarm switch port (FAULT)	
rixed Fort	4*1/10G uplink SFP+ fiber ports (Data)	
	24*10/100/1000Base-T RJ45 ports (Data)	
	2*DC12-48V power input ports ( support anti-reverse protection)	
Ethernet Port	Port 1-24 can support 10/100/1000Base-T auto-sensing, full/half duplex	
Ethernet Fort	MDI/MDI-X self-adaption	
	10BASE-T: Cat3,4,5 UTP(≤100 meters)	
Twisted Pair Transmission	100BASE-TX: Cat5 or later UTP(≤100 meters)	
	1000BASE-T: Cat5e or later UTP(≤100 meters)	
Optical Fiber Port	1/10G SFP+ optical fiber port, default no include optical module (optional	
Optical Fiber Fort	single-mode/ multi-mode, single fiber/ dual fiber optical module. LC)	
Optical Fiber Port	Turbo overclocking 2.5G optical module expansion and ring network	
Expansion	Tailed evereioniang 2.000 opinoar module expansion and ring notificing	
Optical Cable/ Distance	Multi-mode: 850nm/ 0-550m, 850nm/ 0-300m(10G), Single-mode:	
Option Gable, Distance	1310nm/ 0-40km, 1550nm/ 0-120km	
Chip Parameter		
Network Management	L3	
Туре		
	IEEE 802.3 10BASE-T, IEEE 802.3i 10Base-T, IEEE 802.3u	
Network Protocol	100Base-TX, IEEE 802.3ab 1000Base-T, IEEE 802.3z 1000Base-X,	
	IEEE 802.3ae 10GBase-LR/SR, IEEE 802.3x	
Forwarding Mode	Store and Forward (Full Wire Speed)	
Switching Capacity	176Gbps (non-blocking)	



Forwarding Rate @64byte	95.23Mpps	
CPU(Hz)	500M	
DRAM	2G	
FLASH	128M	
MAC	32K	
Buffer Memory	32M	
Jumbo Frame	9.6K	
I ED la dia stan	Power: PWR(Yellow), System: SYS (Yellow), Network:Link (Yellow),	
LED Indicator	Fiber port: L/A (Green)	
Reset Switch	Yes	
Power Supply		
Total PWR/ Input Voltage	60W (AC100-240V)	
Power Consumption	Standby<25W, Full Load<45W	
Power Supply	Built-in power supply, AC 100~240V 50-60Hz, 0.65A	
	Alarm switch port, 2*AC power input ports, 2*DC12-48V input ports	
Dower Input Dort	Dual input power port design: AC power supply priority to support	
Power Input Port	anti-reverse connection protection, and automatically switches to DC	
	connection when power fails.	
Physical Parameter		
Operation Temp/ Humidity	-40°C~+80°C, 5%~90% RH Non condensing	
Storage Temp/ Humidity	-40°C~+85°C, 5%~95% RH Non condensing	
Dimension (L*W*H)	440*298*44mm	
Net /Gross Weight	3.9kg / 4.7kg	
Installation	Desktop, 1U/19" cabinet	
Certification & Warranty		
	Protection level: IP40	
Lightning Protection	Lightning protection: 6KV 8/20us	
Lightning Protection	IEC61000-4-3(RS):10V/m (80~1000MHz)	
	FCC Part 15/CISPR22(EN55022): Class B	

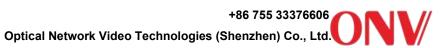


	IEC61000-6-2(Common Industrial Standard)
	IEC61000-4-9(Pulsed magnet field): 1000A/m
	IEC61000-4-10(Damped oscillation): 30A/m, 1MHz
	IEC61000-4-12/18(Shockwave): CM 2.5kV, DM 1kV
	IEC61000-4-4(EFT): Power cable:±4kV, Data cable: ±2kV
	IEC61000-4-16(Common-mode transmission): 30V, 300V, 1s
	IEC61000-4-2(ESD): ±8kV contact discharge, ±15kV air discharge
	IEC61000-4-6(Radio frequency transmission): 10V(150kHz~80MHz)
	IEC61000-4-8(Power frequency magnetic field):100A/m,1000A/m,1-3s
	IEC61000-4-5(Surge): Power cable: CM±4kV/DM±2kV, Data cable: ±4kV
Machanical Proportion	IEC60068-2-6 (Anti Vibration), IEC60068-2-32 (Free Fall),
Mechanical Properties	IEC60068-2-27 (Anti Shock)
0-46-46-4	CCC, CE mark, commercial, CE/LVD EN62368-1, FCC Part 15 Class B,
Certification	RoHS
Warranty	5 years, lifelong maintenance.

# **Network Management Feature**

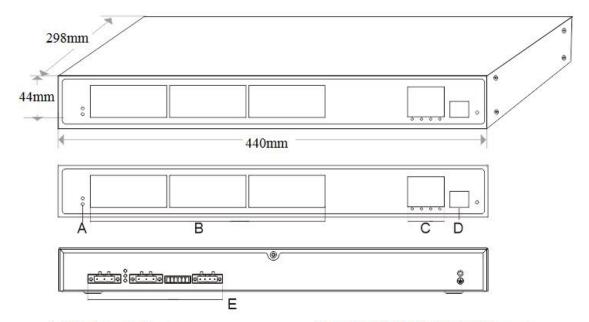
Interface	Port temperature protection setting	
	No connection port automatic sleep	
	IEEE 802.3x flow control (Full duplex)	
	Port green Ethernet Energy-saving setting	
	Broadcast storm control based on port speed	
	SFP+ optical port DDMI real-time digital diagnosis	
	Limit the rate of packet traffic on incoming and outgoing ports, mini	
	granularity is 64Kbps.	
	Pingv6, Telnetv6, TFTPv6, DNSv6, ICMPv6	
	IPV4/IPV6 VLANIF ports each support up to 128	
L3 Feature	IPV4/IPV6 static route/ default route, max 128 entries	
	IPV4 Equal Cost Routing, IPV4/IPV6 VRRP max 255 group	
	NG protocol, max 1000 entries, ARP protocol, max 1000 entries	

	L3 network management function, IPV4/IPV6 dual-stack management
	IPV4 dynamic routing, RIPv1/v2, OSPFv2, BGP4+, 4000 routing entries
	IPV6 dynamic routing OSPFv3, BGP+, RIPng, IPV6 management, 1000
	routing entries
	L3 routing and forwarding, support communication between different
	network segments and different VLAN
	Voice VLAN, QinQ configuration, IEEE 802.1q
VLAN	VLAN based on MAC, VLAN based on the protocol
	4K VLAN based on port, Port configuration of Access, Trunk, Hybrid.
D (A ()	LACP dynamic aggregation, Static aggregation, Max 14 aggregation
Port Aggregation	groups and 8 ports per group.
Spanning Tree	STP (IEEE802.1d), RSTP (IEEE802.1w), MSTP (IEEE802.1s)
Industrial Ring Network	G.8032 (ERPS), Recovery time less than 20ms, 255 Ring at most, Max
Protocol	254 devices per ring.
AA III	MLD Snooping, Multicast VLAN, Fast log out, IGMP Snooping v1/v2/v3,
Multicast	Max 1024 multicast groups
Port Mirroring	Bidirectional data mirroring based on port
	Flow-based rate limiting, Flow-based redirection
0-0	Queue scheduling algorithm (SP, WRR, SP+WRR)
QoS	Flow-based packet filtering, 8*Output queues of each port
	802.1p/DSCP priority mapping, Diff-Serv QoS, Priority mark/ remark
	ACL distribution based on port and VLAN
	L2-L4 packet filtering function, matching the first 80 bytes message, and
ACL	provides ACL definitions based on source MAC address, destination MAC
	address, source IP address, destination IP address, IP protocol type,
	TCP/UDP port, TCP/UDP port range, VLAN, etc.
	IP source address protection
Security	ARP intrusion detection function
	ARP message rate limiting function



	Port broadcast message suppression
	AAA&RADIUS&TACACS+ certification
	SSL ensures data transmission security
	Anti-DoS attack, MAC address black hole
	Port isolation, Host data backup mechanism
	Limit the number of MAC addresses learned
	Quadruple binding function of IP+MAC+VLAN+port
	User hierarchical management and password protection
	SSH 2.0 provides a secure encrypted channel for user login
	IEEE802.1X authentication/ centralized MAC address authentication
DHCP	DHCP Server, DHCP Client, DHCP Relay, DHCP Snooping
	System work log, Dual system backup
	NTP clock, CPU real-time utilization status check
	One-click restore, Link layer discovery protocol LLDP
	FTP, TFTP, Xmodem, SFTP file upload and download management
Management	SNMP V1/V2/V3, Ping detection, Web network management (https)
	Console/AUX Modem/Telnet/SSH2.0 CLI command line configuration
	Cable length status detection, Mobile APP operation and maintenance
	ONV-NMS Network management platform cluster management
	(PC+cloud)
	Web browser: Mozilla Firefox 2.5 or higher, Google Chrome V42 or
	higher, Cat5 and above Ethernet cable
System	TCP/IP, network adapter, and network operating system (such as
	Microsoft Windows, Linux, Mac OS X) installed on each computer in the
	network Cat5 and above Ethernet cable

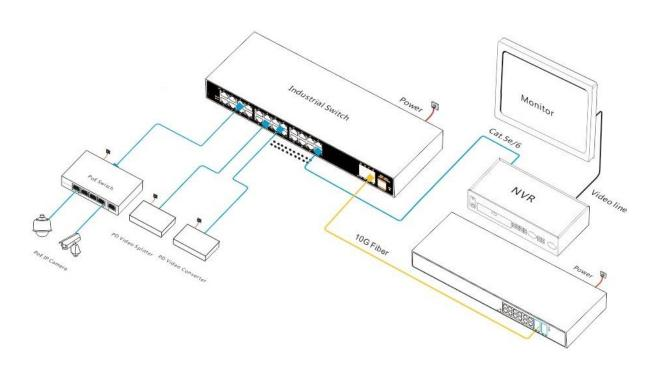
## **DIMENSION**



A. Working indicator

- B. 24\*10/100/1000M RJ45 ports
- C. 4\*1/10G uplink SFP+ fiber ports
- D. Console port
- E. 2AC+DC power terminal input port

## **APPLICATION**



# **ORDERING INFORMATION**

Model	Description	Recommended Power Supply
ONV-IPS38028FM	L3 managed industrial Ethernet switch with 24*10/100/1000M RJ45 ports and 4*1/10G uplink SFP+ fiber ports. It has a built-in redundant dual power supply, supports 2AC+DC power terminal input, and 1U/19" cabinet installation.	2*60W

**Note:** The optical module is not included and needs to be purchased.

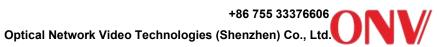
## **PACKING LIST**

Packing List	Content	Qty	Unit
	28-port 10G uplink managed industrial Ethernet switch	1	SET
	AC Power Cable	1	PC
	RJ45-DB9 Adapter Cable	1	PC
	Mounting Kit	1	SET
	User Guide	1	PC
	Warranty Card and Certificate of Conformity	1	PC

# **OPTICAL MODULE**

Product	Model	Description	Unit
1.25G	2630-G	Industrial SFP optical module, 1.25G multi-mode dual fiber 850nm, transmission distance: 550m, LC interface. supports DDM function and hot plugging.	PC
Optica Module	2632-G	Industrial SFP optical module, 1.25G single-mode dual fiber 1310nm, transmission distance: 20km, LC interface. supports DDM function and hot plugging.	PC

	2612-T-G	Industrial SFP optical module, 1.25G single-mode single fiber TX1310nm/ RX1550nm, transmission distance: 20km, LC interface. supports DDM function and hot plugging.	PC
	2613-R-G	Industrial SFP optical module, 1.25G single-mode single fiber TX1550nm/ RX1310nm, transmission distance: 20km, LC interface. supports DDM function and hot plugging.	PC
	2612-T-G-SC	Industrial SFP optical module, 1.25G single-mode single fiber TX1310nm/ RX1550nm, transmission distance: 20km, SC interface. supports DDM function and hot plugging.	PC
	2613-R-G-SC	Industrial SFP optical module, 1.25G single-mode single fiber TX1550nm/ RX1310nm, transmission distance: 20km, SC interface. supports DDM function and hot plugging.	PC
10G Optica Module	6630-G	Industrial SFP+ optical module, 10G multi-mode dual fiber 850nm, transmission distance: 300m, LC interface. supports DDM function and hot plugging.	PC
	7832-G	Industrial SFP+ optical module, 10G single-mode dual fiber 1310nm, transmission distance: 20km, LC interface. supports DDM function and hot plugging.	PC
	7832-33-G	Industrial SFP+ optical module, 10G single-mode single fiber TX1330nm/ RX1270nm, transmission distance: 20km, LC interface. supports DDM function and hot plugging.	PC
	7832-27-G	Industrial SFP+ optical module, 10G single-mode single fiber TX1270nm/ RX13300nm, transmission distance: 20km, LC interface. supports DDM function and hot plugging.	PC



# **RELATED PRODUCT**

Model	Description	
ONV-IPS33018FM	L2+ managed industrial Ethernet switch with 16*10/100/1000M RJ45	
	ports and 2*100/1000M uplink SFP fiber ports. It has a built-in redundant	
ONV-1F333010FW	dual power supply, supports 2AC+DC power terminal input, and 1U/19"	
	cabinet installation.	
	L3 managed industrial Ethernet switch with 8*10/100/1000M RJ45 ports	
ONV-IPS38368FM	and 24*100/1000M uplink SFP fiber ports and 4*1/10G uplink SFP+ fiber	
ONV-IP330300FIVI	ports. It has a built-in redundant dual power supply, supports 2AC+DC	
	power terminal input, and 1U/19" cabinet installation.	
	L3 managed industrial Ethernet switch with 24*10/100/1000M RJ45	
ONV-IPS38036FM	ports and 8*100/1000M uplink SFP fiber ports and 4*1/10G SFP+ fiber	
ONV-1F330030FIVI	ports. It has a built-in redundant dual power supply, supports 2AC+DC	
	power terminal input, and 1U/19" cabinet installation.	
	L3 managed industrial Ethernet switch 12*10/100/1000M RJ45 ports and	
ONIV IDS20440EM	28*100/1000M SFP fiber ports and 4*1/10G uplink SFP+ fiber ports. It	
ONV-IPS38448FM	has a built-in redundant dual power supply, supports 2AC+DC power	
	terminal input, and 1U/19" cabinet installation.	
	L3 managed industrial Ethernet switch with 48*10/100/1000M RJ45	
ONIV. ID000040514	ports and 4*1/10G uplink SFP+ fiber ports. It has a built-in redundant	
ONV-IPS38048FM	dual power supply, supports 2AC+DC power terminal input, and 1U/19"	
	cabinet installation.	

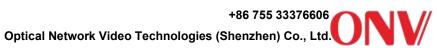
# **CONTACT US**

ONV Optical Network Video Technologies (Shenzhen) Co., Ltd.

Tel: 0086-755-33376606

Fax: 0086-755-33376608

Email:onv@onv.com.cn



Skype: onv@onv.com.cn

WeChat ID: ONV-PoE-IoT

Website: www.onvcom.com

Headquarter Address: Room 1003, Block D, Terra Building, Futian District, Shenzhen

Factory Address: Building B3, Galaxy Artificial Intelligence Industrial Park, No. 333,

Zhongkai 6th Road, Chenjiang Street, Zhongkai High-tech Zone, Huizhou

