## **Product Datasheet**

# 28-port 10G Uplink Managed Industrial Ethernet Switch (ONV-IPS58028FM)



## **OVERVIEW**

The ONV-IPS58028FM is a 10G uplink managed industrial Ethernet switch independently developed by ONV. It has 24\*10/100/1000Base-T adaptive RJ45 ports and 4\*1/10G uplink SFP+ fiber ports. Each port can support wire-speed forwarding.

The ONV-IPS58028FM has L3 network management functions, supports IPV4/IPV6 management, dynamic routing forwarding, complete security protection mechanism, perfect ACL/QoS strategy, and rich VLAN functions for easy management and maintenance. Supports multiple network redundancy protocols STP/RSTP/MSTP (<50ms) and (ITU-T G.8032) ERPS (<20ms) to improve link backup and network reliability. When a unidirectional network fails, communication can be quickly restored to ensure uninterrupted communication. According to application needs, port management, routing

address management, port flow control, VLAN division, IGMP, security policy, and other configurations can be performed through Web, CLI, SNMP, Telnet, and other methods. It is suitable for industrial scenarios such as intelligent transportation, rail transportation, power industry, mining, petroleum, shipping, metallurgy, and green energy construction to form an economical, efficient, stable, and reliable communication network.

## **FEATURE**

## ■ Gigabit access, uplink 1/10G SFP+ fiber port

- Support non-blocking wire-speed forwarding.
- ♦ Support full-duplex based on IEEE 802.3x and half-duplex based on Backpressure.
- Support Gigabit RJ45 port and uplink 1/10G SFP+ fiber port to meet the networking requirements of various scenarios.

### Strong business processing capability

- Support ERPS ring network and STP/RSTP/MSTP to eliminate layer 2 loops and realize link backup.
- Support IEEE 802.1Q VLAN, users can flexibly divide VLANs according to needs and support Voice VLAN and QinQ configuration.
- Support static and dynamic aggregation to effectively increase link bandwidth, realize load balancing, link backup, and improve link reliability.
- Support QoS, port-based, 802.1P-based and DSCP-based three priority modes and four queue scheduling algorithms: Equ, SP, WRR, and SP+WRR.
- Support ACL to filter data packets by configuring matching rule processing operations and time permissions, and provide flexible security access control policies.
- ♦ Support IGMP V1/V2/V3 multicast protocol, IGMP Snooping meets multi-terminal high-definition video surveillance and video conference access requirements.

### Security

- ♦ Port isolation and port broadcast storm suppression.
- ◇ Port+MAC binding and IP+MAC+port binding functions.



802.1X authentication provides authentication functions for LAN computers and
 controls the authorization status of controlled ports according to the authentication
 results.

## ■ Stable and reliable

- ♦ CCC, CE, FCC, RoHS.
- Adopt self-developed power supply and redundant to provide long-term stable power output.
- ♦ The user-friendly panel can show the device status through the LED indicator of PWR and Link.
- ♦ Low power consumption, no fan, galvanized steel housing, and excellent heat dissipation to ensure stable operation of the switch.

## ■ Easy O&M management

- Support CPU monitoring, memory monitoring, Ping detection, and cable length detection.
- ♦ Support RMON, system log, and port traffic statistics to facilitate network optimization and transformation.
- Support HTTPS, SSLV3, SSHV1/V2, and other encryption methods, making management more secure.
- ♦ Support LLDP to facilitate the network management system to query and judge the communication status of the link.
- Support Web network management, CLI command line (Console, Telnet), SNMP (V1/V2/V3), and other diversified management and maintenance.



# **TECHNICAL SPECIFICATION**

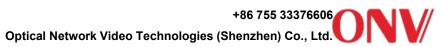
Model	ONV-IPS58028FM	
Interface Characteristics		
	1*Console port (115200,N,8,1)	
	Power-off alarm switch (FAULT)	
Fixed Port	2*AC100-240V power input ports	
Fixed Poit	4*1/10G uplink SFP+ fiber ports (Data)	
	24*10/100/1000Base-T RJ45 ports (Data)	
	2*DC12-48V power input ports (support anti-reverse protection)	
Ethernet Port	Port 1-24 can support 10/100/1000Base-T auto-sensing, full/ half duplex	
Ethernet Port	MDI/ MDI-X self-adaption	
Twisted Pair	10BASE-T: Cat3,4,5 UTP (≤100 meters)	
	100BASE-TX: Cat5 or later UTP (≤100 meters)	
Transmission	1000BASE-T: Cat5e or later UTP (≤100 meters)	
Ontical Fiber Port	1/10G SFP+ optical fiber port, default no include optical module (optional	
Optical Fiber Port	single-mode/ multi-mode, single fiber/ dual fiber optical module. LC)	
Optical Fiber Port	Turbo everelecking 2.50 entirel module expansion and ring network	
Expansion	Turbo overclocking 2.5G optical module expansion and ring network	
Optical Cable/	Multi-mode: 850nm/ 0-550m(1G), 0-300m(10G), Single-mode: 1310nm/	
Distance	0-40km, 1550nm/ 0-120km	
Chip Parameter		
Network Management	L3	
Туре		
	IEEE 802.3 10BASE-T, IEEE 802.3i 10Base-T, IEEE 802.3u 100Base-TX,	
Network Protocol	IEEE 802.3ab 1000Base-T, IEEE 802.3z 1000Base-X, IEEE 802.3ae	
	10GBase-LR/SR, IEEE 802.3x	
Forwarding Mode	Store and Forward (Full Wire Speed)	
Switching Capacity	128Gbps (non-blocking)	

Forwarding Rate @64byte	95.23Mpps	
CPU(Hz)	800M	
DRAM	1G	
FLASH	128M	
MAC	16K	
Buffer Memory	12M	
Jumbo Frame	12K	
LED Indicator	Power: PWR (Yellow), System: SYS (Green), Network: Link (Yellow), Fiber port: L/A (Green)	
Reset Switch	Yes, Press and hold the reset switch for 10s and release it to restore the factory settings	
Power Supply		
Total PWR/ Input Voltage	60W/(AC100-240V)	
Power Consumption	Standby<35W, Full load<45W	
Power Supply	Built-in power supply, AC100~240V 50-60Hz, 0.65A	
Power Input Port	Alarm switch port, 2*AC power input ports, 2*DC12-48V input ports  Dual input power port design: AC power supply priority to support  anti-reverse connection protection, and automatically switches to DC  connection when power fails.	
Physical Parameter		
Operation Temp/ Humidity	-40~+75°C, 5%~90% RH Non condensing	
Storage Temp/ Humidity	-40~+80°C, 5%~95% RH Non condensing	
Dimension (L*W*H)	440*298*44mm	
Net /Gross Weight	3.9kg/ 4.7kg	
Installation	Desktop, 1U/19" cabinet	

Certification & Warranty		
	Protection level: IP40	
	Lightning protection: 6KV 8/20us	
	IEC61000-4-3(RS): 10V/m (80~1000MHz)	
	FCC Part 15/CISPR22 (EN55022): Class B	
	IEC61000-6-2 (Common Industrial Standard)	
	IEC61000-4-9 (Pulsed magnet field): 1000A/m	
Lightning Drotoction	IEC61000-4-10 (Damped oscillation): 30A/m, 1MHz	
Lightning Protection	IEC61000-4-12/18 (Shockwave): CM 2.5kV, DM 1kV	
	IEC61000-4-4 (EFT): Power cable: ±4kV, Data cable: ±2kV	
	IEC61000-4-16 (Common-mode transmission): 30V, 300V, 1s	
	IEC61000-4-2 (ESD): ±8kV contact discharge, ±15kV air discharge	
	IEC61000-4-6 (Radio frequency transmission): 10V(150kHz~80MHz)	
	IEC61000-4-8 (Power frequency magnetic field): 100A/m, 1000A/m, 1-3s	
	IEC61000-4-5 (Surge): Power cable: CM±4kV/DM±2kV, Data cable: ±4kV	
Mechanical	IEC60068-2-6 (Anti Vibration), IEC60068-2-32 (Free Fall), IEC60068-2-27	
Properties	(Anti Shock)	
Certification	CCC, CE mark, commercial, CE/LVD EN62368-1, FCC Part 15 Class B,	
Certification	RoHS	
Warranty	5 years, lifelong maintenance.	
Network Management	Feature	
	IEEE802.3x flow control (Full duplex)	
	Port exception protection mechanism	
	Port real-time flow management (Flow Interval)	
Interface	Optical module DDMI real-time digital diagnosis	
	Broadcast storm suppression based on port rate	
	Port EEE Green Ethernet Energy-Saving configuration and status view	
	Limit the rate of packet traffic on incoming and outgoing ports, the mini	
	granularity 16Kbps and max 1Gbps	

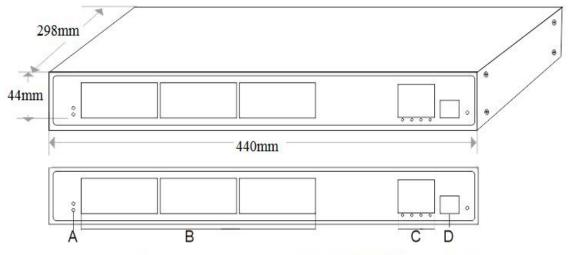


	ARP protocol, max 1000 entries
	IPV4/IPV6 VRRP,max group is 255
	Pingv6, Telnetv6, TFTPv6, DNSv6, ICMPv6
	IPV4/IPV6 VLANIF interface supports up to 128
	IPV4 Equal Cost Routing, NG protocol, max 1000 entries
L2 Douting	IPV4/IPV6 static route/default route supports up to 128 entries
L3 Routing	L3 network management function, IPV4/IPV6 dual-stack management
	IPV4 dynamic routing, RIPv1/v2, OSPFv2, BGP4+, 4000 routing entries
	IPV6 dynamic routing OSPFv3, BGP+, RIPng, IPV6 management, 1000
	routing entries
	L3 routing and forwarding, support communication between different network
	segments and different VLAN
	Port configuration of Access, Trunk, Hybrid.
VLAN	Protocol-based VLAN, QinQ configuration, MAC address-based VLAN
	Port-based VLAN (4K), IEEE802.1q, Voice VLAN, GVRP VLAN protocol
Port Aggregation	LACP, static aggregation, Max 14 aggregation groups and 8 ports per group.
Spanning Tree	STP BPDU Guard, BPDU filtering and BPDU forwarding
Spanning free	STP (IEEE802.1d), RSTP (IEEE802.1w), MSTP (IEEE802.1s)
ERPS Ring Network	ERPS ring network, Recovery time less than 20ms, ITU-T G.8032
Multicast	MLD Snooping, User quick log out, MVR (Multicast VLAN Registration)
Multicast	Multicast VLAN, IGMP Snooping v1/v2/v3 and 1024 multicast groups at most
Mirroring	Bidirectional traffic mirroring for basic ports
WillTorling	Supports 1-to-multiple mirroring, supports up to 4 port sessions
	Queue Scheduling Algorithm (SP, WRR, SP+WRR)
QoS	Flow-based Rate Limiting, Flow-based redirection
	Flow-based Packet Filtering, 8*Output queues of each port
	802.1p/DSCP priority mapping, Diff-Serv QoS, Priority Mark/Remark
ACL	ACL is issued based on port and VLAN
AOL	L2-L4 packet filtering function can match the first 80 bytes of the message



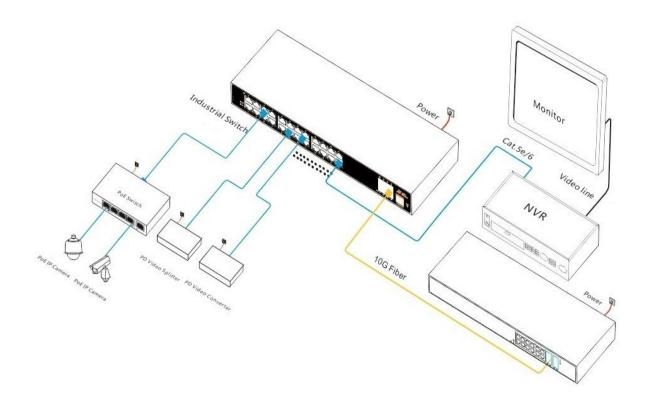
	and provide ACL definition based on source MAC address, destination MAC
	address, source IP address, destination IP address, IP protocol type,
	TCP/UDP port range, VLAN, etc.
	Quad binding function of IP+MAC+VLAN+ports
	MAC address black hole, AAA&RADIUS certification
	Anti DoS attack, Port broadcast message suppression
	Hierarchical user management and password protection
Security	Port isolation, SSL guarantees data transmission security
	SSH 2.0 provides a secure encrypted channel for user login
	IP Source Guard function, ARP message speed limit function
	Host data backup mechanism, ARP intrusion detection function
	MAC address learning limit, Port based IEEE802.1X authentication
DHCP	DHCP Client, DHCP Snooping, DHCP Server
	ONV-NMS platform cluster management (LLDP+SNMP)
	NTP clock, One click recovery, View CPU real-time utilization status
Managamant	FTP, TFTP, Xmodem, SFTP file upload and download management
Management	SNMP V1/V2/V3, Ping detection, Web network management (HTTPS)
	Console/ AUX Modem/ Telnet/ SSH2.0 CLI command line configuration
	System work log, Cable length detection, Link Layer Discovery Protocol
	Web browser: Mozilla Firefox 2.5 or higher, Google Chrome V42 or higher,
System	Cat5 and above Ethernet cable
	TCP/IP, network adapter, and network operating system (such as Microsoft
	Windows, Linux, Mac OS X) installed on each computer in the network Cat5
	and above Ethernet cable

# **DIMENSION**



- A. Working indicator
- B. 24\*10/100/1000M RJ45 ports
- C. 4\*1/10G uplink SFP+ fiber ports
- D. Console port

# **APPLICATION**



# **ORDERING INFORMATION**

Model	Description	Built-in Power Supply
ONV-IPS58028FM	L3 managed industrial Ethernet switch with 4*1/10G uplink SFP+ fiber ports and 24*10/100/1000M RJ45 ports. Built-in dual power supply. It supports dual AC+DC redundant power input (Phoenix terminal connection) and 1U/19" cabinet installation.	2*60W

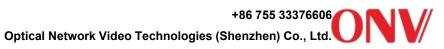
Note: The optical module is not included and needs to be purchased.

# **PACKING LIST**


Packing List	Content	Qty	Unit
	28-port 10G uplink managed industrial Ethernet switch	1	Set
	AC Power Cable	1	PC
	RJ45-DB9 Adapter Cable	1	PC
	Mounting Kit	1	Set
	User Guide	1	PC
	Warranty Card and Certificate of Conformity	1	PC

# **OPTICAL MODULE**

Product	Model	Description	Unit
		Industrial SFP optical module, 1.25G multi-mode dual fiber	
1.25G	2630-G	850nm, transmission distance: 550m, LC interface. supports	PC
Optical		DDM function and hot plugging.	
Module	2632-G	Industrial SFP optical module, 1.25G single-mode dual fiber	DO
		1310nm, transmission distance: 20km, LC interface. supports	PC



		DDM function and hot plugging.	
		Industrial SFP optical module, 1.25G single-mode single fiber	
	2612-T-G	TX1310nm/ RX1550nm, transmission distance: 20km, LC	PC
		interface. supports DDM function and hot plugging.	
		Industrial SFP optical module, 1.25G single-mode single fiber	
	2613-R-G	TX1550nm/ RX1310nm, transmission distance: 20km, LC	PC
		interface. supports DDM function and hot plugging.	
		Industrial SFP optical module, 1.25G single-mode single fiber	
	2612-T-G-SC	TX1310nm/ RX1550nm, transmission distance: 20km, SC	PC
		interface. supports DDM function and hot plugging.	
		Industrial SFP optical module, 1.25G single-mode single fiber	
	2613-R-G-SC	TX1550nm/ RX1310nm, transmission distance: 20km, SC	PC
		interface. supports DDM function and hot plugging.	
		Industrial SFP+ optical module, 10G multi-mode dual fiber	
	6630-G	850nm, transmission distance: 300m, LC interface. supports	PC
		DDM function and hot plugging.	
		Industrial SFP+ optical module, 10G single-mode dual fiber	
100	7832-G	1310nm, transmission distance: 20km, LC interface. supports	PC
10G		DDM function and hot plugging.	
Optical Module		Industrial SFP+ optical module, 10G single-mode single fiber	
Module	7832-33-G	TX1330nm/ RX1270nm, transmission distance: 20km, LC	PC
		interface. supports DDM function and hot plugging.	
		Industrial SFP+ optical module, 10G single-mode single fiber	
	7832-27-G	TX1270nm/ RX13300nm, transmission distance: 20km, LC	PC
		interface. supports DDM function and hot plugging.	



## **RELATED PRODUCT**

Model	Description
	L3 managed industrial Ethernet switch with 16*10/100/1000M RJ45
	ports and 8*10/100/1000Base-T RJ45 ports and 8*100/1000Base-X
ONV-IPS58036FM	SFP fiber combo ports and 4*1/10G uplink SFP+ fiber ports. Built-in
	dual power supply. It supports dual AC+DC redundant power input
	(Phoenix terminal connection) and 1U/19" cabinet installation.
	L3 managed industrial Ethernet switch with 8*10/100/1000Base-T
	RJ45 ports and 8*100/1000Base-X SFP fiber combo ports and
ONV-IPS58368FM	16*100/1000M SFP fiber ports and 4*1/10G uplink SFP+ fiber ports.
	Built-in 2*60W power supply. It supports dual AC+DC redundant power
	input (Phoenix terminal connection) and 1U/19" cabinet installation.
	L3 managed industrial Ethernet switch with 48*10/100/1000M RJ45
ONV-IPS58052FM	ports and 4*1/10G uplink SFP+ fiber ports. Built-in 2*60W power
	supply. It supports dual AC+DC redundant power input (Phoenix
	terminal connection) and 1U/19" cabinet installation.

## **CONTACT US**

ONV Optical Network Video Technologies (Shenzhen) Co., Ltd.

Tel: 0086-755-33376606

Fax: 0086-755-33376608

Email:onv@onv.com.cn

Skype: onv@onv.com.cn

WeChat ID: ONV-PoE-IoT

Website: www.onvcom.com

Headquarter Address: Room 1003, Block D, Terra Building, Futian District, Shenzhen

Factory Address: Building B3, Galaxy Artificial Intelligence Industrial Park, No. 333,

Zhongkai 6th Road, Chenjiang Street, Zhongkai High-tech Zone, Huizhou

