Product Datasheet

6-port Gigabit Managed Industrial PoE Switch

(ONV-IPS33006PFM)



OVERVIEW

The ONV-IPS33006PFM is a Gigabit managed industrial PoE fiber switch independently developed by ONV. It has 4*10/100/1000M adaptive RJ45 ports and 2*100/1000M uplink SFP fiber ports. Port 1-4 can support IEEE 802.3 af/at PoE standard and single-port PoE power up to 30W. As a PoE power supply device, it can automatically detect and recognize the power-receiving equipment that meets the standard and supply power through the network cable. It can supply power to PoE terminal equipment such as wireless AP, IP cameras, VoIP phones, and industrial sensors through a network cable, and meet the network environment that needs a high-density PoE power supply. It is suitable for intelligent transportation, rail transit, electric power, mining, metallurgy, and green energy, industrial scenes such as construction setting up a cost-effective and stable communication network.

The ONV-IPS33006PFM has L2+ network management functions. It can support IPV4 management and static routing forwarding, complete security protection mechanisms,



complete ACL/ QoS policies, and rich VLAN functions, making it easy to manage and maintain. Supports multiple network redundancy protocols RSTP (<50ms) to improve link backup and network reliability. When a one-way network fails, communication can be quickly restored to ensure uninterrupted communication of important transmissions. According to application needs, PoE power supply management, port flow control, VLAN division, QoS, and other application service configurations can be performed through network management methods such as Web, CLI, SNMP, and Telnet.

FEATURE

Gigabit access

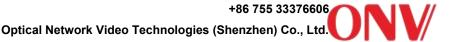
- Support non-blocking wire-speed forwarding.
- ♦ Support full-duplex based on IEEE802.3x and half-duplex based on Backpressure.
- Support Gigabit RJ45 port and Gigabit SFP port combination, which enables users to flexibly build networking to meet the needs of various scenarios.

■ Smart PoE power supply

- Support PoE network management function, port power status viewing, etc. through network management configuration.
- Comply with IEEE 802.3 af/at PoE power supply standard, automatically identify PoE equipment for power supply.
- 4*10/100/1000Base-T RJ45 ports support PoE power, meeting the PoE power requirements of security monitoring, industrial automation systems, wireless coverage, and other scenarios.

Strong business processing capability

- ♦ Support IEEE 802.1Q VLAN.
- Ring network RSTP spanning tree protocol eliminates layer 2 loops and realizes link backup.
- Support IGMP Snooping V1/V2 to meet the needs of multi-terminal high-definition video surveillance and video conferencing access.



- ♦ Support QoS, three priority modes based on port, 802.1P-based and DSCP-based, and four queue scheduling algorithms: SP, WRR, and WFQ.
- Static aggregation and dynamic aggregation effectively increase link bandwidth, achieve load balancing, and link backup, and improve link reliability.
- Support ACL to filter data packets by configuring matching rules, processing operations, and time permissions to provide flexible security access control strategies.

Security

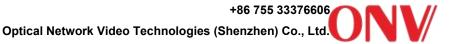
- Port isolation and storm control.
- 802.1X authentication provides authentication functions for LAN computers and
 controls the authorization status of controlled ports according to the authentication
 results.

Stable and reliable

- ♦ CCC, CE, FCC, RoHS.
- ♦ The user-friendly pane can show the device status through the LED indicator of PWR, SYS, Link, L/A, and PoE.
- ♦ Low power consumption, aluminum alloy housing, and excellent heat dissipation to ensure the stable operation of the switch.

■ Easy O&M management

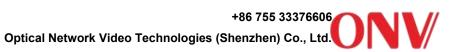
- ◇ CPU monitoring, memory monitoring, and Ping detection.
- System logs and port traffic statistics facilitate network optimization and transformation.
- ♦ LLDP facilitates the network management system to query and determine the communication status of the link.
- Web network management, CLI (Console, Telnet), SNMP (V1/V2/V3), Telnet and other diversified management and maintenance methods.



TECHNICAL SPECIFICATION

Model	ONV-IPS33006PFM
Interface Characteristics	
	1*RS232 Console port (115200,N,8,1)
Fixed Port	4*10/100/1000Base-T PoE ports (Data/ Power)
rixed Poit	2*100/1000Base-X uplink SFP fiber ports (Data)
	2 sets V+, V- redundant DC power port (5P industrial Phoenix terminal)
Ethernet Port	Port 1-4 can support 10/100/1000Base-T auto-sensing, full/ half duplex
Linemetroit	MDI/ MDI-X self-adaption
	10BASE-T: Cat3,4,5 UTP (≤100 meters)
Twisted Pair Transmission	100BASE-TX: Cat5 or later UTP (≤100 meters)
	1000BASE-T: Cat5e or later UTP (≤100 meters)
Optical Fiber Port	Gigabit optical fiber port, default no include optical modules (optional
Optical Fiber Fort	single-mode/ multi-mode, single fiber/ dual fiber optical module. LC)
Optical Cable/ Distance	Multi-mode: 850nm/ 0-550m, Single-mode: 1310nm/ 0-40km, 1550nm/
Optical Cable/ Distance	0-120km.
Chip Parameter	
Network Management	L2+
Туре	
Network Protocol	IEEE 802.3 10BASE-T, IEEE 802.3i 10Base-T, IEEE 802.3u 100Base-TX,
Network Protocol	IEEE 802.3ab 1000Base-T, IEEE 802.3z 1000Base-X, IEEE 802.3x
Forwarding Mode	Store and Forward (Full Wire Speed)
Switching Capacity	12Gbps (non-blocking)
Forwarding Rate@64byte	8.93Mpps
CPU(Hz)	500M
DRAM	1G
Flash	128M
MAC	8K

Buffer Memory	4M		
LED Indicator	Power: PWR (Yellow), System: SYS (Yellow), Network: Link (Yellow), Fiber		
LED IIIUICAIOI	port: L/A (Green), PoE: PoE (Green)		
PoE& Power Supply			
PoE Port	Port 1-4		
PoE Management	Port PoE working status display, Port PoE output power distribution, PoE		
TOL Management	on/off, af/at power distribution		
Power Supply Pin	1/2(+) 3/6(-)		
Max Power Per Port	30W, IEEE 802.3 af/at		
Power Consumption	Standby<6W, Full load af<60W, at<120W		
Input Voltage/ Interface	DC48-57V, 5P industrial phoenix terminal, support anti-reverse protection.		
Power Supply	No, optional 48V/60W or 48V/120W industrial power supply		
Physical Parameter			
Operation Temp/ Humidity	-40~+80°C, 5%~90% RH Non condensing		
Storage Temp/ Humidity	-40~+85°C, 5%~95% RH Non condensing		
Dimension (L*W*H)	145*134.5*47mm		
Net /Gross Weight	0.7kg/ 0.9kg		
Installation	Desktop, 35mm DIN Rail		
Certification & Warranty			
	IEC61000-4-3 (RS):10V/m (80~1000MHz)		
	FCC Part 15/CISPR22 (EN55022): Class A		
	IEC61000-6-2 (Common Industrial Standard)		
	IEC61000-4-9 (Pulsed magnet field): 1000A/m		
Lightning Protection	IEC61000-4-10 (Damped oscillation): 30A/m 1MHz		
Lightning i Totoction	IEC61000-4-12/18 (Shockwave): CM 2.5kV, DM 1kV		
	Protection level: IP40, Lightning protection: 6KV 8/20us		
	IEC61000-4-4(EFT): Power cable: ±4kV, data cable: ±2kV		
	IEC61000-4-16 (Common-mode transmission): 30V, 300V, 1s		
	IEC61000-4-2 (ESD): ±8kV contact discharge, ±15kV air discharge		

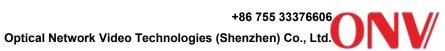


www.	onvcon	1.com

	IEC61000-4-6 (Radio frequency transmission): 10V (150kHz~80MHz)
	IEC61000-4-5 (Surge): Power cable:CM±4kV/ DM±2kV, data cable: ±4kV
	IEC61000-4-8 (Power frequency magnetic field): 100A/m, 1000A/m, 1s-3s
Mechanical Properties	IEC60068-2-6 (Anti Vibration), IEC60068-2-27 (Anti Shock), IEC60068-2-32
	(Free Fall)
Certification	CCC, CE mark, commercial, CE/LVD EN62368-1, FCC Part 15 Class A,
Certification	RoHS
Warranty	5 years, lifelong maintenance.

Network Management Feature

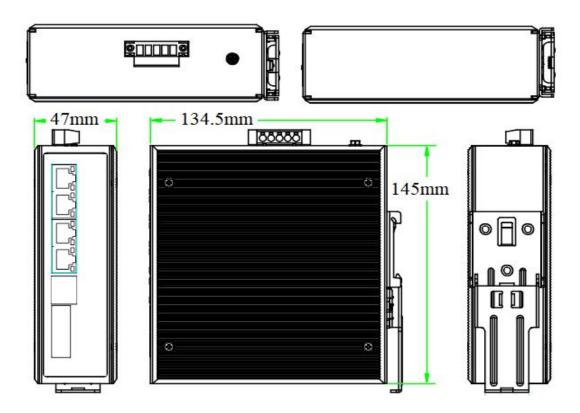
Network management reature			
	IEEE802.3x flow control (Full duplex)		
	Broadcast storm suppression based on port rate		
Interface	Port real-time traffic management (Flow Interval)		
	Limit the rate of packet traffic on incoming and outgoing ports, mini		
	granularity is 16Kbps and max is 1Gbps		
L3 Feature	IPV4 static route/ default route		
VLAN	Port-based VLAN (4K), VLAN based on the protocol		
VLAN	IEEE802.1q, Port configuration of Access, Trunk, Hybrid		
Dort Aggregation	LACP dynamic aggregation, Static aggregation		
Port Aggregation	Max 3 aggregation groups and 8 ports per group		
Spanning Tree	RSTP (IEEE 802.1w)		
ERPS	ERPSv2		
Multicast	Multicast VLAN, User quick exit mechanism, IGMP Snooping v1/v2		
Port Mirroring	Bidirectional data mirroring based on port		
	802.1p/ DSCP priority mapping, Diff-Serv QoS		
0.00	Queue scheduling algorithm (SP, WRR, WFQ)		
QoS	Flow-based rate limiting, Flow-based packet filtering		
	Flow-based based redirection, 8*Output queues of each port		
ACL	Port-based and VLAN-delivered ACL		
AUL	The L2-L4 packet filtering function can match the first 80 bytes of the packet		



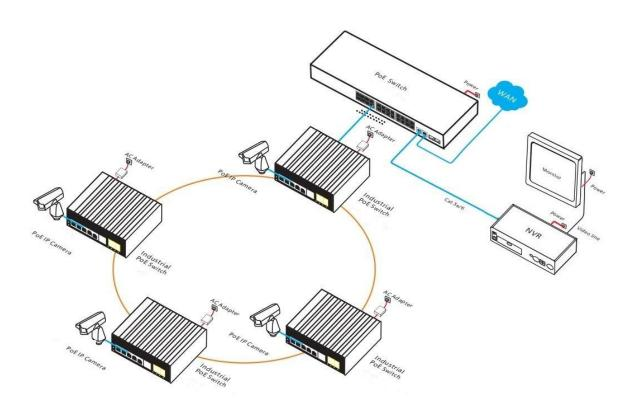
www	onvcoi	m com

	and provide information based on source MAC address, destination MAC
	address, source IP address, destination IP address, IP protocol type,
	TCP/UDP port, TCP/UDP port range to define the ACL.
	Port isolation, Port broadcast message suppression
Cooumity	Port-based and Mac-based IEEE802.1X certification
Security	User hierarchical management and password protection
	AAA&RADIUS certification, IP source address protection
DHCP	DHCP Client, DHCP Snooping
	Web network management (https), Ping detection
	ONV-NMS platform cluster management (LLDP+SNMP)
Managanant	One click recovery, View CPU real-time utilization status
Management	Link Layer Discovery Protocol (LLDP), System work log
	Console/ Telnet and CLI configuration, SNMP V1/V2/V3
	NTP clock, HTTP file upload and download management
	Web browser: Mozilla Firefox 2.5 or higher, Google Chrome V42 or higher,
	Cat5 and above Ethernet cable
System	TCP/IP, network adapter, and network operating system (such as Microsoft
	Windows, Linux, Mac OS X) installed on each computer in the network Cat5
	and above Ethernet cable

DIMENSION



APPLICATION



ORDERING INFORMATION

Model	Description	Recommended Power Supply
ONV-IPS33006PFM	L2+ managed industrial PoE fiber switch with 4*10/100/1000M RJ45 ports and 2*100/1000M uplink SFP fiber ports. Port 1-4 can support IEEE 802.3 af/at PoE standard. It can support dual DC redundant power input and DIN rail mounting.	60W/120W

Note: The optical module and power supply are not included and need to be purchased.

PACKING LIST

	Content	Qty	Unit
	6-port Gigabit managed industrial PoE switch	1	Set
Packing List	RJ45-DB9 Adapter Cable	1	PC
	User Guide	1	PC
	Warranty Card and Certificate of Conformity	1	PC

OPTICAL MODULE

Product	Model	Description	Unit
4.050	2630-G	Industrial SFP optical module, 1.25G multi-mode dual fiber 850nm, transmission distance: 550m, LC interface, supports DDM function and hot plugging.	PC
1.25G Optical Module	2632-G	Industrial SFP optical module, 1.25G single-mode dual fiber 1310nm, transmission distance: 20km, LC interface, supports DDM function and hot plugging.	PC
	2612-T-G	Industrial SFP optical module, 1.25G single-mode single fiber TX1310nm/ RX1550nm, transmission distance: 20km, LC	PC

		interface, supports DDM function and hot plugging.	
		Industrial SFP optical module, 1.25G single-mode single fiber	
	2613-R-G	TX1550nm/ RX1310nm, transmission distance: 20km, LC	PC
		interface, supports DDM function and hot plugging.	
		Industrial SFP optical module, 1.25G single-mode single fiber	
	2612-T-SC-G	TX1310nm/ RX1550nm, transmission distance: 20km, SC	PC
		interface, supports DDM function and hot plugging.	
		Industrial SFP optical module, 1.25G single-mode single fiber	
	2613-R-SC-G	TX1550nm/ RX1310nm, transmission distance: 20km, SC	PC
		interface, supports DDM function and hot plugging.	
Power	2633	1.25G SFP optical module transfers to 10/100/1000M RJ45 port.	PC
Module	2000	1.200 of 1 optical module transfers to 10/100/1000M No40 port.	10

www.onvcom.com

POWER SUPPLY

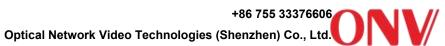
Product	Model	Description	Unit
60W DIN Rail Industrial Power Supply	GWS-DP60-48	DIN Rai 60W single set of output power supply Input Voltage: AC100V~240V 50-60Hz, 1.0A Output Voltage: DC48V, 1.25A Operation Temperature:-40℃ to +70℃	PC
120W DIN Rail Industrial Power Supply	GWS-DP120-48	DIN Rail 120W single set of output power supply Input Voltage: AC100V~240V 50-60Hz, 2.3A Output Voltage: DC48V, 2.5A Operation Temperature: -40℃ to +70℃	PC

CONTACT US

ONV Optical Network Video Technologies (Shenzhen) Co., Ltd.

Tel: 0086-755-33376606

Fax: 0086-755-33376608



WeChat: ONV-PoE-IoT

Email: onv@onv.com.cn

Skype: onv@onv.com.cn

Website: www.onvcom.com

Headquarter Address: Room 1003, Block D, Terra Building, Futian District, Shenzhen

Factory Address: Building B3, Galaxy Artificial Intelligence Industrial Park, No. 333,

Zhongkai 6th Road, Chenjiang Street, Zhongkai High-tech Zone, Huizhou