Product Datasheet

10-port Gigabit Managed Industrial PoE Switch

(ONV-IPS33010PFM)



OVERVIEW

The ONV-IPS33010PFM is a Gigabit managed industrial PoE switch independently developed by ONV. It has 8*10/100/1000M adaptive RJ45 ports and 2*100/1000M uplink SFP fiber ports. Port 1-8 can support IEEE 802.3 af/at PoE standard and single-port PoE power up to 30W. As a PoE power supply device, it can automatically detect and recognize the power-receiving equipment that meets the standard and supply power through the network cable. It can supply power to PoE terminal equipment such as wireless AP, IP cameras, VoIP phones, and industrial sensors through a network cable, and meet the network environment that needs a high-density PoE power supply. It is suitable for intelligent transportation, rail transit, electric power, mining, metallurgy, and green energy, industrial scenes such as construction setting up a cost-effective and stable communication network.

The ONV-IPS33010PFM has L2+ network management functions. It can support IPV4

management and static routing forwarding, complete security protection mechanisms, complete ACL/ QoS policies, and rich VLAN functions, making it easy to manage and maintain. Supports multiple network redundancy protocols RSTP (<50ms) to improve link backup and network reliability. When a one-way network fails, communication can be quickly restored to ensure uninterrupted communication of important transmissions. According to application needs, PoE power supply management, port flow control, VLAN division, QoS, and other application service configurations can be performed through network management methods such as Web, CLI, SNMP, and Telnet.

FEATURE

Gigabit access

- Support non-blocking wire-speed forwarding.
- ♦ Support full-duplex based on IEEE 802.3x and half-duplex based on Backpressure.
- Support Gigabit RJ45 port and SFP port combination, which enables users to flexibly build networking to meet the needs of various scenarios.

■ Smart PoE power supply

- Comply with IEEE 802.3 af/at PoE power supply standard, automatically identify PoE equipment for power supply.
- Support PoE network management function, port power status viewing, etc. through network management configuration.
- 8*10/100/1000Base-T RJ45 ports support PoE power, meeting the PoE power
 requirements of security monitoring, industrial automation systems, wireless coverage,
 and other scenarios.

Strong business processing capability

- ♦ Support IEEE 802.1Q VLAN.
- Ring network RSTP spanning tree protocol eliminates layer 2 loops and realizes link backup.
- ♦ Support IGMP Snooping V1/V2 to meet the needs of multi-terminal high-definition



video surveillance and video conferencing access.

- ♦ Support QoS, three priority modes based on port, 802.1P-based and DSCP-based, and four queue scheduling algorithms: SP, WRR, and WFQ.
- Static aggregation and dynamic aggregation effectively increase link bandwidth, achieve load balancing, and link backup, and improve link reliability.
- Support ACL to filter data packets by configuring matching rules, processing operations, and time permissions to provide flexible security access control strategies.

Security

- Port isolation and storm control.
- 802.1X authentication provides authentication functions for LAN computers and
 controls the authorization status of controlled ports according to the authentication
 results.

Stable and reliable

- ♦ CCC, CE, FCC, RoHS.
- The user-friendly pane can show the device status through the LED indicator of PWR, SYS, Link, L/A, and PoE.
- ♦ Low power consumption, aluminum alloy housing, and excellent heat dissipation to ensure the stable operation of the switch.

■ Easy O&M management

- ◇ CPU monitoring, memory monitoring, and Ping detection.
- System logs and port traffic statistics facilitate network optimization and transformation.
- ♦ LLDP facilitates the network management system to query and determine the communication status of the link.
- Web network management, CLI (Console, Telnet), SNMP (V1/V2/V3), Telnet, and other diversified management and maintenance methods.



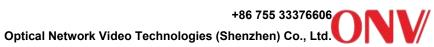
TECHNICAL SPECIFICATION

Model	ONV-IPS33010PFM			
Interface Characteristics				
	1*RS232 Console port (115200,N,8,1)			
E: 15 (8*10/100/1000Base-T PoE ports (Data/ Power)			
Fixed Port	2*100/1000Base-X uplink SFP fiber ports (Data)			
	2 sets V+, V- redundant DC power port (5P industrial Phoenix terminal)			
Ethernet Port	Port 1-8 can support 10/100/1000Base-T auto-sensing, full/ half duplex MDI/			
Ellernet Port	MDI-X self-adaption			
	10BASE-T: Cat3,4,5 UTP (≤100 meters)			
Twisted Pair Transmission	100BASE-TX: Cat5 or later UTP (≤100 meters)			
	1000BASE-T: Cat5e or later UTP (≤100 meters)			
Ontinal Fiber Part	Default no include optical modules (optional single-mode/ multi-mode, single			
Optical Fiber Port	fiber/ dual fiber optical module. LC)			
Ontinal Cable/Distance	Multi-mode: 850nm/ 0-550m, Single-mode: 1310nm/ 0-40km, 1550nm/			
Optical Cable/ Distance	0-120km.			
Chip Parameter				
Network Management	L2+			
Туре	LZŦ			
Notice of Dratacel	IEEE 802.3 10BASE-T, IEEE 802.3i 10Base-T, IEEE 802.3u 100Base-TX,			
Network Protocol	IEEE 802.3ab 1000Base-T, IEEE 802.3z 1000Base-X, IEEE 802.3x			
Forwarding Mode	Store and Forward (Full Wire Speed)			
Switching Capacity	20Gbps (non-blocking)			
Forwarding Rate@64byte	14.88Mpps			
CPU(Hz)	500M			
DRAM	1G			
Flash	128M			
MAC	8K			

Buffer Memory	4.1M				
LED Indicator	Power: PWR (Yellow), System: SYS (Yellow), Network: Link (Yellow), Fiber				
LED Indicator	port: L/A (Green), PoE: PoE (Green)				
PoE& Power Supply					
PoE Port	Port 1-8				
PoE Managament	Port PoE working status display, Port PoE output power distribution, PoE on/off,				
PoE Management	af/at power distribution				
Power Supply Pin	1/2(+) 3/6(-)				
Max Power Per Port	30W, IEEE 802.3 af/at				
Power Consumption	Standby<6W, Full load af<120W, at<240W				
Input Voltage/ Interface	DC48-57V, 5P industrial phoenix terminal, support anti-reverse protection.				
Power Supply	No, optional 48V/120W or 48V/240W industrial power supply				
Physical Parameter					
Operation Temp/ Humidity	-40°C~+75°C, 5%~90% RH Non condensing				
Storage Temp/ Humidity	-40°C~+85°C, 5%~95% RH Non condensing				
Dimension (L*W*H)	145*134.5*47mm				
Net /Gross Weight	0.85kg/ 1.1kg				
Installation	Desktop, 35mm DIN Rail				
Certification & Warranty					
	IEC61000-4-3 (RS):10V/m (80~1000MHz)				
	FCC Part 15/CISPR22 (EN55022): Class A				
	IEC61000-6-2 (Common Industrial Standard)				
	IEC61000-4-9 (Pulsed magnet field): 1000A/m				
Lightning Protection	IEC61000-4-10 (Damped oscillation): 30A/m 1MHz				
Lightning i Totooton	IEC61000-4-12/18 (Shockwave): CM2.5kV, DM 1kV				
	Protection level: IP40, Lightning protection: 6KV 8/20us				
	IEC61000-4-4(EFT): Power cable: ±4kV, data cable: ±2kV				
	IEC61000-4-16 (Common-mode transmission): 30V, 300V, 1s				
	IEC61000-4-2 (ESD): ±8kV contact discharge, ±15kV air discharge				

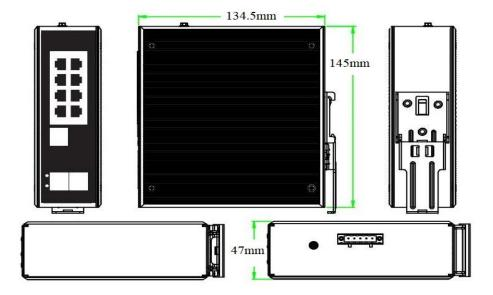
Notwork Management Feeture		
Warranty	5 years, lifelong maintenance.	
Certification	CE mark, commercial, CE/LVD EN62368-1, FCC Part 15 Class A, RoHS	
Mechanical Properties	(Free Fall)	
	IEC60068-2-6 (Anti Vibration), IEC60068-2-27 (Anti Shock), IEC60068-2-32	
	IEC61000-4-8 (Power frequency magnetic field): 100A/m, 1000A/m, 1s-3s	
	IEC61000-4-5(Surge): Power cable: CM±4kV/ DM±2kV, data cable: ±4kV	
	IEC61000-4-6 (Radio frequency transmission): 10V(150kHz~80MHz)	

Network Management Feature				
	IEEE802.3x flow control (Full duplex)			
	Broadcast storm suppression based on port rate			
Interface	Port real-time traffic management (Flow Interval)			
	Limit the rate of packet traffic on incoming and outgoing ports, mini granularity			
	is 16Kbps and max is 1Gbps			
L3 Feature	IPV4 static route/ default route			
V/I ANI	Port-based VLAN (4K), VLAN based on the protocol			
VLAN	IEEE802.1q, Port configuration of Access, Trunk, Hybrid			
	LACP dynamic aggregation, Static aggregation, Max 5 aggregation groups and			
Port Aggregation	8 ports per group			
Spanning Tree	RSTP (IEEE 802.1w)			
ERPS	ERPSv2			
Multicast	Multicast VLAN, User quick exit mechanism, IGMP Snooping v1/v2			
Port Mirroring	Bidirectional data mirroring based on port			
	802.1p/ DSCP priority mapping, Diff-Serv QoS			
0-0	Queue scheduling algorithm (SP, WRR, WFQ)			
QoS	Flow-based rate limiting, Flow-based packet filtering			
	Flow-based based redirection, 8*Output queues of each port			
	Port-based and VLAN-delivered ACL			
ACL	The L2-L4 packet filtering function can match the first 80 bytes of the packet			
	and provide information based on source MAC address, destination MAC			

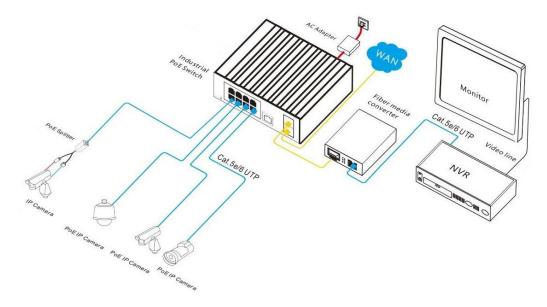


	address, source IP address, destination IP address, IP protocol type, TCP/UDP			
	port, TCP/UDP port range to define the ACL.			
	Port isolation, Port broadcast message suppression			
Committee	Port-based and Mac-based IEEE802.1X certification			
Security	User hierarchical management and password protection			
	AAA&RADIUS certification, IP source address protection			
DHCP	DHCP Client, DHCP Snooping			
	Web network management (https), Ping detection			
	ONV-NMS platform cluster management (LLDP+SNMP)			
	One click recovery, View CPU real-time utilization status			
Management	Link Layer Discovery Protocol (LLDP), System work log			
	Console/ Telnet and CLI configuration, SNMP V1/V2/V3			
	NTP clock, HTTP file upload and download management			
	Web browser: Mozilla Firefox 2.5 or higher, Google Chrome V42 or higher, Cat5			
	and above Ethernet cable			
System	TCP/IP, network adapter, and network operating system (such as Microsoft			
	Windows, Linux, Mac OS X) installed on each computer in the network Cat5			
	and above Ethernet cable			

DIMENSION



APPLICATION



ORDERING INFORMATION

Model	Description	Recommended Power Supply	
	L2+ managed industrial PoE fiber switch with		
ONV-IPS33010PFM	8*10/100/1000M RJ45 ports and 2*100/1000M	40004//04044	
	uplink SFP fiber ports. Port 1-8 can support IEEE 802.3 af/at PoE standard. It can support dual DC	120W/240W	
	redundant power input and DIN rail mounting.		
Note: The optical module and power supply are not included and need to be purchased.			

PACKING LIST

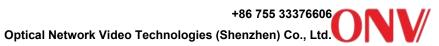
	Content		Unit
	10-port Gigabit managed industrial PoE switch	1	Set
Packing List	RJ45-DB9 Adapter Cable	1	PC
	User Guide	1	PC
	Warranty Card and Certificate of Conformity	1	PC

OPTICAL MODULE

Product	Model	Description	Unit
		Industrial SFP optical module, 1.25G multi-mode dual fiber	
	2630-G	850nm, transmission distance: 550m, LC interface, supports	PC
		DDM function and hot plugging.	
		Industrial SFP optical module, 1.25G single-mode dual fiber	
	2632-G	1310nm, transmission distance: 20km, LC interface, supports	PC
		DDM function and hot plugging.	
		Industrial SFP optical module, 1.25G single-mode single fiber	
4.050	2612-T-G	TX1310nm/ RX1550nm, transmission distance: 20km, LC	PC
1.25G		interface, supports DDM function and hot plugging.	
Optical Module	2613-R-G	Industrial SFP optical module, 1.25G single-mode single fiber	
Module		TX1550nm/ RX1310nm, transmission distance: 20km, LC	PC
		interface, supports DDM function and hot plugging.	
		Industrial SFP optical module, 1.25G single-mode single fiber	
	2612-T-SC-G	TX1310nm /RX1550nm, transmission distance: 20km, SC	PC
		interface, supports DDM function and hot plugging.	
		Industrial SFP optical module, 1.25G single-mode single fiber	
	2613-R-SC-G	TX1550nm/ RX1310nm, transmission distance: 20km, SC	PC
		interface, supports DDM function and hot plugging.	

POWER SUPPLY

Product	Model	Description	Unit
120W DIN Rail Industrial Power Supply	GWS-DP120-48	DIN Rail 120W single set of output power supply Input Voltage: AC100V~240V 50-60Hz, 2.3A Output Voltage: DC48V, 2.5A Operation Temperature: -40°C to +70°C	PC



240W DIN Rail Industrial Power Supply	GWS-DP240-48	DIN Rail 240W single set of output power supply	
		Input Voltage: AC100V~240V 50-60Hz, 3.0A	PC
		Output Voltage:DC48V, 5.0A	PC
		Operation Temperature: -40℃ to +70℃	

CONTACT US

ONV Optical Network Video Technologies (Shenzhen) Co., Ltd.

Tel: 0086-755-33376606

Fax: 0086-755-33376608

Email:onv@onv.com.cn

Skype: onv@onv.com.cn

WeChat ID: ONV-PoE-IoT

Website: www.onvcom.com

Headquarter Address: Room 1003, Block D, Terra Building, Futian District, Shenzhen

Factory Address: Building B3, Galaxy Artificial Intelligence Industrial Park, No. 333,

Zhongkai 6th Road, Chenjiang Street, Zhongkai High-tech Zone, Huizhou

