Product Datasheet

16-port 10G Uplink Managed Industrial PoE Switch

(ONV-IPS36168PFM)



OVERVIEW

The ONV-IPS36168PFM is a 10G uplink managed industrial PoE switch independently developed by ONV. It has 12*10/100/1000Base-T adaptive RJ45 ports and 4*1/10G uplink SFP+ fiber ports. Port 1-8 can support IEEE 802.3 af/at PoE standard and the single-port PoE power up to 30W. As a PoE power supply device, it can automatically detect and recognize power-receiving devices that meet the standard and supply power through the network cable. It can supply power to PoE terminal equipment such as wireless AP, IP camera, VoIP, and industrial sensors through the network cable. It also meets the network environment that needs a high-density PoE power supply. It is suitable for intelligent transportation, rail transit, power industry, mining, petroleum, and industrial scenes such as shipping, metallurgy, and green energy construction forming a cost-effective, stable, and reliable communication network.

The ONV-IPS36168PFM has L2+ network management functions, supports IPV4/ IPV6 management, static routing full-line speed forwarding, complete security protection +86 755 33376606

mechanism, perfect ACL/QoS strategy, and rich VLAN functions for easy management and maintenance. It has leading ring network technology, supports a variety of industrial-grade redundant ring network protocols, and all ports can form rings. It supports chain, star, double star, ring, tangent ring, intersecting ring, coupled ring, and the ring network recovery time within 20ms. It has high reliability, high security, and high manageability to ensure reliable transmission of key data. It supports remote management and cooperates with the ONV-NMS network management platform for cluster management to achieve full-process blind spot network management.

FEATURE

■ Gigabit port, uplink 1/10G SFP+ fiber port

- Support non-blocking wire-speed forwarding.
- Support full-duplex based on IEEE802.3x and half-duplex based on Backpressure.
- ♦ Support Gigabit RJ45 port and uplink 1/10G SFP+ fiber port combination, which enables users to flexibly build networking to meet the needs of various scenarios.

■ Smart PoE power supply

- ◇ PoE network management, realize PoE port power allocation, priority setting, port power status viewing, time scheduling, etc.
- ◇ Comply with IEEE 802.3 af/at PoE standard, automatically identify PoE devices for power supply, and not damage non-PoE devices.
- 8*10/100/1000Base-T RJ45 ports support PoE power, meeting the PoE power
 requirements of security monitoring, industrial automation systems, wireless coverage
 and other scenarios.

Security

- ◇ Port isolation and storm control.
- ♦ IP+MAC+port+VLAN quadruple flexible combination binding function.
- 802.1X authentication provides authentication functions for LAN computers and controls the authorization status of controlled ports according to the authentication



results.

Strong business processing capability

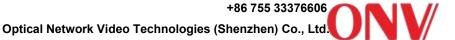
- ♦ Support industrial ERPS ring network and STP/ RSTP/ MSTP to eliminate layer 2 loops and realize link backup.
- Support IEEE802.1Q VLAN, Users can flexibly divide VLAN, Voice VLAN, and QinQ configuration according to their needs.
- Support static and dynamic aggregation to effectively increase link bandwidth, realize load balancing, link backup, and improve link reliability.
- Support QoS, port-based, 802.1P-based, and DSCP-based three priority modes and four queue scheduling algorithms: Equ, SP, WRR, and SP+WRR.
- Support ACL to filter data packets by configuring matching rule processing operations and time permissions, and provide flexible security access control policies.
- ♦ Support IGMP V1/V2/V3 multicast protocol, IGMP Snooping meets multi-terminal high-definition video surveillance and video conference access requirements.

■ Stable and reliable

- ♦ CCC, CE, FCC, RoHS.
- ♦ The user-friendly panel can show the device status through the LED indicator of PWR, Link, and PoE.
- Low power consumption, aluminum alloy housing, and excellent heat dissipation to ensure the stable operation of the switch.

■ Easy O&M management

- Support CPU monitoring, memory monitoring, Ping detection, and cable length detection.
- ♦ HTTPS, SSLV3, SSHV1/V2, and other encryption methods are more secure in management.
- ♦ RMON, system log, and port traffic statistics are convenient for network optimization and transformation.



- ♦ LLDP is convenient for the network management system to query and judge the communication status of the link.
- ♦ Support diverse management and maintenance methods such as Web network management, CLI command line (Console, Telnet), SNMP (V1/V2/V3), Telnet, etc.

TECHNICAL SPECIFICATION

Model	ONV-IPS36168PFM	
Interface Characteristics		
	Power off alarm switch (FAULT)	
	4*1/10G uplink SFP+ fiber ports (Data)	
Fixed Port	4*10/100/1000Base-T RJ45 ports (Data)	
	8*10/100/1000Base-T PoE ports (Data/ Power)	
	2 set V+, V- redundant DC power ports (6P industrial Phoenix terminal)	
Ethernet Port	Port 1-12 can support 10/100/1000Base-T auto-sensing, full/ half duplex	
Ethernet Fort	MDI/ MDI-X self-adaption	
	10BASE-T: Cat3,4,5 UTP (≤100 meters)	
Twisted Pair Transmission	100BASE-TX: Cat5 or later UTP (≤100 meters)	
	1000BASE-T: Cat5e or later UTP (≤100 meters)	
Optical Fiber Port	1/10G SFP+ optical fiber ports, default no include optical module (optional	
Optical Fiber Fort	single-mode/ multi-mode, single fiber/ dual fiber optical module. LC)	
Optical Fiber Port	Turbo overclocking 2.5G optical module expansion and ring network	
Expansion	Turbo overclockling 2.50 optical module expansion and mig network	
Optical Cable/ Distance	Multi-mode: 850nm/ 0-550m, 0-300m(10G), Single-mode: 1310nm/	
Optical Cable/ Distance	0-40km, 1550nm/ 0-120km.	
Chip Parameter		
Network Management	L2+	
Туре	LZ '	
Network Protocol	IEEE 802.3 10BASE-T, IEEE 802.3i 10Base-T, IEEE 802.3u 100Base-TX,	

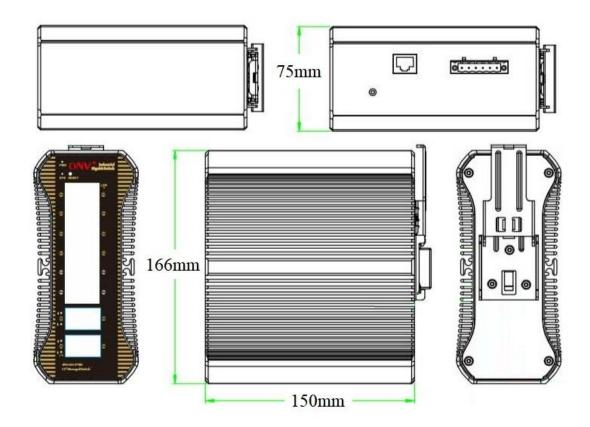
	IEEE 802.3z 1000Base-X, IEEE 802.3ab 1000Base-T, IEEE 802.3ae		
	10GBase-SR/LR, IEEE 802.3x		
Forwarding Mode	Store and Forward (Full wire speed)		
Switching Capacity	176Gbps (non-blocking)		
Forwarding Rate@64byte	77.38Mpps		
CPU	500MHz		
DRAM	2G		
FLASH	128M		
MAC	32K		
Buffer Memory	32M		
Jumbo Frame	9.6K		
LED Indicator	System: SYS (Green), PoE: PoE (Green), Network: Link (Yellow), Fiber		
LED Indicator	Port: L/A (Green)		
Reset Switch	Yes		
PoE& Power Supply			
PoE Port	Port 1-8		
	PoE power supply total power limit configuration		
DoE Management	Power delay start, PoE work, and time scheduling		
PoE Management	Port PoE working status display, Port PoE output priority configuration		
	Port PoE output power distribution, PoE on/off, af/at power distribution		
Power Supply Pin	1/2 (+) 3/6 (-)		
Max Power Per Port	30W, IEEE 802.3 af/at		
Power Consumption	Standby<15W, Full load af<120W, at<240W		
Input Voltage/ Interface	DC48-57V, 6P industrial Phoenix terminal, support anti-reverse protection.		
Power Supply	No, optional 48V/120W or 48V/240W industrial power supply		
Physical Parameter			
Operation Temp/ Humidity	-40~+80°C, 5%~90% RH Non condensing		
Storage Temp/ Humidity	-40~+85°C, 5%~95% RH Non condensing		
Dimension (L*W*H)	166*150*75mm		

Net /Gross Weight	1.8kg/ 2.1kg	
Installation	Desktop, 35mm DIN Rail	
Certification& Warranty		
	IEC61000-4-3 (RS):10V/m (80~1000MHz)	
	FCC Part 15/CISPR22 (EN55022): Class A	
	IEC61000-6-2 (Common Industrial Standard)	
	IEC61000-4-9 (Pulsed magnet field): 1000A/m	
	IEC61000-4-10 (Damped oscillation): 30A/m 1MHz	
	IEC61000-4-12/18 (Shockwave): CM 2.5kV, DM 1kV	
Lightning Protection	Protection level: IP40, Lightning protection: 6KV 8/20us	
	IEC61000-4-4(EFT): Power cable: ±4kV, data cable: ±2kV	
	IEC61000-4-16 (Common-mode transmission): 30V, 300V, 1s	
	IEC61000-4-2 (ESD): ±8kV contact discharge, ±15kV air discharge	
	IEC61000-4-6 (Radio frequency transmission): 10V(150kHz~80MHz)	
	IEC61000-4-8 (Power frequency magnetic field): 100A/m, 1000A/m, 1s-3s	
	IEC61000-4-5 (Surge): Power cable: CM±4kV/ DM±2kV, data cable: ±4kV	
Mechanical Properties	IEC60068-2-6 (Anti Vibration), IEC60068-2-27 (Anti Shock),IEC60068-2-32	
Medianical i roperties	(Free Fall)	
Certification	CE mark, commercial, CE/LVD EN62368-1, FCC Part 15 Class A, RoHS	
Warranty	5 years, lifelong maintenance.	
Network Management Fea	iture	
	Port green Ethernet Energy-saving setting	
	Broadcast storm control based on port speed	
Interface	Port temperature protection setting, IEEE 802.3x flow control (Full-duplex)	
	The speed limit of the message flow in the access port, mini particle size is	
	64Kbps.	
	ARP protocol max 1024 entries	
L3 Feature	Static routing/ default routing max 128 entries	
	L2+ network management, IPV4/IPV6 dual stack management	

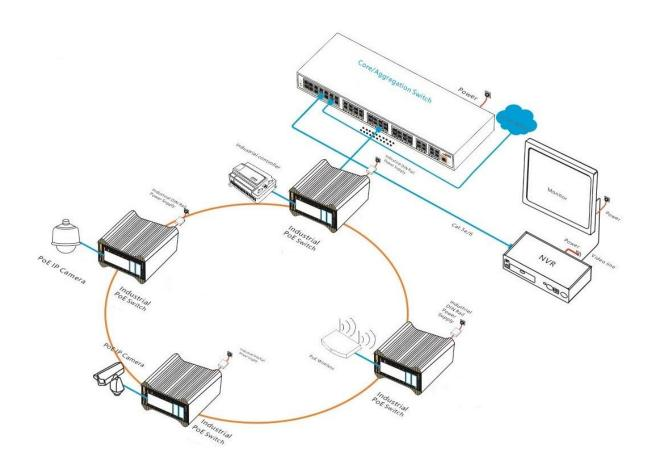
	L3 routing and forwarding, and communication between different network
	segments and different VLAN
VLAN	Access, Trunk, and Hybrid port configurations
	Port-based VLAN (4K), IEEE802.1q, QinQ configuration
	Voice VLAN, Protocol-based VLAN, MAC address-based VLAN
Port Aggregation	LACP, Static aggregation, Max 8 aggregation groups and 8 ports per
Fort Aggregation	group.
Spanning Tree	STP (IEEE802.1d), RSTP (IEEE802.1w), MSTP (IEEE802.1s)
Ping Notwork Protocol	G.8032 (ERPS), Recovery time less than 20ms. 250 Ring at most, Max 250
Ring Network Protocol	devices per ring.
Multicast	MLD Snooping, Multicast VLAN, IGMP Snooping v1/v2/v3, Max 1024
Multicast	multicast groups, Fast log out
Port Mirroring	Bidirectional data mirroring based on port
	Flow-based redirection, Flow-based rate limiting
QoS	Flow-based packet filtering, Priority Mark/Remark
QuS	8*Output queues of each port, 802.1p/ DSCP priority mapping
	Queue Scheduling Algorithm (SP, WRR, SP+WRR), Diff-Serv QoS
	Port-based Issuing ACL, ACL based on port and VLAN
ACL	L2 to L4 packet filtering, matching first 80 bytes message. Provide ACL
ACL	based on MAC, Destination MAC address, IP Source, Destination IP, IP
	Protocol Type, TCP/UDP Port, TCP/UDP Port Range, and VLAN, etc.
	SSH 2.0, SSL, Port isolation, ARP message speed limit
	User hierarchical management and password protection
Security	AAA& RADIUS& TACACS+ certification, MAC learning limit
Occurry	IEEE802.1X & MAC address authentication, ARP inspection
	Broadcast storm control, Backup for host datum, Mac black holes
	IP-MAC-VLAN-Port binding, Anti-DoS attack, IP source protection
DHCP	DHCP Client, DHCP Snooping, DHCP Server, DHCP Relay
Management	CPU real-time utilization status view, SNMP V1/V2/V3

	ONV-NMS platform cluster management (LLDP+SNMP)
	Console/ AUX Modem/ Telnet/ SSH2.0, CLI configuration
	Cable length status detection, NTP clock, One-key recovery, LLDP
	FTP, TFTP, Xmodem, SFTP file upload and download management
	Ping detection, System work log, Web network management (HTTPS)
	Web browser: Mozilla Firefox 2.5 or higher, Google Chrome V42 or higher,
	Cat5 and above Ethernet cable
System	TCP/IP, network adapter, and network operating system (such as Microsoft
	Windows, Linux, Mac OS X) installed on each computer in the network
	Cat5 and above Ethernet cable

DIMENSION



APPLICATION



ORDERING INFORMATION

Model	Description	Recommended Power Supply
ONV-IPS36168PFM	L2+ managed industrial PoE switch with 4*1/10G uplink SFP+ fiber ports and 12*10/100/1000M RJ45 ports. Port 1-8 can support IEEE 802.3 af/at PoE standard. It can	120W/240W
014V-11 030 1001 1 W	support dual DC redundant power input and DIN rail mounting.	12000/24000

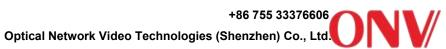
Note: The optical module and power supply are not included. need to be purchased separately.

PACKING LIST

Packing List	Content	Qty	Unit
	16-port 10G uplink managed industrial PoE switch	1	Set
	RJ45-DB9 Adapter Cable	1	PC
	User Guide	1	PC
	Warranty Card and Certificate of Conformity	1	PC

OPTICAL MODULE

Product	Model	Description	Unit
	2630-G	Industrial SFP optical module, 1.25G multi-mode dual fiber 850nm, transmission distance: 550m, LC interface, supports DDM function and hot plugging.	PC
	2632-G	Industrial SFP optical module, 1.25G single-mode dual fiber 1310nm, transmission distance: 20km, LC interface, supports DDM function and hot plugging.	PC
	2612-T-G	Industrial SFP optical module, 1.25G single-mode single fiber TX1310nm/ RX1550nm, transmission distance: 20km, LC interface, supports DDM function and hot plugging.	PC
	2613-R-G	Industrial SFP optical module, 1.25G single-mode single fiber TX1550nm/ RX1310nm, transmission distance: 20km, LC interface, supports DDM function and hot plugging.	PC
	2612-T-G-SC	Industrial SFP optical module, 1.25G single-mode single fiber TX1310nm/ RX1550nm, transmission distance: 20km, SC interface, supports DDM function and hot plugging.	PC
	2613-R-G-SC	Industrial SFP optical module, 1.25G single-mode single fiber TX1550nm/ RX1310nm, transmission distance: 20km, SC interface, supports DDM function and hot plugging.	PC



6630-G	Industrial SFP+ optical module, 10G multi-mode dual fiber 850nm, transmission distance: 300m, LC interface, supports DDM function and hot plugging.	PC	
10G Optical	7832-G	Industrial SFP+ optical module, 10G single-mode dual fiber 1310nm, transmission distance: 20km, LC interface, supports DDM function and hot plugging.	PC
Module	7832-33-G	Industrial SFP+ optical module, 10G single-mode single fiber TX1330nm/ RX1270nm, transmission distance: 20km, LC interface, supports DDM function and hot plugging.	PC
	7832-27-G	Industrial SFP+ optical module, 10G single-mode single fiber TX1270nm/ RX1330nm, transmission distance: 20km, LC interface, supports DDM function and hot plugging.	PC

www.onvcom.com

POWER SUPPLY

Product	Model	Description	Unit
120W DIN Rail Industrial Power Supply	GWS-DP120-48	DIN Rail 120W single set of output power supply Input Voltage: AC100V~240V 50-60Hz, 2.3A Output Voltage: DC48V, 2.5A Operation Temperature: -40℃ to +70℃	PC
240W DIN Rail Industrial Power Supply	GWS-DP240-48	DIN Rail 240W single set of output power supply Input Voltage: AC100V~240V 50-60Hz, 3.0A Output Voltage: DC48V, 5.0A Operation Temperature: -40 °C to +70 °C	PC

RELATED PRODUCT

Model	Description	
ONV-IPS33168PFM-4GF	L2+ managed industrial PoE switch with 12*10/100/1000M RJ45 ports	
	and 4*100/1000M uplink SFP fiber ports. Port 1-8 can support IEEE	



	802.3 af/at PoE standard. It can support dual DC redundant power input
	and DIN rail mounting.
	L2+ managed industrial PoE switch with 12*10/100/1000M RJ45 ports
ONIV. ID000040DEM	and 8*100/1000M uplink SFP fiber ports and 4*1/10G uplink SFP+ fiber
ONV-IPS36248PFM	ports. Port 1-8 can support IEEE 802.3 af/at PoE standard. It can
	support dual DC redundant power input and DIN rail mounting.
ONV-IPS36248PFM-8G	L2+ managed industrial PoE switch with 20*10/100/1000M RJ45 ports
	and 4*1/10G uplink SFP+ fiber ports. Port 1-8 can support IEEE 802.3
	af/at PoE standard. It can support dual DC redundant power input and
	DIN rail mounting.

CONTACT US

ONV Optical Network Video Technologies (Shenzhen) Co., Ltd.

Tel: 0086-755-33376606

Fax: 0086-755-33376608

WeChat: ONV-PoE-IoT

Email: onv@onv.com.cn

Skype: onv@onv.com.cn

Website: www.onvcom.com

Headquarter Address: Room 1003, Block D, Terra Building, Futian District, Shenzhen

Factory Address: Building B3, Galaxy Artificial Intelligence Industrial Park, No. 333,

Zhongkai 6th Road, Chenjiang Street, Zhongkai High-tech Zone, Huizhou



www.onvcom.com