Product Datasheet

24-port 10G Uplink Managed Industrial PoE Switch

(ONV-IPS38248PFM-8G)



OVERVIEW

The ONV-IPS38248PFM-8G is a 10G uplink managed industrial PoE switch independently developed by ONV. It has 20*10/100/1000Base-T adaptive RJ45 ports and 4*1/10G uplink SFP+ fiber ports. Port 1-8 can support IEEE 802.3 af/at PoE standard and the single-port PoE power up to 30W. As a PoE power supply device, it can automatically detect and recognize power-receiving devices that meet the standard and supply power through the network cable. It can supply power to PoE terminal equipment such as wireless AP, IP camera, VoIP, and industrial sensors through the network cable. It also meets the network environment that needs a high-density PoE power supply. It is suitable for intelligent transportation, rail transit, power industry, mining, petroleum, and industrial scenes such as shipping, metallurgy, and green energy construction forming a cost-effective, stable, and reliable communication network.

The ONV-IPS38248PFM-8G has L3 network management functions, supports IPV4/ IPV6

management, dynamic routing full-line speed forwarding, complete security protection mechanism, perfect ACL/QoS strategy, and rich VLAN functions for easy management and maintenance. It has leading ring network technology, supports various industrial-grade redundant ring network protocols, and all ports can form rings. It supports chain, star, double star, ring, tangent ring, intersecting ring, coupled ring, and the ring network recovery time within 20ms. It has high reliability, security, and manageability to ensure reliable transmission of key data. It supports remote management and cooperates with the ONV-NMS network management platform for cluster management to achieve full-process blind spot network management.

FEATURE

■ Gigabit access, uplink 1/10G SFP+ fiber port

- ♦ Support non-blocking wire-speed forwarding.
- ♦ Support full-duplex based on IEEE 802.3x and half-duplex based on Backpressure.
- ♦ Support Gigabit RJ45 port and uplink 1/10G SFP+ fiber port combination, which enables users to flexibly build networking to meet the needs of various scenarios.

■ Smart PoE power supply

- ◇ PoE network management, realize PoE port power allocation, priority setting, port power status viewing, time scheduling, etc.
- Comply with IEEE 802.3 af/at PoE standard, automatically identify PoE devices for power supply, and not damage non-PoE devices.
- 8*10/100/1000Base-T RJ45 ports support PoE power, meeting the PoE power
 requirements of security monitoring, industrial automation systems, wireless coverage
 and other scenarios.

Security

- ♦ Port isolation and storm control.
- ♦ IP+MAC+port+VLAN quadruple flexible combination binding function.
- ♦ 802.1X authentication provides authentication functions for LAN computers and



controls the authorization status of controlled ports according to the authentication results.

Strong business processing capability

- Support ERPS ring network and STP/ RSTP/ MSTP to eliminate layer 2 loops and realize link backup.
- Support IEEE802.1Q VLAN, Users can flexibly divide VLAN, Voice VLAN, and QinQ configuration according to their needs.
- Support static and dynamic aggregation to effectively increase link bandwidth, realize load balancing, link backup, and improve link reliability.
- Support QoS, port-based, 802.1P-based, and DSCP-based three priority modes and four queue scheduling algorithms: Equ, SP, WRR, and SP+WRR.
- Support ACL to filter data packets by configuring matching rule processing operations and time permissions, and provide flexible security access control policies.
- ♦ Support IGMP V1/V2/V3 multicast protocol, IGMP Snooping meets multi-terminal high-definition video surveillance and video conference access requirements.

Stable and reliable

- ♦ CCC, CE, FCC, RoHS.
- ♦ The user-friendly panel can show the device status through the LED indicator of PWR, SYS, Link, L/A, and PoE.
- ♦ Low power consumption, aluminum alloy housing, and excellent heat dissipation to ensure the stable operation of the switch.

■ Easy O&M management

- Support CPU monitoring, memory monitoring, Ping detection, and cable length detection.
- ♦ HTTPS, SSLV3, SSHV1/V2, and other encryption methods are more secure in management.
- RMON, system log, and port traffic statistics are convenient for network optimization.

and transformation.

- ♦ LLDP is convenient for the network management system to query and judge the communication status of the link.
- ♦ Support diverse management and maintenance methods such as Web network management, CLI command line (Console, Telnet), SNMP (V1/V2/V3), Telnet, etc.

TECHNICAL SPECIFICATION

Model	ONV-IPS38248PFM-8G	
Interface Characteristics		
	Power off alarm switch port (FAULT)	
	1*Console RS232 port (115200, N, 8,1)	
Fixed Port	4*1/10G uplink SFP+ fiber ports (Data)	
Tixeu Foit	8*10/100/1000Base-T PoE ports (Data/ Power)	
	12*10/100/1000Base-T uplink RJ45 ports (Data)	
	2 set V+, V- redundant DC power ports (6P industrial Phoenix terminal)	
Ethernet Port	Port 1-20 can support 10/100/1000Base-T auto-sensing, full/ half duplex MDI/	
Ellerler Fort	MDI-X self-adaption	
	10BASE-T: Cat3,4,5 UTP (≤100 meters)	
Twisted Pair Transmission	100BASE-TX: Cat5 or later UTP (≤100 meters)	
	1000BASE-T: Cat5e or later UTP (≤100 meters)	
0.00	1/10G SFP+ optical fiber ports, default no include optical module (optional	
Optical Fiber Port	single-mode/ multi-mode, single fiber/ dual fiber optical module. LC)	
Ontical Cable/ Distance	Multi-mode: 850nm/ 0-550m, 0-300m(10G), Single-mode: 1310nm/ 0-40km,	
Optical Cable/ Distance	1550nm/ 0-120km.	
Chip Parameter		
Network Management		
Туре	L3	
Network Protocol	IEEE 802.3 10BASE-T, IEEE 802.3i 10Base-T, IEEE 802.3u 100Base-TX,	

	IEEE 802.3ab 1000Base-T, IEEE 802.3z 1000Base-X, IEEE 802.3ae		
	10GBase-LR/SR, IEEE 802.3x		
Forwarding Mode	Store and Forward (Full wire speed)		
Switching Capacity	176Gbps (non-blocking)		
Forwarding Rate@64byte	89.28Mpps		
CPU	500MHz		
DRAM	2G		
FLASH	128M		
MAC	32K		
Buffer Memory	32M		
Jumbo Frame	9.6K		
LED Indicator	Power: PWR (Green), System: SYS (Green), Network: Link (Yellow), Fiber		
LED indicator	Port: L/A (Green), PoE: PoE (Green)		
Reset Switch	Yes, press and hold the switch for 10 seconds and release it to restore the		
Reset Switch	factory settings		
PoE& Power Supply			
PoE Port	Port 1-8		
	PoE power supply total power limit configuration		
PoE Management	Power delay start, PoE work, and time scheduling		
TOL Management	Port PoE working status display, Port PoE output priority configuration		
	Port PoE output power distribution, PoE on/off, af/at power distribution		
Power Supply Pin	1/2(+) 3/6 (-)		
Max Power Per Port	30W, IEEE 802.3 af/at		
Power Consumption	Standby<15W, Full load af<120W, at<240W		
Input Voltage/ Interface	DC48-57V, 6P industrial Phoenix terminal, support anti-reverse protection.		
Power Supply	No, optional 48V/120W or 48V/240W industrial power supply		
Physical Parameter			
Operation Temp/ Humidity	-40~+80°C, 5%~90% RH non condensing		
Storage Temp/ Humidity	-40~+85°C, 5%~95% RH non condensing		

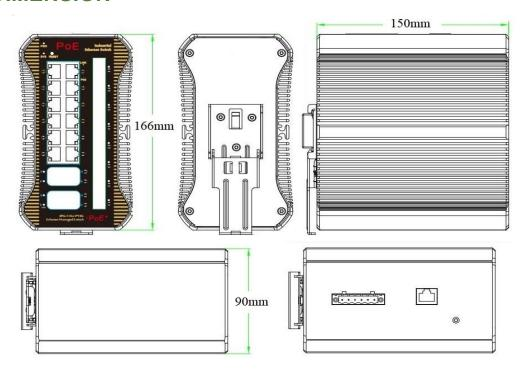
Dimension (L*W*H)	166*150*90mm	
Net /Gross Weight	2.1kg/ 2.3kg	
Installation	Desktop, 35mm DIN Rail	
Certification& Warranty		
	IEC61000-4-3 (RS):10V/m (80~1000MHz)	
	FCC Part 15/CISPR22 (EN55022): Class A	
	IEC61000-6-2 (Common Industrial Standard)	
	IEC61000-4-9 (Pulsed magnet field): 1000A/m	
	IEC61000-4-10 (Damped oscillation): 30A/m 1MHz	
	IEC61000-4-12/18 (Shockwave): CM 2.5kV, DM 1kV	
Lightning Protection	Protection level: IP40, Lightning protection: 6KV 8/20us	
	IEC61000-4-4(EFT): Power cable: ±4kV, data cable: ±2kV	
	IEC61000-4-16 (Common-mode transmission): 30V, 300V, 1s	
	IEC61000-4-2 (ESD): ±8kV contact discharge, ±15kV air discharge	
	IEC61000-4-6 (Radio frequency transmission): 10V(150kHz~80MHz)	
	IEC61000-4-8 (Power frequency magnetic field): 100A/m, 1000A/m, 1s-3s	
	IEC61000-4-5 (Surge): Power cable: CM±4kV/ DM±2kV, data cable: ±4kV	
Mechanical Properties	IEC60068-2-6 (Anti Vibration), IEC60068-2-27 (Anti Shock), IEC60068-2-32	
iviectianical Properties	(Free Fall)	
Certification	CE mark, commercial, CE/LVD EN62368-1, FCC Part 15 Class A, RoHS	
Warranty	5 years, lifelong maintenance.	
Network Management Fea	ture	
	Port green Ethernet Energy-saving setting	
Interface	Broadcast storm control based on port speed	
	Port temperature protection setting, IEEE 802.3x flow control (Full-duplex)	
	The speed limit of the message flow in the access port, mini particle size is	
	64Kbps.	
L3 Pouting	Pingv6, Telnetv6, TFTPv6, DNSv6, ICMPv6	
L3 Routing	IPV4/IPV6 VLANIE interface supports up to 128	

IPV4/IPV6 VLANIF interface supports up to 128

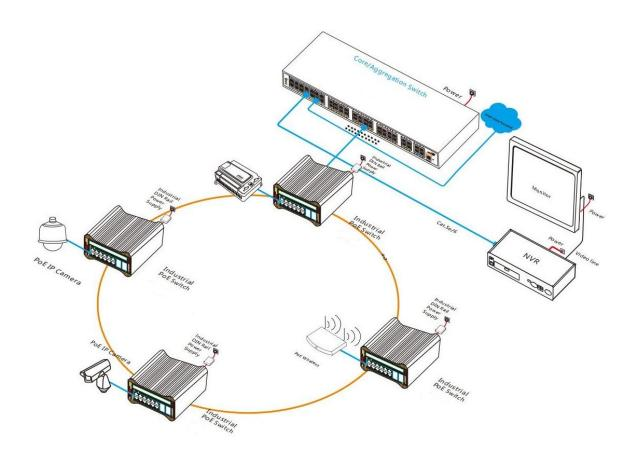
	IPV4 Equal Cost Routing, ARP protocol max 1000 entries		
	IPV4/IPV6 static route/ default route supports up to 128 entries		
	IPV4/IPV6 VRRP max group is 255, NG protocol max 1000 entries		
	L3 network management function, IPV4/IPV6 dual-stack management		
	IPV4 dynamic routing, RIPv1/v2, OSPFv2, BGP4+, 4000 routing entries		
	IPV6 dynamic routing OSPFv3, BGP+, RIPng, IPV6 management, 1000		
	routing entries		
	L3 routing and forwarding, support communication between different network		
	segments and different VLAN		
	Access, Trunk, and Hybrid port configurations		
VLAN	Port-based VLAN (4K), IEEE802.1q, QinQ configuration		
	Voice VLAN, Protocol-based VLAN, MAC address-based VLAN		
Port Aggregation	LACP, Static aggregation, Max 12 aggregation groups and 8 ports per group.		
Spanning Tree	STP (IEEE802.1d), RSTP (IEEE802.1w), MSTP (IEEE802.1s)		
Ding Naturals Protocol	G.8032 (ERPS), Recovery time less than 20ms. 250 Ring at most, Max 250		
Ring Network Protocol	devices per ring.		
Multicast	MLD Snooping, Multicast VLAN, IGMP Snooping v1/v2/v3, Max 1024		
Municast	multicast groups, Fast log out		
Port Mirroring	Bidirectional data mirroring based on port		
	Flow-based redirection, Flow-based rate limiting		
0.08	Flow-based packet filtering, Priority Mark/Remark		
QoS	8*Output queues of each port, 802.1p/ DSCP priority mapping		
	Queue Scheduling Algorithm (SP, WRR, SP+WRR), Diff-Serv QoS		
	Port-based Issuing ACL, ACL based on port and VLAN		
ACL	L2 to L4 packet filtering, matching first 80 bytes message. Provide ACL based		
/ IOL	on MAC, Destination MAC address, IP Source, Destination IP, IP Protocol		
	Type, TCP/UDP Port, TCP/UDP Port Range, and VLAN, etc.		
Security	SSH 2.0, SSL, Port isolation, ARP message speed limit		
Geounty	User hierarchical management and password protection		

	AAA& RADIUS& TACACS+ certification, MAC learning limit
	IEEE802.1X & MAC address authentication, ARP inspection
	Broadcast storm control, Backup for host datum, Mac black holes
	IP-MAC-VLAN-Port binding, Anti-DoS attack, IP source protection
DHCP	DHCP Client, DHCP Snooping, DHCP Server, DHCP Relay
	CPU real-time utilization status view, SNMP V1/V2/V3
	ONV-NMS platform cluster management (LLDP+SNMP)
	Console/ AUX Modem/ Telnet/ SSH2.0, CLI configuration
Management	Cable length status detection, NTP clock, One-key recovery, LLDP
	FTP, TFTP, Xmodem, SFTP file upload and download management
	Ping detection, System work log, Web network management (HTTPS)
	Web browser: Mozilla Firefox 2.5 or higher, Google Chrome V42 or higher,
System	Cat5 and above Ethernet cable
	TCP/IP, network adapter, and network operating system (such as Microsoft
	Windows, Linux, Mac OS X) installed on each computer in the network Cat5
	and above Ethernet cable

DIMENSION



APPLICATION



ORDERING INFORMATION

Model	Description	Recommended Power Supply
ONV-IPS38248PFM-8G	L3 managed industrial PoE switch with 20*10/100/1000M RJ45 ports and 4*1/10G uplink SFP+ fiber ports. Port 1-8 can support IEEE 802.3 af/at PoE standard. It can support dual DC redundant power input and DIN rail mounting.	120W/240W

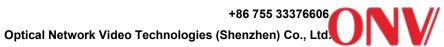
Note: The optical module and power supply are not included and need to be purchased.

PACKING LIST

Packing List	Content	Qty	Unit
	24-port 10G uplink managed industrial PoE switch	1	Set
	RJ45-DB9 Adapter Cable	1	PC
	User Guide	1	PC
	Warranty Card and Certificate of Conformity	1	PC

OPTICAL MODULE

Product	Model	Description	Unit
	2630-G	Industrial SFP optical module, 1.25G multi-mode dual fiber 850nm, transmission distance: 550m, LC interface. supports DDM function and hot plugging.	PC
	2632-G	Industrial SFP optical module, 1.25G single-mode dual fiber 1310nm, transmission distance: 20km, LC interface. supports DDM function and hot plugging.	PC
1.25G	2612-T-G	Industrial SFP optical module, 1.25G single-mode single fiber TX1310nm/ RX1550nm, transmission distance: 20km, LC interface. supports DDM function and hot plugging.	PC
Optical Module	2613-R-G	Industrial SFP optical module, 1.25G single-mode single fiber TX1550nm/ RX1310nm, transmission distance: 20km, LC interface. supports DDM function and hot plugging.	PC
	2612-T-SC-G	Industrial SFP optical module, 1.25G single-mode single fiber TX1310nm/ RX1550nm, transmission distance: 20km, SC interface. supports DDM function and hot plugging.	PC
	2613-R-SC-G	Industrial SFP optical module, 1.25G single-mode single fiber TX1550nm/ RX1310nm, transmission distance: 20km, SC interface. supports DDM function and hot plugging.	PC



10G Optical Module	6630-G	Industrial SFP+ optical module, 10G multi-mode dual fiber 850nm, transmission distance: 300m, LC interface. supports DDM function and hot plugging.	PC
	7832-G	Industrial SFP+ optical module, 10G single-mode dual fiber 1310nm, transmission distance: 20km, LC interface. supports DDM function and hot plugging.	PC
	7832-33-G	Industrial SFP+ optical module, 10G single-mode single fiber TX1330nm/ RX1270nm, transmission distance: 20km, LC interface. supports DDM function and hot plugging.	PC
	7832-27-G	Industrial SFP+ optical module, 10G single-mode single fiber TX1270nm/ RX1330nm, transmission distance: 20km, LC interface. supports DDM function and hot plugging.	PC

www.onvcom.com

POWER SUPPLY

Product	Model	Description	Unit
120W DIN Rail Industrial Power Supply	GWS-DP120-48	DIN Rail 120W single set of output power supply Input Voltage: AC100V~240V 50-60Hz, 2.3A Output Voltage: DC48V, 2.5A Operation Temperature: -40℃ to +70℃	PC
240W DIN Rail Industrial Power Supply	GWS-DP240-48	DIN Rail 240W single set of output power supply Input Voltage: AC100V~240V 50-60Hz, 3.0A Output Voltage: DC48V, 5.0A Operation Temperature: -40°C to +70°C	PC

RELATED PRODUCT

	Model	Description
ONV-IPS33108PFM	L2+ managed industrial PoE switch with 10*10/100/1000M RJ45	
	ports and 2*100/1000M uplink SFP fiber ports. Port 1-8 can support	



	IEEE 802.3 af/at PoE standard. It can support dual DC redundant
	power input and DIN rail mounting.
ONV-IPS33148PFM	L2+ managed industrial PoE switch with 10*10/100/1000M RJ45 ports and 4*100/1000M uplink SFP fiber ports. Port 1-8 can support IEEE 802.3 af/at PoE standard. It can support dual DC redundant power input and DIN rail mounting.
ONV-IPS33168PFM	L2+ managed industrial PoE switch with 8*10/100/1000M RJ45 ports and 8*100/1000M uplink SFP fiber ports. Port 1-8 can support IEEE 802.3 af/at PoE standard. It can support dual DC redundant power input and DIN rail mounting.
ONV-IPS33168PFM-4GF	L2+ managed industrial PoE switch with 12*10/100/1000M RJ45 ports and 4*100/1000M uplink SFP fiber ports. Port 1-8 can support IEEE 802.3 af/at PoE standard. It can support dual DC redundant power input and DIN rail mounting.
ONV-IPS36168PFM	L2+ managed industrial PoE switch with 12*10/100/1000M RJ45 ports and 4*1/10G uplink SFP+ fiber ports. Port 1-8 can support IEEE 802.3 af/at PoE standard. It can support dual DC redundant power input and DIN rail mounting.
ONV-IPS36248PFM	L2+ managed industrial PoE switch with 12*10/100/1000M RJ45 ports and 8*100/1000M uplink SFP fiber ports and 4*1/10G uplink SFP+ fiber ports. Port 1-8 can support IEEE 802.3 af/at PoE standard. It support dual DC power supply input and DIN rail mounting.

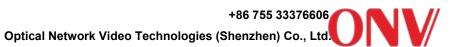
CONTACT US

ONV Optical Network Video Technologies (Shenzhen) Co., Ltd.

Tel: 0086-755-33376606

Fax: 0086-755-33376608

WeChat: ONV-PoE-IoT



Email: onv@onv.com.cn

Skype: onv@onv.com.cn

Website: www.onvcom.com

Headquarter Address: Room 1003, Block D, Terra Building, Futian District, Shenzhen

Factory Address: Building B3, Galaxy Artificial Intelligence Industrial Park, No. 333,

Zhongkai 6th Road, Chenjiang Street, Zhongkai High-tech Zone, Huizhou

