Product Datasheet

28-port 10G Uplink Managed Industrial PoE Switch

(ONV-IPS36028PFM)



OVERVIEW

The ONV-IPS36028PFM is a 10G uplink managed industrial PoE switch independently developed by ONV. It has 24*10/100/1000Base-T adaptive RJ45 ports and 4*1/10G uplink SFP+ fiber ports. Port 1-24 can support IEEE 802.3 af/at PoE standard and the single-port PoE power reaches 30W. As a PoE power supply device, it can automatically detect and recognize the power-receiving equipment that meets the standard and supply power through the network cable. It can supply power to PoE terminal equipment such as wireless AP, IP cameras, VoIP phones, and industrial sensors through a network cable. It also meets the network environment that needs a high-density PoE power supply. It is suitable for intelligent transportation, rail transit, electric power, mining, metallurgy, green energy, and industrial scenes such as shipping, metallurgy, and green energy construction forming a cost-effective, stable, and reliable communication network.

The ONV-IPS36028PFM has L2+ network management function to support IPV4/IPV6 management, full line-speed forwarding of static routes, complete security protection mechanism, complete ACL/QoS policy and rich VLAN functions for easy management and maintenance. Supports multiple network redundancy protocols STP/ RSTP/ MSTP (<50ms) and ITU-T G.8032 (<20ms) ERPS to improve link backup and network reliability.

When a one-way network fails, communication can be quickly restored to ensure

+86 755 33376606

important continuous communication of applications. According to application needs, PoE power supply management, port flow control, VLAN division, STP, RSTP, and other application configurations can be performed through Web, CLI, and SNMP network management methods.

FEATURE

■ Gigabit line speed access, uplink 1/10G SFP+ fiber port

- ♦ Support non-blocking wire-speed forwarding.
- ♦ Support full-duplex based on IEEE 802.3x and half-duplex based on Backpressure.
- Support Gigabit RJ45 port and uplink 1/10G SFP+ fiber port combination, which enables users to flexibly build networking to meet the needs of various scenarios.

■ Smart PoE power supply

- ◇ PoE network management, realize PoE port power allocation, priority setting, port power status viewing, time scheduling, etc.
- Comply with IEEE 802.3 af/at PoE standard, automatically identify PoE devices for power supply, and not damage non-PoE devices.
- ♦ The PoE port supports the priority mechanism. When the remaining power is insufficient, the power of the high-priority port is given priority to avoid overloading of the device.
- 24*10/100/1000Base-T RJ45 ports support PoE power, meeting the PoE power
 requirements of security monitoring, industrial automation systems, wireless coverage
 and other scenarios.

Security

- Port isolation and storm control.
- ♦ IP+MAC+port+VLAN quadruple flexible combination binding function.
- 802.1X authentication provides authentication functions for LAN computers and
 controls the authorization status of controlled ports according to the authentication
 results.



Strong business processing ability

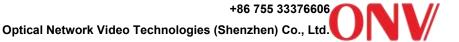
- Support ERPS ring network and STP/RSTP/MSTP to eliminate layer 2 loops and realize link backup.
- Support IEEE802.1Q VLAN, Users can flexibly divide VLAN, Voice VLAN, and QinQ configuration according to their needs.
- Support static and dynamic aggregation to effectively increase link bandwidth, realize load balancing, link backup, and improve link reliability.
- Support QoS, port-based, 802.1P-based and DSCP-based three priority modes and four queue scheduling algorithms: Equ, SP, WRR, and SP+WRR.
- Support ACL to filter data packets by configuring matching rule processing operations and time permissions, and provide flexible security access control policies.
- ♦ Support IGMP V1/V2/V3 multicast protocol, IGMP Snooping meets multi-terminal high-definition video surveillance and video conference access requirements.

■ Stable and reliable

- ♦ CCC, CE, FCC, RoHS.
- ♦ The user-friendly panel can show the device status through the LED indicator of PWR, SYS, Link, L/A, and PoE.
- Self-developed power supply, high redundancy, providing a long-term and stable PoE power output.
- ♦ Low power consumption, with fan, galvanized steel metal housing, and excellent heat dissipation to ensure stable operation of the switch.

■ Easy O&M management

- ◇ CPU monitoring, memory monitoring, Ping detection, and cable detection.
- ♦ HTTPS, SSLV3, SSH V1/V2, and other encryption methods make management more secure.
- ♦ RMON, system logs, and port traffic statistics facilitate network optimization and transformation.



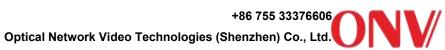
- ♦ LLDP facilitates the network management system to query and determine the communication status of the link.
- ♦ Web network management, CLI (Console, Telnet), SNMP (V1/V2/V3), Telnet and other diversified management and maintenance methods.

TECHNICAL SPECIFICATION

Model	ONV-IPS36028PFM	ONV-IPS36028PFM-at	
Interface Characteristics			
	2*AC100-240V input ports		
	1*Console RS232 port (115200, N, 8,1		
Fixed Port	4*1/10G uplink SFP+ fiber ports (Data)		
	24*10/100/1000Base-T PoE ports (Dat	a/Power)	
	2*DC48-57V input ports (support revers	se polarity protection)	
Ethernet Port	Port 1-24 can support 10/100/1000Bas	e-T auto-sensing, full/ half duplex	
Linemet Fort	MDI/ MDI-X self-adaption		
	10BASE-T: Cat3,4,5 UTP (≤100 meters	s)	
Twisted Pair Transmission	100BASE-TX: Cat5 or later UTP (≤100	meters)	
	1000BASE-T: Cat5e or later UTP (≤100	O meters)	
Optical Fiber Port	1/10G SFP+ optical fiber port, default n	o include optical module (optional	
Optical Fiber Fort	single-mode/ multi-mode, single fiber/ o	dual fiber optical module. LC)	
Optical Cable/ Distance	Multi-mode: 850nm/ 0~550m (1.25G), 8	350nm/ 0~300m(10G), Single-mode:	
Optical Cable/ Distance	1310nm/ 0-40km, 1550nm/ 0-120km.		
Chip Parameter	Chip Parameter		
Network Management	12+		
Туре	L2+		
	IEEE 802.3 10BASE-T, IEEE 802.3i 10	Base-T, IEEE 802.3u 100Base-TX,	
Network Protocol	IEEE 802.3ab 1000Base-T, IEEE 802.3	3z 1000Base-X, IEEE 802.3ae	
	10GBase-SR/LR, IEEE 802.3x		

Forwarding Mode	Store and Forward (Full wire speed)		
Switching Capacity	176Gbps (non-blocking)		
Forwarding Rate@64byte	95.23Mpps		
CPU	500MHz		
DRAM	2G		
FLASH	128M		
MAC	32K		
Buffer Memory	32M		
Jumbo Frame	9.6K		
LED In dia stan	Power: PWR (Green), System: SYS (Green), PoE: PoE (Green), Fiber port:		
LED Indicator	L/A (Green), Network: Link (Yellow)		
Reset Switch	Yes		
PoE& Power Suppy			
PoE Port	Port 1-24		
	PoE power supply total power limit configuration		
D. F. Maria and and	Power delay start, PoE work and time scheduling		
PoE Management	Port PoE working status display, Port PoE output priority configuration		
	Port PoE output power distribution, PoE on/off, af/at power distribution		
Power Supply Pin	1/2(+) 3/6 (-)		
Max Power Per Port	30W, IEEE 802.3 af/at		
Total PWR/ Input Voltage	400W/ (AC100-240V)	600W/ (AC100-240V)	
Power Consumption	Standby<25W, Full Load<400W	Standby<30W, Full Load<600W	
Davier Cumply	Built-in power supply, AC100~240V	Built-in power supply, AC100~240V	
Power Supply	50-60Hz, 5.0A	50-60Hz, 6.6A	
	Alarm switch port, 2*AC power input ports, 2*DC48-57V input ports		
Dower Input Port	Dual input power port design: AC power supply priority to support		
Power Input Port	anti-reverse connection protection, and automatically switches to DC		
	connection when power fails.		
Physical Parameter			

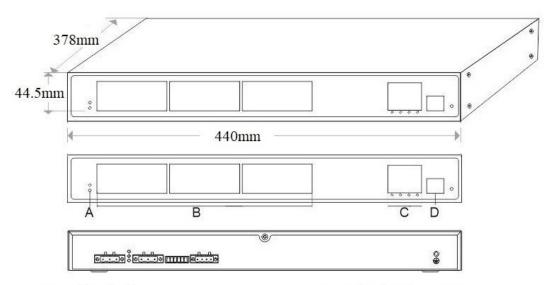
Operation Temp/ Humidity	-40~+80°C, 5%~90% RH non condens	ing
Storage Temp/ Humidity	-40~+85°C, 5%~95% RH non condensing	
Dimension (L*W*H)	440*378*44.5mm	
Net /Gross Weight	5.4kg/ 6.2kg 6.2kg/ 7.0kg	
Installation	Desktop, 1U/19" cabinet	
Certification & Warranty		
	IEC61000-4-3 (RS):10V/m (80-1000Mi	Hz)
	FCC Part 15/CISPR22 (EN55022): Class A	
	IEC61000-6-2 (Common Industrial Standard)	
	IEC61000-4-9 (Pulsed magnet field): 1000A/m	
	IEC61000-4-10 (Damped oscillation): 30A/m 1MHz	
	IEC61000-4-12/18 (Shockwave): CM2.5kV, DM1kV	
Lightning Protection	Protection level: IP30, Lightning protection: 6KV 8/20us	
	IEC61000-4-4(EFT): Power cable: ±4kV, data cable: ±2kV	
	IEC61000-4-16 (Common-mode transmission): 30V, 300V, 1s	
	IEC61000-4-2 (ESD): ±8kV contact discharge, ±15kV air discharge	
	IEC61000-4-6 (Radio frequency transmission): 10V(150kHz~80MHz)	
	IEC61000-4-8 (Power frequency magnetic field): 100A/m, 1000A/m, 1s-3s	
	IEC61000-4-5 (Surge): Power cable: C	M±4kV/ DM±2kV, data cable: ±4kV
Mechanical Properties	IEC60068-2-6 (Anti Vibration), IEC600	68-2-27 (Anti Shock), IEC60068-2-32
iviecitatiicai Fropetties	(Free Fall)	
Certification	CE mark, commercial, CE/LVD EN623	68-1, FCC Part 15 Class A, RoHS
Warranty	5 years, lifelong maintenance.	
Network Management Feature		
	Port green Ethernet Energy-saving set	ting
	Broadcast storm control based on port	speed
Interface	Port temperature protection setting, IEI	EE 802.3x flow control (Full duplex)
	The speed limit of the message flow in	the access port, mini particle size is
	64Kbps.	



	ARP protocol max 1024 entries
	Static routing/ default routing max 128 entries
L3 Feature	L2+ network management, IPV4/IPV6 dual stack management
	L3 routing and forwarding, and communication between different network
	segments and different VLAN
	Access, Trunk, and Hybrid port configurations
VLAN	Port-based VLAN (4K), IEEE802.1q, QinQ configuration
	Voice VLAN, Protocol-based VLAN, MAC address-based VLAN
Dort Aggregation	LACP, Static aggregation, Max 14 aggregation groups and 8 ports per
Port Aggregation	group.
Spanning Tree	STP (IEEE802.1d), RSTP (IEEE802.1w), MSTP (IEEE802.1s)
Ding Natural Protocol	G.8032 (ERPS), Recovery time less than 20ms. 255 Ring at most, Max
Ring Network Protocol	1024 devices per ring.
Multicast	MLD Snooping, Multicast VLAN, IGMP Snooping v1/v2/v3, Max 1024
Mullicast	multicast groups, Fast log out
Port Mirroring	Bidirectional data mirroring based on port
	Flow-based Rate Limiting, Flow-based redirection
0.00	Queue Scheduling Algorithm (SP, WRR, SP+WRR)
QoS	Flow-based Packet Filtering, 8*Output queues of each port
	802.1p/ DSCP priority mapping, Diff-Serv QoS, Priority Mark/ Remark
	ACL distribution based on port and VLAN
	L2-L4 packet filtering function, matching the first 80 bytes message, and
ACL	provides ACL definitions based on source MAC address, destination MAC
	address, source IP address, destination IP address, IP protocol type,
	TCP/UDP port, TCP/UDP port range, VLAN, etc.
	Mac black holes, IP source protection
Security	IEEE802.1X & MAC address authentication
Security	Broadcast storm control, Backup for host datum
	SSH 2.0, SSL, Port isolation, ARP message speed limit

	User hierarchical management and password protection
	Anti-DoS attack, AAA & RADIUS & TACACS+ certification
	IP-MAC-VLAN-Port binding, ARP inspection, MAC learning limit
DHCP	DHCP Client, DHCP Snooping, DHCP Server, DHCP Relay
	NTP clock, One click restore, SNMP V1/V2/V3
	System work log, Web network management (https)
	Ping detection, Link Layer Discovery Protocol (LLDP)
Management	ONV-NMS platform cluster management (LLDP+SNMP)
	Cable status check, Viewing CPU Instant Utilization Status
	Console/ AUX Modem/ Telnet/ CLI command line configuration
	FTP, TFTP, Xmodem, SFTP file upload and download management
	Web browser: Mozilla Firefox 2.5 or higher, Google Chrome V42 or higher,
	Cat5 and above Ethernet cable
System	TCP/IP, network adapter, and network operating system (such as Microsoft
	Windows, Linux, Mac OS X) installed on each computer in the network Cat5
	and above Ethernet cable

DIMENSION

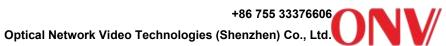


A. Working indicator

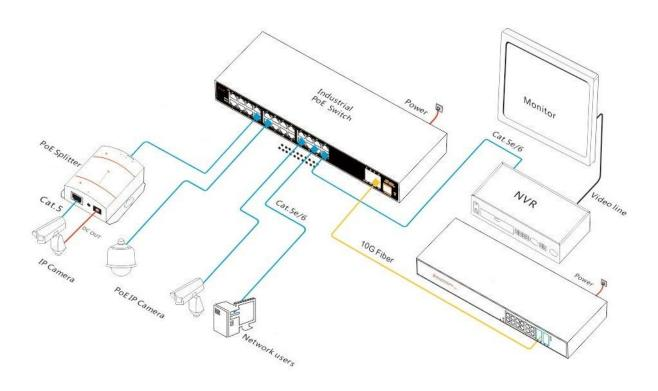
B. 24*10/100/1000M PoE ports

C. 4*1/10G uplink SFP+ fiber ports

D. Console port



APPLICATION



ORDERING INFORMATION

Model	Description	Built-in Power Supply
ONV-IPS36028PFM	L2+ managed industrial PoE switch with 24*10/100/1000M RJ45 ports and 4*1/10G uplink	400W
ONV-IPS36028PFM-at	SFP+ fiber ports. Port 1-24 can support IEEE 802.3 af/at PoE standard. It built-in power supply and 1U/19" cabinet installation.	600W
Note: The optical module is not included need to be purchased separately.		

PACKING LIST

	Content	Qty	Unit
Packing List	28-port 10G uplink managed industrial PoE switch	1	Set
	RJ45-DB9 Adapter Cable	1	PC
	AC Power Cable	1	PC
	Mounting Kits (Hanging Ear)	1	Set
	User Guide	1	PC
	Warranty Card and Certificate of Conformity	1	PC

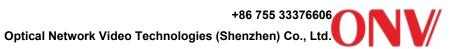
OPTICAL MODULE

Product	Model	Description	Unit
	2630-G	Industrial SFP optical module, 1.25G multi-mode dual fiber 850nm, transmission distance: 550m, LC interface, supports DDM function and hot plugging.	PC
	2632-G	Industrial SFP optical module, 1.25G single-mode dual fiber 1310nm, transmission distance: 20km, LC interface, supports DDM function and hot plugging.	PC
1.25G Optical	2612-T-G	Industrial SFP optical module, 1.25G single-mode single fiber TX1310nm/ RX1550nm, transmission distance: 20km, LC interface, supports DDM function and hot plugging.	PC
Module	2613-R-G	Industrial SFP optical module, 1.25G single-mode single fiber TX1550nm/ RX1310nm, transmission distance: 20km, LC interface, supports DDM function and hot plugging.	PC
	2612-T-SC-G	Industrial SFP optical module, 1.25G single-mode single fiber TX1310nm/ RX1550nm, transmission distance: 20km, SC interface, supports DDM function and hot plugging.	PC
	2613-R-SC-G	Industrial SFP optical module, 1.25G single-mode single fiber	PC

		TX1550nm/ RX1310nm, transmission distance: 20km, SC	
		interface, supports DDM function and hot plugging.	
10G Optical Module	6630-G	Industrial SFP+ optical module, 10G multi-mode dual fiber 850nm, transmission distance: 300m, LC interface, supports DDM function and hot plugging.	PC
	7832-G	Industrial SFP+ optical module, 10G single-mode dual fiber 1310nm, transmission distance: 20km, LC interface, supports DDM function and hot plugging.	PC
	7832-33-G	Industrial SFP+ optical module, 10G single-mode single fiber TX1330nm/ RX1270nm, transmission distance: 20km, LC interface, supports DDM function and hot plugging.	PC
	7832-27-G	Industrial SFP+ optical module, 10G single-mode single fiber TX1270nm/ RX1330nm, transmission distance: 20km, LC interface, supports DDM function and hot plugging.	PC

RELATED PRODUCT

Model	Description
ONV-IPS36036PFM	L2+ managed industrial PoE switch with 24*10/100/1000M RJ45 ports and
	8*100/1000M uplink SFP fiber ports and 4*1/10G uplink SFP+ fiber ports.
	Port 1-24 can support IEEE 802.3 af/at PoE standard. It built-in power
	supply and 1U/19" cabinet installation.
ONV-IPS36048PFM	L2+ managed industrial PoE switch with 48*10/100/1000M RJ45 ports and
	4*1/10G uplink SFP+ fiber ports. Port 1-48 can support IEEE 802.3 af/at
	PoE standard. It built-in power supply and 1U/19" cabinet installation.



www.onvcom.com

CONTACT US

ONV Optical Network Video Technologies (Shenzhen) Co., Ltd.

Tel: 0086-755-33376606

Fax: 0086-755-33376608

WeChat: ONV-PoE-IoT

Email: onv@onv.com.cn

Skype: onv@onv.com.cn

Website: www.onvcom.com

Headquarter Address: Room 1003, Block D, Terra Building, Futian District, Shenzhen

Factory Address: Building B3, Galaxy Artificial Intelligence Industrial Park, No. 333,

Zhongkai 6th Road, Chenjiang Street, Zhongkai High-tech Zone, Huizhou

