Product Datasheet

36-port 10G Uplink Managed Industrial PoE Switch (ONV-IPS36036PFM)



OVERVIEW

1

The ONV-IPS36036PFM is a 10G uplink managed industrial PoE switch independently developed by ONV. It has 24*10/100/1000Base-T adaptive RJ45 ports and 8*100/1000Base-X SFP fiber ports and 4*1/10G uplink SFP+ fiber ports. Port 1-24 can support IEEE 802.3 af/at PoE standard and the single-port PoE power reaches 30W. As a PoE power supply device, it can automatically detect and recognize the power-receiving equipment that meets the standard and supply power through the network cable. It can supply power to PoE terminal equipment such as wireless AP, IP cameras, VoIP phones, and industrial sensors through a network cable. It also meets the network environment that needs a high-density PoE power supply. It is suitable for intelligent transportation, rail transit, electric power, mining, metallurgy, green energy, and industrial scenes such as shipping, metallurgy, and green energy construction forming a cost-effective, stable, and reliable communication network.

The ONV-IPS36036PFM has L2+ network management function to support IPV4/IPV6

+86 755 33376606 Optical Network Video Technologies (Shenzhen) Co., Ltd.

Use PoE, Choose ONV >>>

management, full line-speed forwarding of static routes, complete security protection mechanism, complete ACL/QoS policy and rich VLAN functions for easy management and maintenance. Supports multiple network redundancy protocols STP/ RSTP/ MSTP (<50ms) and ITU-T G.8032 (<20ms) ERPS to improve link backup and network reliability. When a one-way network fails, communication can be quickly restored to ensure important continuous communication of applications. According to application needs, PoE power supply management, port flow control, VLAN division, STP, RSTP, and other application configurations can be performed through Web, CLI, and SNMP network management methods.

FEATURE

- Gigabit line speed access, uplink 1/10G SFP+ fiber port
- ♦ Support non-blocking wire-speed forwarding.
- Support full-duplex based on IEEE802.3x and half-duplex based on Backpressure.
- Support Gigabit RJ45 port and uplink 1/10G SFP+ fiber port combination, which enables users to flexibly build networking to meet the needs of various scenarios.

Smart PoE power supply

- PoE network management, realize PoE port power allocation, priority setting, port power status viewing, time scheduling, etc.
- Comply with IEEE 802.3 af/at PoE standard, automatically identify PoE devices for power supply, and not damage non-PoE devices.
- The PoE port supports the priority mechanism. When the remaining power is insufficient, the power of the high-priority port is given priority to avoid overloading of the device.
- 24*10/100/1000Base-T RJ45 ports support PoE power, meeting the PoE power requirements of security monitoring, industrial automation systems, wireless coverage and other scenarios.

Security



- \diamond Port isolation and storm control.
- ◇ IP+MAC+port+VLAN quadruple flexible combination binding function.
- S02.1X authentication provides authentication functions for LAN computers and controls the authorization status of controlled ports according to the authentication results.

Strong business processing ability

- Support ERPS ring network and STP/RSTP/MSTP to eliminate layer 2 loops and realize link backup.
- Support IEEE802.1Q VLAN, Users can flexibly divide VLAN, Voice VLAN, and QinQ configuration according to their needs.
- Support static and dynamic aggregation to effectively increase link bandwidth, realize load balancing, link backup, and improve link reliability.
- Support QoS, port-based, 802.1P-based and DSCP-based three priority modes and four queue scheduling algorithms: Equ, SP, WRR, and SP+WRR.
- Support ACL to filter data packets by configuring matching rule processing operations and time permissions, and provide flexible security access control policies.
- Support IGMP V1/V2/V3 multicast protocol, IGMP Snooping meets multi-terminal high-definition video surveillance and video conference access requirements.

Stable and reliable

- \diamond CCC, CE, FCC, RoHS.
- The user-friendly panel can show the device status through the LED indicator of PWR, SYS, Link, L/A, and PoE.
- Self-developed power supply, high redundancy, providing a long-term and stable PoE power output.
- Low power consumption, with fan, galvanized steel metal housing, and excellent heat dissipation to ensure stable operation of the switch.

Easy O&M management



- ♦ CPU monitoring, memory monitoring, Ping detection, and cable detection.
- HTTPS, SSLV3, SSH V1/V2, and other encryption methods make management more secure.
- RMON, system logs, and port traffic statistics facilitate network optimization and transformation.
- LLDP facilitates the network management system to query and determine the communication status of the link.
- Web network management, CLI (Console, Telnet), SNMP (V1/V2/V3), Telnet and other diversified management and maintenance methods.

Model	ONV-IPS36036PFM	ONV-IPS36036PFM-at
Interface Characteristics		
	2*AC100-240V input ports	
	1*Console RS232 port (115200, N, 8,1)	
Fixed Port	4*1/10G uplink SFP+ fiber ports (Data)	
Tixed Fort	8*100/1000Base-X uplink SFP fiber por	ts (Data)
	24*10/100/1000Base-T PoE ports (Data	/ Power)
	2*DC48-57V input ports (support revers	e polarity protection)
Ethernet Port	Port 1-24 can support 10/100/1000Base	e-T(X) auto-sensing, full/ half duplex
Linemetron	MDI/ MDI-X self-adaption	
	10BASE-T: Cat3,4,5 UTP (≤100 meters)
Twisted Pair Transmission	100BASE-TX: Cat5 or later UTP (≤100	meters)
	1000BASE-T: Cat5e or later UTP (≤100	meters)
Optical Fiber Port	1/10G SFP+ optical fiber port, default no	o include optical module (optional
optical riber ron	single-mode/ multi-mode, single fiber/ d	ual fiber optical module. LC)
Optical Cable/ Distance	Multi-mode: 850nm/ 0~550m (1.25G), 8	50nm/ 0~300m(10G), Single-mode:
	1310nm/ 0-40km, 1550nm/ 0-120km.	

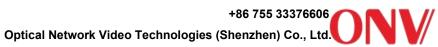
TECHNICAL SPECIFICATION



www.onvcom.com

Chip	Parameter
------	-----------

Chip Parameter			
Network Management	L2+		
Туре			
	IEEE 802.3 10BASE-T, IEEE 802.3i 10B	Base-T, IEEE 802.3u 100Base-TX,	
Network Protocol	IEEE 802.3ab 1000Base-T, IEEE 802.3	z 1000Base-X, IEEE 802.3ae	
	10GBase-SR/LR, IEEE 802.3x		
Forwarding Mode	Store and Forward (Full wire speed)		
Switching Capacity	176Gbps (non-blocking)		
Forwarding Rate@64byte	107.14Mpps		
CPU	500MHz		
DRAM	2G		
FLASH	128M		
MAC	32К		
Buffer Memory	32M		
Jumbo Frame	9.6K		
LED Indicator	Power: PWR (Yellow), System: SYS (Yellow), Network: Link/Act (Yellow),		
	PoE: PoE (Green), Fiber port: L/A (Green)		
Reset Switch	Yes		
PoE& Power Supply			
PoE Port	Port 1-24		
	PoE power supply total power limit conf	iguration	
PoE Management	Power delay start, PoE work and time scheduling		
	Port PoE working status display, Port PoE output priority configuration		
	Port PoE output power distribution, PoE on/off, af/at power distribution		
Power Supply Pin	1/2(+) 3/6 (-)		
Max Power Per Port	30W, IEEE 802.3 af/at		
Total PWR/ Input Voltage	400W/ (AC100-240V)	600W/ (AC100-240V)	
Power Consumption	Standby<40W, Full Load<400W	Standby<45W, Full Load<600W	
Power Input Interface	Built-in power supply, AC100~240V	Built-in power supply,	



Use PoE,Choose ONV >>>		
	50-60Hz, 5.0A	AC100~240V 50-60Hz, 6.6A
	Alarm switch port, 2*AC power input po	rts, 2*DC48-57V input ports
Power Input Port	Dual input power port design: AC power supply priority to support	
	anti-reverse connection protection, and automatically switches to DC	
	connection when power fails.	
Physical Parameter		
Operation Temp/ Humidity	-40~+80°C, 5%~90% RH non condensi	ng
Storage Temp/ Humidity	-40~+85°C, 5%~95% RH non condensi	ng
Dimension (L*W*H)	440*378*44.5mm	
Net /Gross Weight	5.5kg/ 6.3kg	6.3kg/ 7.1kg
Installation	Desktop, 1U/19" cabinet	
Certification & Warranty		
	IEC61000-4-3 (RS):10V/m (80-1000MH	z)
	FCC Part 15/CISPR22 (EN55022): Clas	ss A
	IEC61000-6-2 (Common Industrial Stan	dard)
	IEC61000-4-9 (Pulsed magnet field): 10	000A/m
	IEC61000-4-10 (Damped oscillation): 30	DA/m 1MHz
	IEC61000-4-12/18 (Shockwave): CM2.5	5kV, DM1kV
Lightning Protection	Protection level: IP30, Lightning protect	ion: 6KV 8/20us
	IEC61000-4-4(EFT): Power cable: ±4k	/, data cable: ±2kV
	IEC61000-4-16 (Common-mode transm	ission): 30V, 300V, 1s

IEC61000-4-2 (ESD): ±8kV contact discharge, ±15kV air discharge

IEC61000-4-6 (Radio frequency transmission): 10V(150kHz~80MHz)

IEC61000-4-8 (Power frequency magnetic field): 100A/m, 1000A/m, 1s-3s

IEC61000-4-5 (Surge): Power cable: CM±4kV/ DM±2kV, data cable: ±4kV

Mechanical Properties IEC60068-2-6 (Anti Vibration), IEC60068-2-27 (Anti Shock), IEC60068-2-32 (Free Fall)

CertificationCE mark, commercial, CE/LVD EN62368-1, FCC Part 15 Class A, RoHSWarranty5 years, lifelong maintenance.

6

+86 755 33376606 Optical Network Video Technologies (Shenzhen) Co., Ltd.

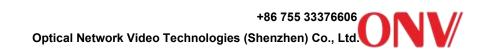
www.onvcom.com

Network Management Feature	
Interface	Port green Ethernet Energy-saving setting
	Broadcast storm control based on port speed
	Port temperature protection setting, IEEE 802.3x flow control (Full duplex)
	The speed limit of the message flow in the access port, mini particle size is
	64Kbps.
	ARP protocol max 1024 entries
	Static routing/ default routing max 128 entries
L3 Feature	L2+ network management, IPV4/IPV6 dual stack management
	L3 routing and forwarding, and communication between different network
	segments and different VLAN
	Access, Trunk, and Hybrid port configurations
VLAN	Port-based VLAN (4K), IEEE802.1q, QinQ configuration
	Voice VLAN, Protocol-based VLAN, MAC address-based VLAN
Dort Aggregation	LACP, Static aggregation, Max 18 aggregation groups and 8 ports per
Port Aggregation	group.
Spanning Tree	STP (IEEE802.1d), RSTP (IEEE802.1w), MSTP (IEEE802.1s)
Ding Natural Drata ad	G.8032 (ERPS), Recovery time less than 20ms. 255 Ring at most, Max 254
Ring Network Protocol	devices per ring.
Multissat	MLD Snooping, Multicast VLAN, IGMP Snooping v1/v2/v3, Max 1024
Multicast	multicast groups, Fast log out
Port Mirroring	Bidirectional data mirroring based on port
	Flow-based Rate Limiting, Flow-based redirection
0.05	Queue Scheduling Algorithm (SP, WRR, SP+WRR)
QoS	Flow-based Packet Filtering, 8*Output queues of each port
	802.1p/ DSCP priority mapping, Diff-Serv QoS, Priority Mark/ Remark
	ACL distribution based on port and VLAN
ACL	L2-L4 packet filtering function, matching the first 80 bytes message, and
	provides ACL definitions based on source MAC address, destination MAC

+86 755 33376606 Optical Network Video Technologies (Shenzhen) Co., Ltd.

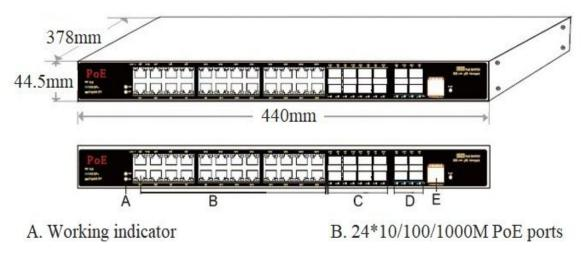
7

	address, source IP address, destination IP address, IP protocol type,
	TCP/UDP port, TCP/UDP port range, VLAN, etc.
	Mac black holes, IP source protection
	IEEE802.1X & MAC address authentication
	Broadcast storm control, Backup for host datum
Security	SSH 2.0, SSL, Port isolation, ARP message speed limit
	User hierarchical management and password protection
	Anti-DoS attack, AAA & RADIUS & TACACS+ certification
	IP-MAC-VLAN-Port binding, ARP inspection, MAC learning limit
DHCP	DHCP Client, DHCP Snooping, DHCP Server, DHCP Relay
	NTP clock, One click restore, SNMP V1/V2/V3
	System work log, Web network management (https)
	Ping detection, Link Layer Discovery Protocol (LLDP)
Management	ONV-NMS platform cluster management (LLDP+SNMP)
	Cable status check, Viewing CPU Instant Utilization Status
	Console/ AUX Modem/ Telnet/ CLI command line configuration
	FTP, TFTP, Xmodem, SFTP file upload and download management
	Web browser: Mozilla Firefox 2.5 or higher, Google Chrome V42 or higher,
	Cat5 and above Ethernet cable
System	TCP/IP, network adapter, and network operating system (such as Microsoft
	Windows, Linux, Mac OS X) installed on each computer in the network Cat5
	and above Ethernet cable



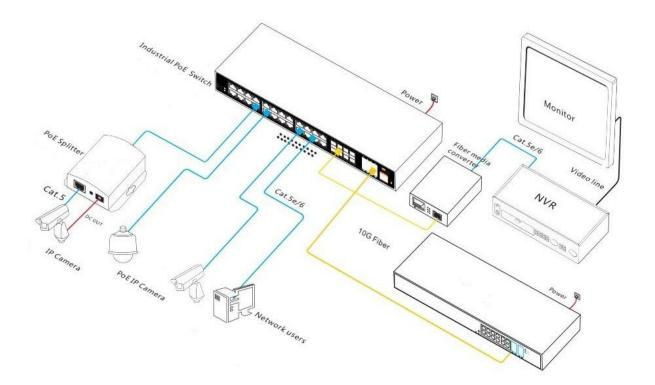


DIMENSION



C. 8*100/1000M uplink SFP fiber ports D. 4*1/10G uplink SFP+ fiber ports E. Console port

APPLICATION





ORDERING INFORMATION

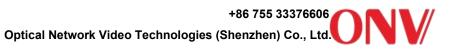
Model	Description	Built-in Power Supply
ONV-IPS36036PFM	L2+ managed industrial PoE switch with 24*10/100/1000M RJ45 ports and 8*100/1000M	400W
ONV-IPS36036PFM-at	uplink SFP fiber ports and 4*1/10G uplink SFP+ fiber ports. Port 1-24 can support IEEE 802.3 af/at PoE standard. It built-in power supply and 1U/19" cabinet installation.	600W
Note: The optical module is not included and needs to be purchased separately.		

PACKING LIST

	Content	Qty	Unit
	36-port 10G uplink managed industrial PoE switch	1	Set
Packing List	RJ45-DB9 Adapter Cable	1	PC
	AC Power Cable	1	PC
	Mounting Kits (Hanging Ear)	1	Set
	User Guide	1	PC
	Warranty Card and Certificate of Conformity	1	PC

OPTICAL MODULE

Product	Model	Description	Unit
1.25G Optical Module	2630-G	Industrial SFP optical module, 1.25G multi-mode dual fiber 850nm, transmission distance: 550m, LC interface, supports DDM function and hot plugging.	PC
wodule	2632-G	Industrial SFP optical module, 1.25G single-mode dual fiber	PC



		1310nm, transmission distance: 20km, LC interface, supports	
		DDM function and hot plugging.	
		Industrial SFP optical module, 1.25G single-mode single fiber	
	2612-T-G	TX1310nm/ RX1550nm, transmission distance: 20km, LC	PC
		interface, supports DDM function and hot plugging.	
		Industrial SFP optical module, 1.25G single-mode single fiber	
	2613-R-G	TX1550nm/ RX1310nm, transmission distance: 20km, LC	PC
		interface, supports DDM function and hot plugging.	
		Industrial SFP optical module, 1.25G, single-mode single fiber	
	2612-T-G-SC	TX1310nm/ RX1550nm, transmission distance: 20km, SC	PC
		interface, supports DDM function and hot plugging.	
		Industrial SFP optical module, 1.25G, single-mode single fiber	
	2613-R-G-SC	TX1550nm/ RX1310nm, transmission distance: 20km, SC	PC
		interface, supports DDM function and hot plugging.	
		Industrial SFP+ optical module, 10G multi-mode dual fiber	
	6630-G	850nm, transmission distance: 300m, LC interface, supports	PC
		DDM function and hot plugging.	
		Industrial SFP+ optical module, 10G single-mode dual fiber	
100	7832-G	1310nm, transmission distance: 20km, LC interface, supports	PC
10G Optical Module		DDM function and hot plugging.	
		Industrial SFP+ optical module, 10G single-mode single fiber	
	7832-33-G	TX1330nm/ RX1270nm, transmission distance: 20km, LC	PC
		interface, supports DDM function and hot plugging.	
		Industrial SFP+ optical module, 10G single-mode single fiber	
	7832-27-G	TX1270nm/ RX1330nm, transmission distance: 20km, LC	PC
		interface, supports DDM function and hot plugging.	



RELATED PRODUCT

Model	Description
	L2+ managed industrial PoE switch with 12*10/100/1000M RJ45 ports
ONV-IPS36168PFM	and 4*1/10G uplink SFP+ fiber ports. Port 1-8 can support IEEE 802.3
ONV-IF 330 100F1 M	af/at PoE standard. It can support dual DC redundant power input
	(Phoenix terminal connection) and DIN rail mounting.
	L2+ managed industrial PoE switch with 24*10/100/1000M RJ45 ports
ONV-IPS36028PFM	and 4*1/10G uplink SFP+ fiber ports. Port 1-24 can support IEEE 802.3
0117-17 33002071 10	af/at PoE standard. It built-in power supply and 1U/19" cabinet
	installation.
	L2+ managed industrial PoE switch with 48*10/100/1000M RJ45 ports
ONV-IPS36048PFM	and uplink SFP+ fiber ports. Port 1-48 can support IEEE 802.3 af/at PoE
	standard. It built-in power supply and 1U/19" cabinet installation.

CONTACT US

ONV Optical Network Video Technologies (Shenzhen) Co., Ltd. Tel: 0086-755-33376608 Fax: 0086-755-33376608 WeChat: ONV-PoE-IoT Email: onv@onv.com.cn Skype: onv@onv.com.cn Website: www.onvcom.com Headquarter Address: Room 1003, Block D, Terra Building, Futian District, Shenzhen Factory Address: Building B3, Galaxy Artificial Intelligence Industrial Park, No. 333, Zhongkai 6th Road, Chenjiang Street, Zhongkai High-tech Zone, Huizhou

> +86 755 33376606 Optical Network Video Technologies (Shenzhen) Co., Ltd.