#### **Product Datasheet**

# **18-port Gigabit Managed Industrial PoE Switch** (ONV-IPS33018PFM)



### **OVERVIEW**

The ONV-IPS33018PFM is a Gigabit managed industrial PoE fiber switch independently developed by ONV. It has 16\*10/100/1000Base-T adaptive RJ45 ports and 2\*100/1000Base-X uplink SFP fiber ports. Port 1-16 can support IEEE 802.3 af/at PoE standard and the single-port PoE power reaches 30W. As a PoE power supply device, it can automatically detect and recognize the power-receiving equipment that meets the standard and supply power through the network cable. It can supply power to PoE terminal equipment such as wireless AP, IP cameras, VoIP phones, and industrial sensors through a network cable, and meet the network environment that needs a high-density PoE power supply. It is suitable for intelligent transportation, rail transit, electric power, mining, metallurgy, and green energy, industrial scenes such as construction setting up a cost-effective and stable communication network.

The ONV-IPS33018PFM has L2+ network management function to support IPV4/ IPV6 management, static route forwardings, complete security protection, complete ACL/ QoS policy and rich VLAN functions for easy management and maintenance. Supports multiple network redundancy protocols STP/ RSTP/ MSTP (<50ms) and ITU-T G.8032 (<20ms) ERPS to improve link backup and network reliability. When a one-way network fails, communication can be quickly restored to ensure important Continuous communication of applications. According to application

Optical Network Video Technologies (Shenzhen) Co., Ltd.

+86 755 33376606

needs, PoE power supply management, port flow control, VLAN division, STP, RSTP, and other application configurations can be performed through Web, CLI, and SNMP network management methods.

### FEATURE

#### Gigabit access

- ♦ Support non-blocking wire-speed forwarding.
- ♦ Support full-duplex based on IEEE 802.3x and half-duplex based on Backpressure.
- Support Gigabit RJ45 port and uplink SFP fiber port combination, which enables users to flexibly build networking to meet the needs of various scenarios.

#### Smart PoE power supply

- PoE network management, realize PoE port power allocation, priority setting, port power status viewing, time scheduling, etc.
- Comply with IEEE 802.3 af/at PoE standard, automatically identify PoE devices for power supply, and not damage non-PoE devices.
- The PoE port supports the priority mechanism. When the remaining power is insufficient, the power of the high-priority port is given priority to avoid overloading of the device.
- 16\*10/100/1000Base-T RJ45 ports support PoE power, meeting the PoE power requirements of security monitoring, industrial automation systems, wireless coverage and other scenarios.

#### Security

- $\diamond$  Port isolation and storm control.
- ◇ IP+MAC+port+VLAN quadruple flexible combination binding function.
- 802.1X authentication provides authentication functions for LAN computers and controls the authorization status of controlled ports according to the authentication results.

#### Strong business processing capability

Support ERPS ring network and STP/ RSTP/ MSTP to eliminate layer 2 loops and realize link backup.



- Support IEEE802.1Q VLAN, Users can flexibly divide VLAN, Voice VLAN, and QinQ configuration according to their needs.
- Support static and dynamic aggregation to effectively increase link bandwidth, realize load balancing, link backup, and improve link reliability.
- Support QoS, port-based, 802.1P-based, and DSCP-based three priority modes and four queue scheduling algorithms: Equ, SP, WRR, and SP+WRR.
- Support ACL to filter data packets by configuring matching rule processing operations and time permissions, and provide flexible security access control policies.
- Support IGMP V1/V2/V3 multicast protocol, IGMP Snooping meets multi-terminal high-definition video surveillance and video conference access requirements.

#### Stable and reliable

- $\diamond$  CCC, CE, FCC, RoHS.
- The user-friendly panel can show the device status through the LED indicator of PWR, SYS,
  Link, L/A, and PoE.
- Self-developed power supply, high redundancy design, providing a long-term and stable PoE power output.
- Low power consumption, galvanized steel housing, and excellent heat dissipation to ensure the stable operation of the switch.

#### Easy O&M management

- Support CPU monitoring, memory monitoring, Ping detection, and cable length detection.
- ♦ HTTPS, SSLV3, SSHV1/V2, and other encryption methods are more secure in management.
- RMON, system log, and port traffic statistics are convenient for network optimization and transformation.
- LLDP is convenient for the network management system to query and judge the communication status of the link.
- Support diverse management and maintenance methods such as Web network management,
  CLI command line (Console, Telnet), SNMP (V1/V2/V3), Telnet, etc.

## **TECHNICAL SPECIFICATION**

Model	ONV-IPS33018PFM	ONV-IPS33018PFM-at	
Interface Characteristics			
	1*RS232 Console port (115200,N,8,1)		
Fixed Port	2*100/1000Base-X uplink SFP fiber ports (Data)		
	16*10/100/1000Base-T PoE ports (Data/ Power)		
Ethernet Dert	Port 1-16 can support 10/100/1000	Base-T auto-sensing, Full/ half duplex	
Ethernet Port	MDI/ MDI-X self-adaption		
	10BASE-T: Cat3,4,5 UTP (≤100 meters)		
Twisted Pair Transmission	100BASE-TX: Cat5 or later UTP (≤100 meters)		
	1000BASE-T: Cat5e or later UTP (≤100 meters)		
Ontinel Eihen Dert	Gigabit optical fiber interface, default no include optical module (optional		
Optical Fiber Port	single-mode/ multi-mode, single fibe	er/ dual fiber optical module. LC)	
Onting Cable / Distance	Multi-mode: 850nm/ 0-550m, Single	e-mode: 1310nm/ 0-40km, 1550nm/	
Optical Cable/ Distance	0-120km		
Chip Parameter			
Network Management	L2+		
Туре	LZŦ		
Network Protocol	IEEE 802.3 10BASE-T, IEEE 802.3	i 10Base-T, IEEE 802.3u 100Base-TX,	
Network Protocol	IEEE 802.3ab 1000Base-T, IEEE 802.3z 1000Base-X, IEEE 802.3x		
Forwarding Mode	Store and Forward (Full Wire Speed	d)	
Switching Capacity	52Gbps (non-blocking)		
Forwarding Rate@64byte	26.78Mpps		
MAC	8К		
Buffer Memory	6M		
Jumbo Frame	9.6K		
	PoE: PoE (Green), Rate: Speed: (G	Green), Fiber port: L/A (Green), Power:	
LED Indicator	PWR (Yellow), System: SYS (Yellow), Network: Link (Yellow)		
4		+86 755 33376606	

Optical Network Video Technologies (Shenzhen) Co., Ltd.

#### Use PoE, Choose ONV >>>

www.onvcom.com

Reset Switch	Yes			
PoE& Power Supply				
PoE Port	Port 1-16			
PoE Management	PoE power supply total power limit configuration			
	Power delay start, PoE work and time scheduling			
	Port PoE working status display, Port PoE output priority configuration			
	Port PoE output power distribution,	PoE on/off, af/at power distribution		
Power Supply Pin	1/2(+) 3/6 (-)			
Max Power Per Port	30W, IEEE 802.3 af/at			
Total PWR/ Input Voltage	250W /(AC100-240V)	400W/ (AC100-240V)		
Power Consumption	Standby<16W, Full load<240W	Standby<20W, Full load<380W		
Power Supply	Built-in power supply,	Built-in power supply, AC100~240V		
Power Suppry	AC100~240V 50-60Hz, 4.1A	50-60Hz, 5.0A		
	Alarm switch port, 2*AC power input ports, 2*DC48-57V input ports			
Power Input Port	Dual input power port: AC power supply priority to support anti-reverse			
Power Input Port	connection protection, and automatically switches to DC connection when			
	power fails.			
Physical Parameter				
Operation Temp/ Humidity	-40°C~+80°C, 5%~90% RH Non co	ondensing		
Storage Temp/ Humidity	-40°C~+85°C, 5%~95% RH Non co	-40°C~+85°C, 5%~95% RH Non condensing		
Dimension (L*W*H)	440*378*44.5mm			
Net /Gross Weight	5.3kg/ 6.1kg	5.5kg/ 6.3kg		
Installation	Desktop, 1U/19" cabinet			
Certification & Warranty				
IEC61000-4-3(RS):10V/m (80~1000		0MHz)		
	FCC Part 15/CISPR22 (EN55022): Class A			
Lightning Protection	IEC61000-6-2 (Common Industrial Standard)			
	IEC61000-4-9 (Pulsed magnet field): 1000A/m			
	IEC61000-4-10 (Damped oscillation): 30A/m, 1MHz			
5	Optical Network Video Technologies (S	+86 755 33376606 Shenzhen) Co., Ltd.		

	IEC61000-4-12/18 (Shockwave): CM 2.5kV, DM 1kV		
	Protection level: IP30, Lightning protection: 6KV 8/20us		
	IEC61000-4-4(EFT): Power cable: ±4kV, Data cable: ±2kV		
	IEC61000-4-16 (Common-mode transmission): 30V, 300V, 1s		
	IEC61000-4-2 (ESD): ±8kV contact discharge, ±15kV air discharge		
	IEC61000-4-6 (Radio frequency transmission): 10V(150kHz~80MHz)		
	IEC61000-4-8 (Power frequency magnetic field):100A/m,1000A/m, 1-3s		
	IEC61000-4-5( Surge): Power cable: CM±4kV/DM±2kV, Data cable: ±4kV		
	IEC60068-2-6 (Anti Vibration), IEC60068-2-32 (Free Fall), IEC60068-2-27		
Mechanical Properties	(Anti Shock)		
Certification	CE mark, commercial, CE/LVD EN62368-1, FCC Part 15 Class A, RoHS		
Warranty	5 years, lifelong maintenance.		
Network Management Feature			
	Port green Ethernet Energy-saving setting		
	Broadcast storm control based on port speed		
Interface	Port temperature protection setting, IEEE 802.3x flow control (Full-duplex)		
	The speed limit of the message flow in the access port, mini particle size is		
	64Kbps.		
	ARP protocol max 1024 entries		
	Static routing/ default routing max 128 entries		
L3 Feature	L2+ network management, IPV4/IPV6 dual stack management		
	L3 routing and forwarding, and communication between different network		
	segments and different VLAN		
	Port configuration of Access, Trunk, Hybrid		
VLAN	VLAN based on MAC, Voice VLAN, QinQ configuration		
	4K VLAN based on port, IEEE802.1q, VLAN based on the protocol		
Port Aggregation	LACP, Static aggregation, Max 9 aggregation groups and 8 ports per		
Fort Aggregation	group.		
Spanning Tree	STP (IEEE802.1d), RSTP (IEEE802.1w), MSTP (IEEE802.1s)		
6	+86 755 33376606 Optical Network Video Technologies (Shenzhen) Co., Ltd.		

www.onvcom.com

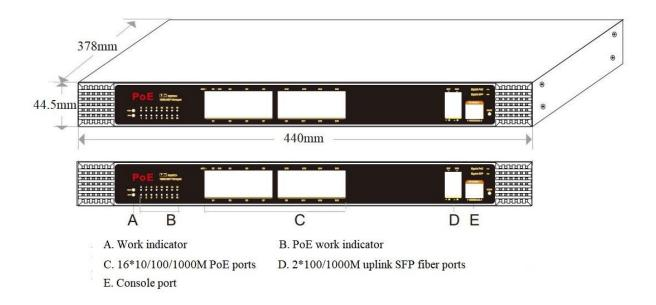
Ring Network Protocol	G.8032 (ERPS), 250 Ring at most, Max 250 devices per ring. Recovery
	time less than 20ms.
Multicast	MLD Snooping, Multicast VLAN, IGMP Snooping v1/v2/v3, Max 1024
Multicast	multicast groups, Fast log out
Port Mirroring	Bidirectional data mirroring based on port
	Flow-based redirection, Flow-based rate limiting
0.5	Flow-based packet filtering, Priority Mark/Remark
QoS	8*Output queues of each port, 802.1p/ DSCP priority mapping
	Queue Scheduling Algorithm (SP, WRR, SP+WRR), Diff-Serv QoS
	Port-based Issuing ACL, ACL based on port and VLAN
ACL	L2 to L4 packet filtering, matching first 80 bytes message. Provide ACL
ACL	based on MAC, Destination MAC address, IP Source, Destination IP, IP
	Protocol Type, TCP/UDP Port, TCP/UDP Port Range, and VLAN, etc.
	SSH 2.0, SSL, Port isolation, ARP message speed limit
	User hierarchical management and password protection
Socurity	AAA& RADIUS& TACACS+ certification, MAC learning limit
Security	IEEE802.1X & MAC address authentication, ARP inspection
	Broadcast storm control, Backup for host datum, Mac black holes
	IP-MAC-VLAN-Port binding, Anti-DoS attack, IP source protection
DHCP	DHCP Client, DHCP Snooping, DHCP Server, DHCP Relay
	CPU real-time utilization status view, SNMP V1/V2/V3
	ONV-NMS platform cluster management (LLDP+SNMP)
Managamant	Console/ AUX Modem/ Telnet/ SSH2.0, CLI configuration
Management	Cable length status detection, NTP clock, One-key recovery, LLDP
	FTP, TFTP, Xmodem, SFTP file upload and download management
	Ping detection, System work log, Web network management (HTTPS)
	Web browser: Mozilla Firefox 2.5 or higher, Google Chrome V42 or higher,
System	Cat5 and above Ethernet cable
	TCP/IP, network adapter, and network operating system (such as Microsoft
7	+86 755 33376606 Optical Network Video Technologies (Shenzhen) Co., Ltd.

www.onvcom.com

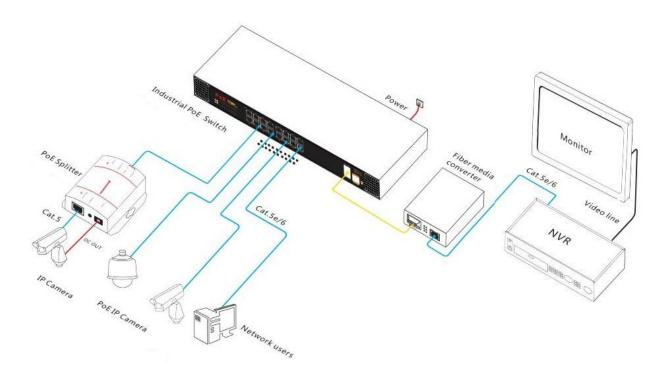
Windows, Linux, Mac OS X) installed on each computer in the network

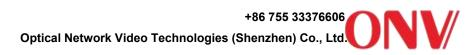
Cat5 and above Ethernet cable

### DIMENSION



### **APPLICATION**





### **ORDERING INFORMATION**

Model	Description	Built-in Power Supply	
ONV-IPS33018PFM	L2+ managed industrial PoE fiber switch with 16*10/100/1000M RJ45 ports and 2*100/1000M	250W	
ONV-IPS33018PFM-at	uplink SFP fiber ports. Port 1-16 can support IEEE 802.3 af/at PoE standard. It built-in power supply and 1U/19" cabinet installation.	400W	
Note: The optical module is not included and needs to be purchased separately.			

## **PACKING LIST**

	Content	Qty	Unit
	18-port Gigabit managed industrial PoE switch	1	Set
	RJ45-DB9 Adapter Cable	1	PC
Packing List	AC Power Cable	1	PC
	Mounting Kit (Hanging Ear)	1	Set
	User Guide	1	PC
	Warranty Card and Certificate of Conformity	1	PC

## **OPTICAL MODULE**

Product	Model	Description	
		Industrial SFP optical module, 1.25G multi-mode dual fiber	
1.25G	2630-G	850nm, transmission distance: 550m, LC interface, supports	PC
Optical		DDM function and hot plugging.	
Module	0000 0	Industrial SFP optical module, 1.25G single-mode dual fiber	DO
	2632-G	1310nm, transmission distance: 20km, LC interface, supports	PC

+86 755 33376606 Optical Network Video Technologies (Shenzhen) Co., Ltd.

www.onvcom.com

		DDM function and hot plugging.	
		Industrial SFP optical module, 1.25G single-mode single fiber	
	2612-T-G	TX1310nm/ RX1550nm, transmission distance: 20km, LC	PC
		interface, supports DDM function and hot plugging.	
		Industrial SFP optical module, 1.25G single-mode single fiber	
	2613-R-G	TX1550nm/ RX1310nm, transmission distance: 20km, LC	PC
		interface, supports DDM function and hot plugging.	
		Industrial SFP optical module, 1.25G single-mode single fiber	
	2612-T-SC-G	TX1310nm/ RX1550nm, transmission distance: 20km, SC	PC
		interface, supports DDM function and hot plugging.	
		Industrial SFP optical module, 1.25G single-mode single fiber	
	2613-R-SC-G	TX1550nm/ RX1310nm, transmission distance: 20km, SC	PC
		interface, supports DDM function and hot plugging.	
Power	0000	1.25G SFP optical module transfers to 10/100/1000M RJ45	DO
Module	2633	port.	PC

### **CONTACT US**

CONV optical Network Video Technologies (Shenzhen) Co., Ltd. Tel: 0086-755-33376608 Fax: 0086-755-33376608 Email:onv@onv.com.cn Skype: onv@onv.com.cn WeChat ID: ONV-PoE-IoT Website: www.onvcom.com Headquarter Address: Room 1003, Block D, Terra Building, Futian District, Shenzhen Factory Address: Building B3, Galaxy Artificial Intelligence Industrial Park, No. 333, Zhongkan High-tech Zone, Huizhou

service