#### **Product Datasheet**

# 36-port 10G Uplink Managed Industrial PoE Switch

(ONV-IPS38036PFM)



#### **OVERVIEW**

The ONV-IPS38036PFM is a 10G uplink managed industrial PoE switch independently developed by ONV. It has 24\*10/100/1000Base-T adaptive RJ45 ports and 8\*100/1000Base-X uplink SFP fiber ports and 4\*1/10G uplink SFP+ fiber ports. Port 1-24 can support IEEE 802.3 af/at PoE standard and the single-port PoE power reaches 30W. As a PoE power supply device, it can automatically detect and recognize power-compliant devices that meet the standard and supply power through the network cable. It can supply power to PoE terminal equipment such as wireless AP, IP camera, VoIP, and industrial sensor through the network cable, and meet the network environment that needs a high-density PoE power supply. It is suitable for intelligent transportation, rail transit, power industry, mining, petroleum, and industrial scenes such as shipping, metallurgy, and green energy construction forming a cost-effective, stable, and reliable communication network.

The ONV-IPS38036PFM has L3 network management function, supports IPV4/IPV6 management, dynamic routing full line-speed forwarding, complete security protection mechanism, perfect ACL/QoS strategy, and rich VLAN functions for easy management and maintenance. It has leading ring network technology, supports a variety of industrial-grade redundant ring network protocols, and all ports can form rings. It supports chain, star, double star, ring, tangent ring, intersecting ring, coupled ring, and the ring

network recovery time within 20ms. It has high reliability, high security, and high manageability to ensure reliable transmission of key data. It supports remote management and cooperates with the ONV-NMS network management platform for cluster management to achieve full-process blind spot network management.

### **FEATURE**

#### ■ Gigabit access, uplink 1/10G SFP+ fiber port

- Support non-blocking wire-speed forwarding.
- ♦ Support full-duplex based on IEEE802.3x and half-duplex based on Backpressure.
- ♦ Support Gigabit RJ45 port and uplink 1/10G SFP+ fiber port combination, which enables users to flexibly build networking to meet the needs of various scenarios.

#### ■ Smart PoE power supply

- ◇ PoE network management, realize PoE port power allocation, priority setting, port power status viewing, time scheduling, etc.
- Comply with IEEE 802.3 af/at PoE standard, automatically identify PoE devices for power supply, and not damage non-PoE devices.
- The PoE port supports the priority mechanism. When the remaining power is insufficient, the power of the high-priority port is given priority to avoid overloading of the device.
- 24\*10/100/1000Base-T RJ45 ports support PoE power, meeting the PoE power
  requirements of security monitoring, industrial automation systems, wireless coverage
  and other scenarios.

#### Security

- ♦ Port isolation and storm control.
- ♦ IP+MAC+port+VLAN quadruple flexible combination binding function.
- 802.1X authentication provides authentication functions for LAN computers and
   controls the authorization status of controlled ports according to the authentication
   results.



#### Strong business processing capability

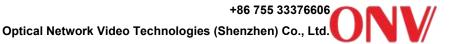
- Support ERPS ring network and STP/ RSTP/ MSTP to eliminate layer 2 loops and realize link backup.
- Support IEEE802.1Q VLAN, Users can flexibly divide VLAN, Voice VLAN, and QinQ configuration according to their needs.
- Support static and dynamic aggregation to effectively increase link bandwidth, realize load balancing, link backup, and improve link reliability.
- Support QoS, port-based, 802.1P-based, and DSCP-based three priority modes and four queue scheduling algorithms: Equ, SP, WRR, and SP+WRR.
- Support ACL to filter data packets by configuring matching rule processing operations and time permissions, and provide flexible security access control policies.
- ♦ Support IGMP V1/V2/V3 multicast protocol, IGMP Snooping meets multi-terminal high-definition video surveillance and video conference access requirements.

#### ■ Stable and reliable

- ♦ CCC, CE, FCC, RoHS.
- ♦ Self-developed power supply, high redundancy design, providing a long-term and stable PoE power output.
- ♦ The user-friendly panel can show the device status through the LED indicator of PWR, SYS, Link, L/A, and PoE.
- ♦ Low power consumption, with fan, galvanized steel metal housing, and excellent heat dissipation to ensure stable operation of the switch.

#### ■ Easy O&M management

- Support CPU monitoring, memory monitoring, Ping detection, and cable length detection.
- ♦ HTTPS, SSLV3, SSHV1/V2, and other encryption methods are more secure in management.
- ♦ RMON, system log, and port traffic statistics are convenient for network optimization



and transformation.

- ♦ LLDP is convenient for the network management system to query and judge the communication status of the link.
- ♦ Support diverse management and maintenance methods such as Web network management, CLI command line (Console, Telnet), SNMP (V1/V2/V3), Telnet, etc.

## **TECHNICAL SPECIFICATION**

Model	ONV-IPS38036PFM	ONV-IPS38036PFM-at
Interface Characteristics		
	2*AC100-240V input ports	
	1*Console port (115200, N, 8,1)	
Fixed Port	4*1/10G uplink SFP+ fiber ports (Da	ata)
Tixed Fort	8*100/1000Base-X uplink SFP fiber	ports (Data)
	24*10/100/1000Base-T PoE ports (	Data/Power)
	2*DC48-57V input ports (support re	verse polarity protection)
Ethernet Port	Port 1-24 can support 10/100/1000	Base-T auto-sensing, full/ half duplex
Luiemet Fort	MDI/ MDI-X self-adaption	
	10BASE-T: Cat3,4,5 UTP (≤100 me	eters)
Twisted Pair Transmission	100BASE-TX: Cat5 or later UTP (≤100 meters)	
	1000BASE-T: Cat5e or later UTP (s	≤100 meters)
Optical Fiber Port	1/10G SFP+ optical fiber port, defau	ult no include optical module (optional
Optical Fiber Fort	single-mode/ multi-mode, single fibe	er/ dual fiber optical module. LC)
Optical Cable/ Distance	Multi-mode: 850nm/ 0-550m, 850nr	m/ 0-300m(10G), Single-mode: 1310nm/
Optical Cable/ Distance	0-40km, 1550nm/ 0-120km	
Chip Parameter		
Network Management	L3	
Туре	LU	
Network Protocol	IEEE 802.3 10BASE-T, IEEE 802.3	i 10Base-T, IEEE 802.3u 100Base-TX,

	IEEE 802.3ab 1000Base-T, IEEE 8	302.3z 1000Base-X, IEEE 802.3ae
	10GBase-SR/LR, IEEE 802.3x	
Forwarding Mode	Store and Forward (Full Wire Speed)	
Switching Capacity	176Gbps (non-blocking)	
Forwarding Rate@64byte	107.14Mpps	
CPU	500MHz	
DRAM	2G	
FLASH	128M	
MAC	32K	
Buffer Memory	32M	
Jumbo Frame	9.6K	
LED Indicator	Power: PWR (Yellow), System: SYS (Yellow), Network: Link/Act (Yellow),	
LED Indicator	PoE: PoE (Green), Fiber port: L/A (	(Green)
Donat Cuitala	Yes, Press and hold the reset switch for 10s and release it to restore the	
Reset Switch	factory settings	
PoE& Power Supply		
PoE Port	Port 1-24	
	PoE power supply total power limit	configuration
PoE Management	Power delay start, PoE work and time scheduling	
FOE Management	Port PoE working status display, Port PoE output priority configuration	
	Port PoE output power distribution, PoE on/off, af/at power distribution	
Power Supply Pin	1/2(+) 3/6 (-)	
Max Power Per Port	30W, IEEE 802.3 af/at	
Power Consumption	Standby<30W, Full Load<400W	Standby<35W, Full Load<600W
Davies leavet lateria	Built-in power supply,	Built-in power supply, AC100~240V
Power Input Interface	AC100~240V 50-60Hz, 5.0A	50-60Hz, 6.6A
	Alarm switch port, 2*AC power input	ut ports, 2*DC48-57V input ports
Power Input Port	Dual input power port design: AC power supply priority to support	
	anti-reverse connection protection,	and automatically switches to DC

	connection when power fails.		
Physical Parameter			
Operation Temp/ Humidity	-40~+80°C, 5%~90% RH Non condensing		
Storage Temp/ Humidity	-40~+85°C, 5%~95% RH Non condensing		
Dimension (L*W*H)	440*378*44.5mm		
Net /Gross Weight	5.5kg/ 6.3kg	6.3kg/ 7.1kg	
Installation	Desktop, 1U/19" cabinet		
Certification& Warranty			
	IEC61000-4-3(RS):10V/m (80~100	0MHz)	
	FCC Part 15/CISPR22 (EN55022):	Class A	
	IEC61000-6-2 (Common Industrial	Standard)	
	IEC61000-4-9 (Pulsed magnet field): 1000A/m		
	IEC61000-4-10 (Damped oscillation): 30A/m, 1MHz		
	IEC61000-4-12/18 (Shockwave): CM 2.5kV, DM 1kV		
Lightning Protection	Protection level: IP30, Lightning protection: 6KV 8/20us		
	IEC61000-4-4(EFT): Power cable:±4kV, Data cable: ±2kV		
	IEC61000-4-16 (Common-mode transmission): 30V, 300V, 1s		
	IEC61000-4-2 (ESD): ±8kV contact discharge, ±15kV air discharge		
	IEC61000-4-6 (Radio frequency transmission): 10V(150kHz~80MHz)		
	IEC61000-4-8 (Power frequency magnetic field):100A/m,1000A/m,1-3s		
	IEC61000-4-5( Surge): Power cable	e: CM±4kV/DM±2kV, Data cable: ±4kV	
Mechanical Properties	IEC60068-2-6 (Anti Vibration), IEC6	60068-2-32 (Free Fall), IEC60068-2-27	
Wednamoar Froperties	(Anti Shock)		
Certification	CCC, CE mark, commercial, CE/LV	/D EN62368-1, FCC Part 15 Class A,	
Cortification	RoHS		
Warranty	5 years, lifelong maintenance.		
Network Management Fea	ture		
Interface	IEEE802.3X (Full-duplex)		
interrace	Port temperature protection setting		

	No connection port automatic sleep
	Port green Ethernet Energy-saving setting
	Broadcast storm control based on port speed
	SFP+ optical port DDMI real-time digital diagnosis
	The speed limit of the message flow in the access port, mini particle size is
	64Kbps.
	IPV4 Equal Cost Routing
	NG protocol max 1000 entries
	ARP protocol max 1000 entries
	IPV4/IPV6 VRRP max group is 255
	Pingv6, Telnetv6, TFTPv6, DNSv6, ICMPv6
	IPV4/IPV6 VLANIF interface supports up to 128
L3 Routing	IPV4/IPV6 static route/ default route supports up to 128 entries
	L3 network management function, IPV4/IPV6 dual-stack management
	IPV4 dynamic routing, RIPv1/v2, OSPFv2, BGP4+, 4000 routing entries
	IPV6 dynamic routing OSPFv3, BGP+, RIPng, IPV6 management, 1000
	routing entries
	L3 routing and forwarding, support communication between different
	network segments and different VLAN
	Voice VLAN, QinQ configuration, IEEE802.1q
VLAN	VLAN based on MAC, VLAN based on the protocol
	4K VLAN based on port, Port configuration of Access, Trunk, Hybrid.
Dort Aggregation	LACP, Static aggregation, Max 18 aggregation groups and 8 ports per
Port Aggregation	group.
Spanning Tree	STP (IEEE802.1d), RSTP (IEEE802.1w), MSTP (IEEE802.1s)
Ping Notwork Protocol	G.8032 (ERPS), Recovery time less than 20ms. 250 Ring at most, Max 250
Ring Network Protocol	devices per ring.
Multicost	MLD Snooping, Multicast VLAN, Fast log out
Multicast	IGMP Snooping v1/v2, Max 1024 multicast groups

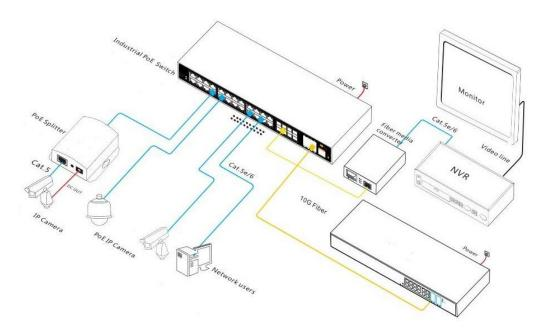
Port Mirroring	Bidirectional data mirroring based on port
	Flow-based redirection, Flow-based rate limiting
QoS	Flow-based packet filtering, Priority Mark/Remark
	8*Output queues of each port, 802.1p/ DSCP priority mapping
	Queue Scheduling Algorithm (SP, WRR, SP+WRR), Diff-Serv QoS
	Port-based Issuing ACL, ACL based on port and VLAN
ACL	L2 to L4 packet filtering, matching first 80 bytes message. Provide ACL
ACL	based on MAC, Destination MAC address, IP Source, Destination IP, IP
	Protocol Type, TCP/UDP Port, TCP/UDP Port Range, and VLAN, etc.
	ARP message rate limiting function
	Port broadcast message suppression
	SSL ensures data transmission security
	AAA& RADIUS& TACACS+ certification
	Limit the number of MAC addresses learned
Coourity	Port isolation, Host data backup mechanism
Security	Anti-DoS attack, ARP intrusion detection function
	Quadruple binding function of IP+MAC+VLAN+port
	IP source address protection, MAC address black hole
	User hierarchical management and password protection
	SSH 2.0 provides a secure encrypted channel for user login
	IEEE802.1X authentication/ centralized MAC address authentication
DHCP	DHCP Client, DHCP Snooping, DHCP Server, DHCP Relay
	System work log, Link Layer Discovery Protocol
	NTP clock, Cable length detection, SNMP V1/V2/V3
	Ping detection, Web network management (HTTPS)
Management	ONV-NMS platform cluster management (LLDP+SNMP)
	One click recovery, View CPU real-time utilization status
	FTP, TFTP, Xmodem, SFTP file upload and download management
	Console/ AUX Modem/ Telnet/ SSH2.0 CLI command line configuration

System

Cat5 and above Ethernet cable TCP/IP, network adapter, and network operating system (such as Microsoft Windows, Linux, Mac OS X) installed on each computer in the network Cat5

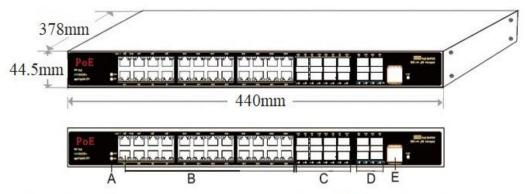
Web browser: Mozilla Firefox 2.5 or higher, Google Chrome V42 or higher,

## **APPLICATION**



and above Ethernet cable

## **DIMENSION**



A. Working indicator

- B. 24\*10/100/1000M PoE ports
- C. 8\*100/1000M uplink SFP fiber ports D. 4\*1/10G uplink SFP+ fiber ports

E. Console port

# **ORDERING INFORMATION**

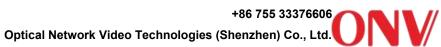
Model	Description	Built-in Power Supply
ONV-IPS38036PFM	L3 managed industrial PoE switch with 24*10/100/1000M RJ45 ports and 8*100/1000M SFP fiber ports and 4*1/10G uplink SFP+ fiber ports. Port	2*400W
ONV-IPS38036PFM-at	1-24 can support IEEE 802.3 af/at PoE standard. It built-in power supply and 1U/19" cabinet installation.	2*600W
Note: The optical module is not included and needs to be purchased separately		

# **PACKING LIST**

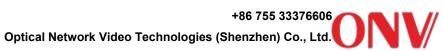
	Content	Qty	Unit
	36-port 10G uplink managed industrial PoE switch	1	Set
	RJ45-DB9 Adapter Cable	1	PC
Packing List	AC Power Cable	1	PC
	Mounting Kits (Hanging Ear)	1	Set
	User Guide	1	PC
	Warranty Card and Certificate of Conformity	1	PC

# **OPTICAL MODULE**

Product	Model	Description	Unit
		Industrial SFP optical module, 1.25G multi-mode dual fiber	
1.25G	2630-G	850nm, transmission distance: 550m, LC interface, supports	PC
Optical		DDM function and hot plugging.	
Module	2632-G	Industrial SFP optical module, 1.25G single-mode dual fiber	DO
		1310nm, transmission distance: 20km, LC interface, supports	PC



		DDM function and hot plugging.	
		Industrial SFP optical module, 1.25G single-mode single fiber	
	2612-T-G	TX1310nm/ RX1550nm, transmission distance: 20km, LC	PC
		interface, supports DDM function and hot plugging.	
		Industrial SFP optical module, 1.25G single-mode single fiber	
	2613-R-G	TX1550nm/ RX1310nm, transmission distance: 20km, LC	PC
		interface, supports DDM function and hot plugging.	
		Industrial SFP optical module, 1.25G, single-mode single fiber	
	2612-T-G-SC	TX1310nm/ RX1550nm, transmission distance: 20km, SC	PC
		interface, supports DDM function and hot plugging.	
		Industrial SFP optical module, 1.25G, single-mode single fiber	
	2613-R-G-SC	TX1550nm/ RX1310nm, transmission distance: 20km, SC	PC
		interface, supports DDM function and hot plugging.	
		Industrial SFP+ optical module, 10G multi-mode dual fiber	
	6630-G	850nm, transmission distance: 300m, LC interface, supports	PC
		DDM function and hot plugging.	
		Industrial SFP+ optical module, 10G single-mode dual fiber	
10G	7832-G	1310nm, transmission distance: 20km, LC interface, supports	PC
Optical		DDM function and hot plugging.	
Module		Industrial SFP+ optical module, 10G single-mode single fiber	
Module	7832-33-G	TX1330nm/ RX1270nm, transmission distance: 20km, LC	PC
		interface, supports DDM function and hot plugging.	
		Industrial SFP+ optical module, 10G single-mode single fiber	
	7832-27-G	TX1270nm/ RX1330nm, transmission distance: 20km, LC	PC
		interface, supports DDM function and hot plugging.	



## **RELATED PRODUCT**

Model	Description
ONV-IPS38168PFM	L3 managed industrial PoE switch with 12*10/100/1000M RJ45 ports
	and 4*1/10G uplink SFP+ fiber ports. Port 1-8 can support IEEE 802.3
	af/at PoE standard. It can support dual DC redundant power input and
	DIN rail mounting.
	L3 managed industrial PoE switch with 24*10/100/1000M RJ45 ports
ONV-IPS38028PFM	and 4*1/10G uplink SFP+ fiber ports. Port 1-24 can support IEEE 802.3
ONV-1F 330020F1 WI	af/at PoE standard. It built-in power supply and 1U/19" cabinet
	installation.
	L3 managed industrial PoE switch with 48*10/100/1000M RJ45 ports
ONV-IPS38048PFM	and uplink SFP+ fiber ports. Port 1-48 can support IEEE 802.3 af/at PoE
	standard. It built-in power supply and 1U/19" cabinet installation.

## **CONTACT US**

ONV Optical Network Video Technologies (Shenzhen) Co., Ltd.

Tel: 0086-755-33376606

Fax: 0086-755-33376608

WeChat: ONV-PoE-IoT

Email: onv@onv.com.cn

Skype: onv@onv.com.cn

Website: www.onvcom.com

Headquarter Address: Room 1003, Block D, Terra Building, Futian District, Shenzhen

Factory Address: Building B3, Galaxy Artificial Intelligence Industrial Park, No. 333,

Zhongkai 6th Road, Chenjiang Street, Zhongkai High-tech Zone, Huizhou

