#### **Product Datasheet**

# 28-port 10G Uplink Managed Industrial PoE Switch

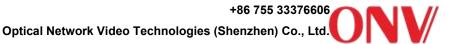
(ONV-IPS56028PFM)



#### **OVERVIEW**

The ONV-IPS56028PFM is a 10G uplink managed industrial PoE switch independently developed by ONV. It has 24\*10/100/1000Base-T adaptive RJ45 ports and 4\*1/10G uplink SFP+ fiber ports. Port 1-24 can support IEEE 802.3 af/at PoE standard, and the single-port PoE power reaches 30W. As a PoE power supply device, it can automatically detect and recognize the power-receiving equipment that meets the standard and supply power through the network cable. It can supply power to PoE terminal equipment such as wireless AP, IP camera, VoIP, and industrial sensors through the network cable and meet the network environment that needs a high-density PoE power supply. It is suitable for intelligent transportation, rail transit, power industry, mining, petroleum, and industrial scenes such as shipping, metallurgy, and green energy construction, forming a cost-effective, stable, and reliable communication network.

The ONV-IPS56028PFM has L2+ network management function, supports IPV4/ IPV6 management, static routing forwarding, complete security protection mechanism, perfect ACL/ QoS policy, and rich VLAN functions for easy management and maintenance. It supports multiple network redundancy protocols STP/ RSTP/ MSTP (<50ms) and (ITU-T



G.8032) ERPS (<20ms) to improve link backup and network reliability. When the one-way network fails, the communication can be quickly restored to ensure the uninterrupted communication of important applications. According to application needs, PoE power supply management, port management, routing address management, port flow control, VLAN division, IGMP, security policy, and other application service configurations are performed through Web, CLI, SNMP, Telnet, and other network management methods.

### **FEATURE**

#### ■ Gigabit access, uplink 1/10G SFP+ fiber port

- Support non-blocking wire-speed forwarding.
- ♦ Support full-duplex based on IEEE802.3x and half-duplex based on Backpressure.
- ♦ Support Gigabit RJ45 port and uplink 1/10G SFP+ fiber port combination, which enables users to flexibly build networking to meet the needs of various scenarios.

#### ■ Smart PoE power supply

- PoE network management, realize PoE port power allocation, priority setting, port power status viewing, time scheduling, etc.
- Comply with IEEE 802.3 af/at PoE standard, automatically identify PoE devices for power supply, and not damage non-PoE devices.
- ♦ The PoE port supports the priority mechanism. When the remaining power is insufficient, the power of the high-priority port is given priority to avoid overloading of the device.
- 24\*10/100/1000Base-T RJ45 ports support PoE power, meeting the PoE power
  requirements of security monitoring, industrial automation systems, wireless coverage
  and other scenarios.

#### Security

- ♦ Port isolation and storm control.
- ♦ IP+MAC+port+VLAN quadruple flexible combination binding function.
- $\diamond$  802.1X authentication provides authentication functions for LAN computers and



controls the authorization status of controlled ports according to the authentication results.

#### Strong business processing capability

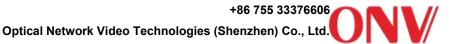
- ♦ Support ERPS ring network and STP/ RSTP/ MSTP to eliminate layer 2 loops and realize link backup.
- Support IEEE802.1Q VLAN, Users can flexibly divide VLAN, Voice VLAN, and QinQ configuration according to their needs.
- Support static and dynamic aggregation to effectively increase link bandwidth, realize load balancing, link backup, and improve link reliability.
- Support QoS, port-based, 802.1P-based and DSCP-based three priority modes and four queue scheduling algorithms: Equ, SP, WRR, and SP+WRR.
- Support ACL to filter data packets by configuring matching rule processing operations and time permissions, and provide flexible security access control policies.
- ♦ Support IGMP SnoopingV1/V2/V3 multicast protocol IGMP to meet the multi-terminal high-definition video surveillance and video conference access requirements.

#### ■ Stable and reliable

- ♦ CCC, CE, FCC, RoHS.
- ♦ Self-developed power supply, high redundancy, providing a long-term and stable PoE power output.
- The user-friendly panel can show the device status through the LED indicator of PWR, SYS, Link, and PoE.
- ♦ Low power consumption, with fan, galvanized steel metal housing, and excellent heat dissipation to ensure stable operation of the switch.

#### ■ Easy O&M management

- Support NMS platform cluster management.
- Support CPU monitoring, memory monitoring, Ping detection, and cable length detection.



- ♦ Support RMON, system log, and port traffic statistics to facilitate network optimization and transformation.
- Support HTTPS, SSLV3, SSHV1/V2, and other encryption methods, making management more secure.
- ♦ Support LLDP to facilitate the network management system to query and judge the communication status of the link.
- Support Web network management, CLI command line (Console, Telnet), SNMP (V1/V2/V3) and other diversified management and maintenance.

### **TECHNICAL SPECIFICATION**

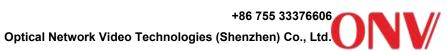
Model	ONV-IPS56028PFM	ONV-IPS56028PFM-at
Interface Characteristics		
	Alarm switch port (FAULT)	
	2*AC100-240V input ports	
Fixed Port	1*Console RS232 port (115200, N, 8,1)	
TIXEU FOIL	4*1/10G uplink SFP+ fiber ports (Data)	
	24*10/100/1000Base-T PoE ports (Data	n/ Power)
	2*DC48-57V input ports (support revers	e polarity protection)
Ethernet Port	Port 1-24 can support 10/100/1000Base	e-T(X) auto-sensing, full/ half duplex
Ethernet Fort	MDI/ MDI-X self-adaption	
	10BASE-T: Cat3,4,5 UTP (≤100 meters	)
Twisted Pair Transmission	100BASE-TX: Cat5 or later UTP (≤100 ı	meters)
	1000BASE-T: Cat5e or later UTP (≤100	meters)
Optical Fiber Port	1/10G SFP+ optical fiber port, default no	o include optical module (optional
Optical Fiber Fort	single-mode/ multi-mode, single fiber/ de	ual fiber optical module. LC)
Optical Fiber Port	Turbo overclocking 2.5G optical module	evnancion and ring notwork
Expansion	Turbo overclocking 2.30 optical module	CAPAIISION AND THE WORK
Optical Cable/ Distance	Optical Cable/ Distance Multi-mode: 850nm/ 0~550m (1.25G), 850nm/ 0~300m(10G), Single-mode	

	1310nm/ 0-40km, 1550nm/ 0-120km.		
Chip Parameter			
Network Management Type	L2+		
	IEEE 802.3 10BASE-T, IEEE 802.3i 10	DBase-T, IEEE 802.3u 100Base-TX,	
Network Protocol	IEEE 802.3ab 1000Base-T, IEEE 802.	3z 1000Base-X, IEEE 802.3ae	
	10GBase-SR/LR, IEEE 802.3x		
Forwarding Mode	Store and Forward (Full wire speed)		
Switching Capacity	128Gbps (non-blocking)		
Forwarding Rate@64byte	95.23Mpps		
CPU(Hz)	800M		
DRAM	1G		
FLASH	128M		
MAC	16K		
Buffer Memory	12M		
Jumbo Frame	12K		
LED Indicator	System: SYS (Yellow), PoE: PoE (Green), Network: Link (Yellow), Fiber port:		
LED IIIUICAIOI	L/A (Green)		
Reset Switch	Yes, press and hold the switch for 10 s	seconds and release it to restore the	
Neset Switch	factory settings		
PoE& Power Supply			
PoE Port	Port 1-24		
PoE Management	PoE working status display, Port PoE on/off, af/at power distribution		
Power Supply Pin	1/2 (+) 3/6(-)		
Max Power Per Port	30W, IEEE 802.3 af/at		
Total PWR / Input Voltage	2*400W/ (AC100-240V)	2*600W/ (AC100-240V)	
Power Consumption	Standby<20W, Full Load<380W	Standby<22W, Full Load<600W	
Power Supply	Built-in power supply, AC100~240V 50-60Hz, 5.0A	Built-in power supply, AC100~240V 50-60Hz 6.6A	

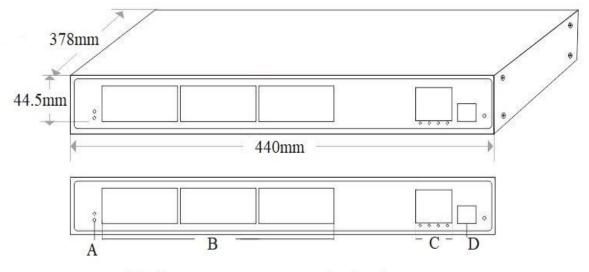
	Alarm switch port, 2*AC power input po	orts, 2*DC48-57V input ports	
Power Input Port	Dual input power port design: AC power supply priority to support anti-reverse		
	connection protection, and automatical	ly switches to DC connection when	
	power fails.		
Physical Parameter			
Operation Temp/ Humidity	-40°C~+75°C, 5%~90% RH Non conde	ensing	
Storage Temp/ Humidity	-40°C~+85°C, 5%~95% RH Non conde	ensing	
Dimension (L*W*H)	440*378*44.5mm		
Net /Gross Weight	5.4kg/ 6.2kg	6.2kg /7.0kg	
Installation	Desktop, 1U/19" cabinet		
Certification& Warranty			
	IEC61000-4-3 (RS):10V/m (80-1000MH	Hz)	
	FCC Part 15/CISPR22 (EN55022): Class A		
	IEC61000-6-2 (Common Industrial Standard)		
	IEC61000-4-9 (Pulsed magnet field): 1000A/m		
	IEC61000-4-10 (Damped oscillation): 3	30A/m 1MHz	
	IEC61000-4-12/18 (Shockwave): CM2.	5kV, DM1kV	
Lightning Protection	Protection level: IP30, Lightning protection: 6KV 8/20us		
	IEC61000-4-4(EFT): Power cable: ±4kV, data cable: ±2kV		
	IEC61000-4-16 (Common-mode transmission): 30V, 300V, 1s		
	IEC61000-4-2 (ESD): ±8kV contact discharge, ±15kV air discharge		
	IEC61000-4-6 (Radio frequency transmission): 10V(150kHz~80MHz)		
	IEC61000-4-8 (Power frequency magnetic field): 100A/m, 1000A/m, 1s-3s		
	IEC61000-4-5 (Surge): Power cable: C	M±4kV/ DM±2kV, data cable: ±4kV	
Mechanical Properties	IEC60068-2-6 (Anti Vibration), IEC6006	68-2-27 (Anti Shock), IEC60068-2-32	
Wednamear Froperties	(Free Fall)		
Certification	CE mark, commercial, CE/LVD EN623	68-1, FCC Part 15 Class A, RoHS	
Warranty	5 years, lifelong maintenance.		
Network Management Feature			

	Port real-time flow management (Flow Interval)
	Broadcast storm suppression based on port rate
	Optical port SFP module DDMI real-time digital diagnosis
Interface	Port EEE Green Ethernet Energy-Saving configuration and status view
	IEEE 802.3x flow control (Full duplex), Port exception protection mechanism
	Limit the rate of incoming and outgoing packet traffic, mini granularity
	is16Kbps and max is 1Gbps
	ARP protocol max 1024 entries
L3 Feature	Static route, RIPv1/v2, RIPng, OSPFv1/v2, OSPFv3
	L2+ network management function, IPV4/ IPV6 dual-stack management
	Port configuration of Access, Trunk, Hybrid, IEEE 802.1q
VLAN	Voice VLAN, GVRP VLAN protocol, Port-based VLAN (4K)
	Protocol-based VLAN, MAC address-based VLAN, QinQ configuration
5	LACP dynamic aggregation, Static aggregation, Max 14 aggregation groups
Port Aggregation	and max 8 ports per group.
	STP BPDU Guard, BPDU filtering and BPDU forwarding
Spanning Tree	STP (IEEE802.1d), RSTP (IEEE802.1w), MSTP (IEEE802.1s)
ERPS Ring Network	ERPS, Recovery time less than 20ms, ITU-T G.8032
	MLD Snooping, Multicast VLAN
Multicast	User quick log out, MVR (Multicast VLAN Registration)
	IGMP Snooping v1/v2/v3 and 1024 multicast groups at most
	Bidirectional traffic mirroring for basic ports
Mirroring	Supports 1-to-multiple mirroring, supports up to 4 port sessions
	Flow-based rate limiting, Flow-based redirection
	Queue scheduling algorithm (SP, WRR, SP+WRR)
QoS	Flow-based packet filtering, 8*Output queues of each port
	802.1p/ DSCP priority mapping, Diff-Serv QoS, Priority mark/ remark
4.01	ACL distribution based on port and VLAN
ACL	L2-L4 packet filtering function, matching the first 80 bytes message, and

	provides ACL definitions based on source MAC address, destination MAC
	address, source IP address, destination IP address, IP protocol type,
	TCP/UDP port, TCP/UDP port range, VLAN, etc.
	Port based IEEE802.1X authentication
	SSL guarantees data transmission security
	Quad binding function of IP+MAC+VLAN+ports
	MAC address learning limit, MAC address black hole
	IP Source Guard function, AAA& RADIUS certification
Security	Anti DoS attack, Port broadcast message suppression
	Hierarchical user management and password protection
	SSH 2.0 provides a secure encrypted channel for user login
	Host data backup mechanism, ARP intrusion detection function
	Port isolation, IP source address protection, ARP message speed limit
	function
DHCP	DHCP Client, DHCP Snooping, DHCP Server
	Link Layer Discovery Protocol (LLDP)
	NTP clock, Web network management (https)
	FTP, TFTP file upload and download management
Management	Console/ Telnet/ CLI/ SSH command line configuration
	ONV NMS platform cluster management (LLDP+SNMP)
	One click restore, Viewing CPU Instant Utilization Status
	Office click restore, viewing CFO instant officeation status
	SNMP V1/V2/V3, Cable status check, Ping detection, System work log
	SNMP V1/V2/V3, Cable status check, Ping detection, System work log
System	SNMP V1/V2/V3, Cable status check, Ping detection, System work log Web browser: Mozilla Firefox 2.5 or higher, Google Chrome V42 or higher,
System	SNMP V1/V2/V3, Cable status check, Ping detection, System work log Web browser: Mozilla Firefox 2.5 or higher, Google Chrome V42 or higher, Cat5 and above Ethernet cable

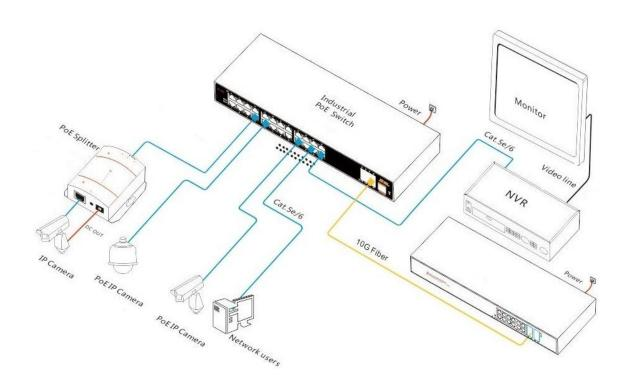


# **DIMENSION**



- A. Work indicator
- B. 24\*10/100/1000M PoE ports
- C. 4\*1/10G SFP+ fiber ports
- D. Console port

### **APPLICATION**



# **ORDERING INFORMATION**

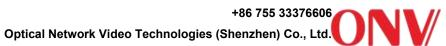
Model	Description	Built-in Power Supply
ONV-IPS56028PFM	L2+ managed industrial PoE switch with 24*10/100/1000M RJ45 ports and 4*1/10G uplink	2*400W
ONV-IPS56028PFM-at	SFP+ fiber ports. Port 1-24 can support IEEE 802.3 af/at PoE standard. It built-in redundant dual power supply and standard 1U/19" cabinet installation.	2*600W
<b>Note:</b> The optical module is not included and needs to be purchased separately.		

# **PACKING LIST**

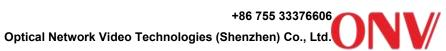
	Content	Qty	Unit
	28-port 10G uplink managed industrial PoE switch	1	Set
	RJ45-DB9 Adapter Cable	1	PC
Packing List	AC Power Cable	1	PC
	Mounting Kits (Hanging Ear)	1	Set
	User Guide	1	PC
	Warranty Card and Certificate of Conformity	1	PC

# **OPTICAL MODULE**

Product	Model	Description	Unit
		Industrial SFP optical module, 1.25G multi-mode dual fiber	
1.25G	2630-G	850nm, transmission distance: 550m, LC interface, supports	PC
Optical		DDM function and hot plugging.	
Module	2002	Industrial SFP optical module, 1.25G single-mode dual fiber	D0
	2632-G	1310nm, transmission distance: 20km, LC interface, supports	PC



		DDM function and hot plugging.	
		Industrial SFP optical module, 1.25G single-mode single fiber	
	2612-T-G	TX1310nm/ RX1550nm, transmission distance: 20km, LC	PC
		interface, supports DDM function and hot plugging.	
		Industrial SFP optical module, 1.25G single-mode single fiber	
	2613-R-G	TX1550nm/ RX1310nm, transmission distance: 20km, LC	PC
		interface, supports DDM function and hot plugging.	
		Industrial SFP optical module, 1.25G, single-mode single fiber	
	2612-T-G-SC	TX1310nm/ RX1550nm, transmission distance: 20km, SC	PC
		interface, supports DDM function and hot plugging.	
		Industrial SFP optical module, 1.25G, single-mode single fiber	
	2613-R-G-SC	TX1550nm/ RX1310nm, transmission distance: 20km, SC	PC
		interface, supports DDM function and hot plugging.	
		Industrial SFP+ optical module, 10G multi-mode dual fiber	
	6630-G	850nm, transmission distance: 300m, LC interface, supports	PC
		DDM function and hot plugging.	
		Industrial SFP+ optical module, 10G single-mode dual fiber	
100	7832-G	1310nm, transmission distance: 20km, LC interface, supports	PC
10G Optical		DDM function and hot plugging.	
Module		Industrial SFP+ optical module, 10G single-mode single fiber	
Module	7832-33-G	TX1330nm/ RX1270nm, transmission distance: 20km, LC	PC
		interface, supports DDM function and hot plugging.	
		Industrial SFP+ optical module, 10G single-mode single fiber	
	7832-27-G	TX1270nm/ RX1330nm, transmission distance: 20km, LC	PC
		interface, supports DDM function and hot plugging.	



### **RELATED PRODUCT**

Model	Description
	L2+ managed industrial PoE switch with 24*10/100/1000M RJ45 ports
	and 8*100/1000M SFP fiber combo ports and 4*1/10G uplink SFP+
ONV-IPS56036PFM	fiber ports. Port 1-24 can support IEEE 802.3 af/at PoE standard. It
	can support 2AC+DC redundant power supply input and standard
	1U/19" cabinet installation.
	L2+ managed industrial PoE switch with 48*10/100/1000M RJ45 ports
ONV-IPS56052PFM	and 4*1/10G uplink SFP+ fiber ports. Port 1-48 can support IEEE
	802.3 af/at PoE standard. It can support 2AC+DC redundant power
	supply input and standard 1U/19" cabinet installation.

### **CONTACT US**

ONV Optical Network Video Technologies (Shenzhen) Co., Ltd.

Tel: 0086-755-33376606

Fax: 0086-755-33376608

WeChat: ONV-PoE-IoT

Email: onv@onv.com.cn

Skype: onv@onv.com.cn

Website: www.onvcom.com

Headquarter Address: Room 1003, Block D, Terra Building, Futian District, Shenzhen

Factory Address: Building B3, Galaxy Artificial Intelligence Industrial Park, No. 333,

Zhongkai 6th Road, Chenjiang Street, Zhongkai High-tech Zone, Huizhou

