## **Product Datasheet**

# 16-port Gigabit Managed Industrial PoE Switch

(ONV-IPS53168PFM)



## **OVERVIEW**

The ONV-IPS53168PFM is a Gigabit managed industrial PoE switch independently developed by ONV. It has 8\*100/1000Base-X SFP fiber ports and 8\*10/100/1000Base-T adaptive RJ45 ports. Port 1-8 can support IEEE 802.3 af/at PoE standard and the single-port PoE power up to 30W. As a PoE power supply device, it can automatically detect and recognize the power-receiving equipment that meets the standard and supply power through the network cable. It can supply power to PoE terminal equipment such as wireless AP, IP cameras, VoIP phones, industrial sensors through a network cable, and meet the network environment that needs a high-density PoE power supply. It is suitable for intelligent transportation, rail transit, electric power, mining, metallurgy, and green energy, industrial scenes such as construction setting up a cost-effective and stable communication network.

The ONV-IPS53168PFM has L2+ network management function to support IPV4/ IPV6

management, static route forwarding, complete security protection mechanism, complete ACL/ QoS policy, and rich VLAN functions for easy management and maintenance. Supports multiple network redundancy protocols STP/RSTP/MSTP (<50ms) and (ITU-T G.8032) ERPS (<20ms) to improve link backup and network reliability. Communication can be quickly restored when a one-way network fails Ensure uninterrupted communication for important applications. According to application needs, PoE power supply management can be performed through Web, CLI, SNMP, Telnet, etc., and application configurations such as port management, routing address management, port flow control, VLAN division, IGMP, and security policies can be performed.

## **FEATURE**

#### ■ Gigabit access, uplink SFP fiber port

- Support non-blocking wire-speed forwarding.
- ♦ Support full-duplex based on IEEE 802.3x and half-duplex based on Backpressure.
- Support Gigabit RJ45 port and SFP fiber port combination, which enables users to flexibly build networking to meet the needs of various scenarios.

#### ■ Smart PoE power supply

- ◇ PoE network management, realize PoE port power allocation, priority setting, port power status viewing, time scheduling, etc.
- Comply with IEEE 802.3 af/at PoE standard, automatically identify PoE devices for power supply, and not damage non-PoE devices.
- The PoE port supports the priority mechanism. When the remaining power is insufficient, the power of the high-priority port is given priority to avoid overloading of the device.
- 8\*10/100/1000Base-T RJ45 ports support PoE power, meeting the PoE power
  requirements of security monitoring, industrial automation systems, wireless coverage
  and other scenarios.

#### Strong business processing capability

- Support ERPS ring network and STP/RSTP/MSTP to eliminate layer 2 loops and realize link backup.
- Support IEEE802.1Q VLAN, Users can flexibly divide VLAN, Voice VLAN, and QinQ configuration according to their needs.
- Support static and dynamic aggregation to effectively increase link bandwidth, realize load balancing, link backup, and improve link reliability.
- Support QoS, port-based, 802.1P-based, and DSCP-based three priority modes and four queue scheduling algorithms: Equ, SP, WRR, and SP+WRR.
- Support ACL to filter data packets by configuring matching rule processing operations and time permissions, and provide flexible security access control policies.
- ♦ Support IGMP V1/V2/V3 multicast protocol, IGMP Snooping meets multi-terminal high-definition video surveillance and video conference access requirements.

#### Security

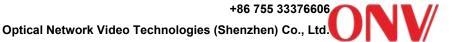
- ♦ Support port isolation and port broadcast storm suppression.
- ♦ IP+MAC+port+VLAN quadruple flexible combination binding function.
- 802.1X authentication provides authentication functions for LAN computers and
   controls the authorization status of controlled ports according to the authentication
   results.

#### ■ Stable and reliable

- ♦ CCC, CE, FCC, RoHS.
- ♦ The user-friendly panel can show the device status through the LED indicator of PWR, SYS, Link, L/A, and PoE.
- ♦ Low power consumption, aluminum alloy housing, and excellent heat dissipation to ensure the stable operation of the switch.

### ■ Easy O&M management

 Support CPU monitoring, memory monitoring, Ping detection, and cable length detection.



- ♦ HTTPS, SSLV3, SSHV1/V2, and other encryption methods are more secure in management.
- ♦ RMON, system log, and port traffic statistics are convenient for network optimization and transformation.
- ♦ LLDP is convenient for the network management system to query and judge the communication status of the link.
- ♦ Support diverse management and maintenance methods such as Web network management, CLI command line (Console, Telnet), SNMP (V1/V2/V3), Telnet, etc.

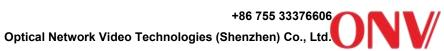
## **TECHNICAL SPECIFICATION**

Model	ONV-IPS53168PFM		
Interface Characteristics			
	Power failure alarm switch port (FAULT)		
	1*Console RS232 port (115200, N, 8,1)		
Fixed Port	8*10/100/1000Base-T PoE ports (Data/ Power)		
	8*100/1000Base-X uplink SFP fiber ports (Data)		
	2*DC48-57V input ports (support reverse connection protection)		
Ethernet Port	Port 1-8 can support 10/100/1000Base-T(X) auto-sensing, full/ half duplex		
	MDI/ MDI-X self-adaption		
	10BASE-T: Cat3,4,5 UTP (≤100 meters)		
Twisted Pair Transmission	100BASE-TX: Cat5 or later UTP (≤100 meters)		
	1000BASE-T: Cat5e/6 or later UTP (≤100 meters)		
Optical Fiber Port	Gigabit optical fiber port, default no include optical modules (optional		
Optical Fiber Fort	single-mode/ multi-mode, single fiber/ dual fiber optical module. LC)		
Optical Fiber Port	Turbo overclocking 2.5G optical module expansion and ring network		
Expansion	Turbo overclocking 2.5G optical module expansion and mig network		
Ontical Cable/ Distance	Multi-mode: 850nm/ 0-550m, Single-mode: 1310nm/ 0-40km, 1550nm/		
Optical Cable/ Distance	0-120km.		

Chip Parameter				
Network Management Type	L2+			
Network Protocol	IEEE 802.3 10BASE-T, IEEE 802.3i 10Base-T, IEEE 802.3u 100Base-TX, IEEE 802.3ab 1000Base-T, IEEE 802.3z 1000Base-X, IEEE 802.3x			
Forwarding Mode	Store and Forward (Full wire speed)			
Switching Capacity	128Gbps (non-blocking)			
Forwarding Rate@64byte	23.81Mpps			
CPU	800MHz			
DRAM	1G			
FLASH	128M			
MAC	16K			
Buffer Memory	12M			
Jumbo Frame	12K			
LED Indicator	System: SYS (Green), Network: Link (Yellow), PoE: PoE (Green), Fiber port: L/A (Green)			
Reset Switch	Yes, press and hold the switch for 10 seconds and release it to restore the factory settings			
PoE& Power Supply				
PoE Port	Port 1-8			
PoE Management	Port PoE real-time load power display, Port PoE output on/off, PoE work and time scheduling			
Power Supply Pin	1/2(+) 3/6 (-)			
Max Power Per Port	30W, IEEE 802.3 af/at			
Power Consumption	Standby<13W, full load af<120W, at<240W			
Input Voltage/ Interface	DC48-57V, 6P industrial Phoenix terminal, support anti-reverse protection.			
Power Supply	No, optional 48V/120W or 48V/240W industrial power supply			
Physical Parameter				
Operation Temp/ Humidity	-40~+75°C, 5%~90% RH non condensing			



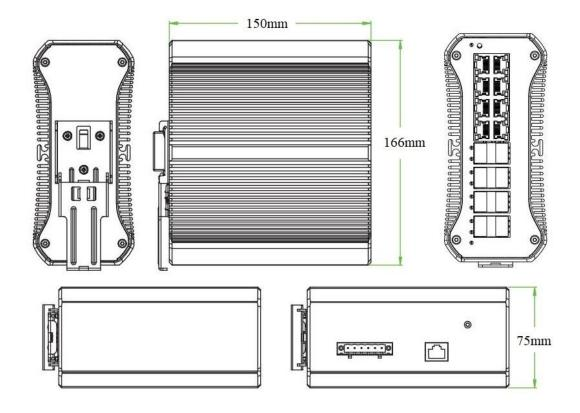
	www.onvcom.com		
Storage Temp/ Humidity	-40~+80°C, 5%~95% RH non condensing		
Dimension (L*W*H)	166*150*75mm		
Net /Gross Weight	1.8kg/ 2.1kg		
Installation	Desktop, 35mm DIN Rail		
Certification& Warranty			
	IEC61000-4-3 (RS):10V/m (80-1000MHz)		
	FCC Part 15/CISPR22 (EN55022): Class A		
	IEC61000-6-2 (Common Industrial Standard)		
	IEC61000-4-9 (Pulsed magnet field): 1000A/m		
	IEC61000-4-10 (Damped oscillation): 30A/m 1MHz		
	IEC61000-4-12/18 (Shockwave): CM2.5kV, DM1kV		
Lightning Protection	Protection level: IP40, Lightning protection: 6KV 8/20us		
	IEC61000-4-4(EFT): Power cable: ±4kV, data cable: ±2kV		
	IEC61000-4-16 (Common-mode transmission): 30V, 300V, 1s		
	IEC61000-4-2 (ESD): ±8kV contact discharge, ±15kV air discharge		
	IEC61000-4-6 (Radio frequency transmission): 10V(150kHz~80MHz)		
	IEC61000-4-8 (Power frequency magnetic field): 100A/m, 1000A/m, 1s-3s		
	IEC61000-4-5 (Surge): Power cable: CM±4kV/ DM±2kV, data cable: ±4kV		
Machanical Dranartica	IEC60068-2-6 (Anti Vibration), IEC60068-2-27 (Anti Shock),		
Mechanical Properties	IEC60068-2-32 (Free Fall)		
Certification	CE mark, commercial, CE/LVD EN62368-1, FCC Part 15 Class A, RoHS		
Warranty	5 years, lifelong maintenance.		
Network Management Fea	ture		
	Port real-time flow management (Flow Interval)		
	Broadcast storm suppression based on port rate		
Interface	Optical port SFP module DDMI real-time digital diagnosis		
interrace	Port EEE Green Ethernet Energy-Saving configuration and status view		
	IEEE802.3x flow control (Full duplex), Port exception protection		
	mechanism		



	Limit the rate of incoming and outgoing packet traffic, with mini granularity		
	of 16Kbps and max of 1Gbps		
	ARP protocol max 1024 entries		
L3 Feature	Static routing/ default routing max 128 entries		
	L2+ network management, IPV4/IPV6 dual stack management		
	VLAN based on MAC, VLAN based on the protocol		
VLAN	Port configuration of Access, Trunk, Hybrid. GVRP VLAN protocol		
	(4K) VLAN based on port, IEEE802.1q, Voice VLAN, QinQ configuration		
Dort Assurantias	LACP, Static aggregation, Max 8 aggregation groups and max 8 ports per		
Port Aggregation	group.		
	STP BPDU Guard, BPDU filtering and BPDU forwarding		
Spanning Tree	STP (IEEE802.1d), RSTP (IEEE802.1w), MSTP (IEEE802.1s)		
ERPS Ring Network	ERPS, Recovery time less than 20ms, ITU-T G.8032		
	Multicast VLAN, User quick log out, MVR (Multicast VLAN Registration)		
Multicast	MLD Snooping, IGMP Snooping v1/v2/v3 and 1024 multicast groups at		
	most		
N. Aliana anima	Bidirectional traffic mirroring for basic ports		
Mirroring	one-to-multiple mirroring, supports up to 4 port sessions		
	Flow-based Rate Limiting, Flow-based redirection		
0.00	Queue Scheduling Algorithm (SP, WRR, SP+WRR)		
QoS	Flow-based Packet Filtering, 8*Output queues of each port		
	802.1p/ DSCP priority mapping, Diff-Serv QoS, Priority Mark/ Remark		
	ACL distribution based on port and VLAN		
	L2-L4 packet filtering function, matching the first 80 bytes message, and		
ACL	provides ACL definitions based on source MAC address, destination MAC		
	address, source IP address, destination IP address, IP protocol type,		
	TCP/UDP port, TCP/UDP port range, VLAN, etc.		
Conumity	SSL guarantees data transmission security		
Security	Quad binding function of IP+MAC+VLAN+ports		

	Port isolation, Port based IEEE802.1X authentication	
	MAC address learning limit, MAC address black hole	
	IP Source Guard function, AAA& RADIUS certification	
	Anti DoS attack, Port broadcast message suppression	
	Hierarchical user management and password protection	
	SSH 2.0 provides a secure encrypted channel for user login	
	Host data backup mechanism, ARP intrusion detection function	
	IP source address protection, ARP message speed limit function	
DHCP	DHCP Client, DHCP Snooping, DHCP Server	
	Link Layer Discovery Protocol(LLDP)	
	One click restore, Web network management (https)	
	ONV NMS platform cluster management (LLDP+SNMP)	
Management	Cable status check, Viewing CPU Instant Utilization Status	
	Ping detection, System work log, NTP clock, SNMP V1/V2/V3	
	Console/ AUX Modem/ Telnet/ CLI command line configuration	
	FTP, TFTP, Xmodem, SFTP file upload and download management	
	Web browser: Mozilla Firefox 2.5 or higher, Google Chrome V42 or higher,	
	Cat5 and above Ethernet cable	
System	TCP/IP, network adapter, and network operating system (such as	
	Microsoft Windows, Linux, Mac OS X) installed on each computer in the	
	network Cat5 and above Ethernet cable	

# **DIMENSION**



**APPLICATION** 

# **ORDERING INFORMATION**

Model	Description	Recommended Power Supply
ONV-IPS53168PFM	L2+ managed industrial PoE switch with 8*100/1000M uplink SFP fiber ports and 8*10/100/1000M RJ45 ports.  Port 1-8 can support IEEE 802.3 af/at PoE standard. It can support dual DC redundant power input (Phoenix terminal connection) and DIN rail mounting.	120W/240W

**Note:** The optical module and power supply are not included and need to be purchased.

# **PACKING LIST**

	Content	Qty	Unit
Packing List	16-port Gigabit managed industrial PoE switch	1	Set
	RJ45-DB9 Adapter Cable	1	PC
	User Guide	1	PC
	Warranty Card and Certificate of Conformity	1	PC

# **OPTICAL MODULE**

Product	Model	Description	Unit
4.050	2630-G	Industrial SFP optical module, 1.25G multi-mode dual fiber 850nm, transmission distance: 550m, LC interface. supports DDM function and hot plugging.	PC
1.25G Optical 2632-G Module	2632-G	Industrial SFP optical module, 1.25G single-mode dual fiber 1310nm, transmission distance: 20km, LC interface. supports DDM function and hot plugging.	PC
	2612-T-G	Industrial SFP optical module, 1.25G single-mode single fiber TX1310nm/ RX1550nm, transmission distance: 20km, LC	PC

	interface. supports DDM function and hot plugging.	
	Industrial SFP optical module, 1.25G single-mode single fiber	
2613-R-G	TX1550nm/ RX1310nm, transmission distance: 20km, LC	PC
	interface. supports DDM function and hot plugging.	
	Industrial SFP optical module, 1.25G single-mode single fiber	
2612-T-SC-G	TX1310nm/ RX1550nm, transmission distance: 20km, SC	PC
	interface. supports DDM function and hot plugging.	
	Industrial SFP optical module, 1.25G single-mode single fiber	
2613-R-SC-G	TX1550nm/ RX1310nm, transmission distance: 20km, SC	PC
	interface. supports DDM function and hot plugging.	

www.onvcom.com

# **POWER SUPPLY**

Product	Model	Description	Unit
120W DIN Rail Industrial Power Supply	GWS-DP120-48	DIN Rail 120W single set of output power supply Input Voltage: AC100V~240V 50-60Hz, 2.3A Output Voltage: DC48V, 2.5A Operation Temperature: -40℃ to +70℃	PC
240W DIN Rail Industrial Power Supply	GWS-DP240-48	DIN Rail 240W single set of output power supply Input Voltage: AC100V~240V 50-60Hz, 3.0A Output Voltage: DC48V, 5.0A Operation Temperature: -40℃ to +70℃	PC

# **CONTACT US**

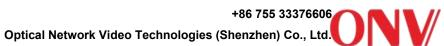
ONV Optical Network Video Technologies (Shenzhen) Co., Ltd.

Tel: 0086-755-33376606

Fax: 0086-755-33376608

WeChat: ONV-PoE-IoT

Email: onv@onv.com.cn



Skype: onv@onv.com.cn

Website: www.onvcom.com

Headquarter Address: Room 1003, Block D, Terra Building, Futian District, Shenzhen

Factory Address: Building B3, Galaxy Artificial Intelligence Industrial Park, No. 333,

Zhongkai 6th Road, Chenjiang Street, Zhongkai High-tech Zone, Huizhou

