Product Datasheet

36-port 10G Uplink Managed Industrial PoE Switch

(ONV-IPS58036PFM)



OVERVIEW

The ONV-IPS58036PFM is a 10G uplink managed industrial PoE switch independently developed by ONV. It has 24*10/100/1000Base-T adaptive RJ45 ports and 8*100/1000Base-X SFP fiber combo ports and 4*1/10G uplink SFP+ fiber ports. Port 1-24 can support IEEE 802.3 af/at PoE standard and single port PoE power reaches 30W. As a PoE power supply device, it can automatically detect and recognize the power-receiving equipment that meets the standard and supply power through the network cable. It can supply power to PoE terminal equipment such as wireless AP, IP camera, VoIP, and industrial sensors through the network cable, and meet the network environment that needs a high-density PoE power supply. It is suitable for intelligent transportation, rail transit, power industry, mining, petroleum, and industrial scenes such as shipping, metallurgy, and green energy construction forming a cost-effective, stable, and reliable communication network.

ONV-IPS58036PFM has L3 network management function, supports IPV4/ IPV6 management, dynamic/ static routing forwarding, complete security protection mechanism, perfect ACL/ QoS policy, and rich VLAN functions for easy management and maintenance. It supports multiple network redundancy protocols STP/ RSTP/ MSTP (<50ms) and (ITU-T G.8032) ERPS (<20ms) to improve link backup and network reliability. When the one-way network fails, the communication can be quickly restored to ensure the uninterrupted communication of important applications. According to application needs, PoE power



supply management, port management, routing address management, port flow control, VLAN division, IGMP, security policy, and other application service configurations are performed through Web, CLI, SNMP, Telnet, and other network management methods.

FEATURE

■ Gigabit access, uplink 1/10G SFP+ fiber port

- Support non-blocking wire-speed forwarding.
- ♦ Support full-duplex based on IEEE802.3x and half-duplex based on Backpressure.
- Support Gigabit RJ45 port and RJ45/SFP combo port and 1/10G uplink SFP+ fiber port combination, which enables users to flexibly build networking to meet the needs of various scenarios.

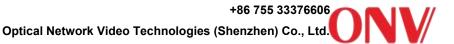
■ Smart PoE power supply

- ◇ PoE network management, realize PoE port power allocation, priority setting, port power status viewing, time scheduling, etc.
- Comply with IEEE 802.3 af/at PoE standard, automatically identify PoE devices for power supply, and not damage non-PoE devices.
- 24*10/100/1000Base-T RJ45 ports, meeting the needs of security monitoring, teleconferencing system, wireless coverage, and other scenarios.
- Priority system for PoE port, it will supply power to the high priority level port first when the power budget is insufficient and avoid overwork of the device.

Security

- ♦ Port isolation and storm control.
- ♦ IP+MAC+port+VLAN quadruple flexible combination binding function.
- 802.1X authentication provides authentication functions for LAN computers and
 controls the authorization status of controlled ports according to the authentication
 results.

Strong business processing capability



- ♦ Support ERPS ring network and STP/ RSTP/ MSTP to eliminate layer 2 loops and realize link backup.
- Support IEEE802.1Q VLAN, Users can flexibly divide VLAN, Voice VLAN, and QinQ configuration according to their needs.
- Support static and dynamic aggregation to effectively increase link bandwidth, realize load balancing, link backup, and improve link reliability.
- Support QoS, port-based, 802.1P-based and DSCP-based three priority modes and four queue scheduling algorithms: Equ, SP, WRR, and SP+WRR.
- Support ACL to filter data packets by configuring matching rule processing operations and time permissions, and provide flexible security access control policies.
- ♦ Support IGMP SnoopingV1/V2/V3 multicast protocol IGMP to meet the multi-terminal high-definition video surveillance and video conference access requirements.

■ Stable and reliable

- ♦ CCC, CE, FCC, RoHS.
- Self-developed power supply, high redundancy, providing a long-term and stable PoE power output.
- ♦ The user-friendly panel can show the device status through the LED indicator of PWR, SYS, Link, and PoE.
- ♦ Low power consumption, with fan, galvanized steel metal housing, and excellent heat dissipation to ensure stable operation of the switch.

■ Easy O&M management

- ♦ Support NMS platform cluster management.
- Support CPU monitoring, memory monitoring, Ping detection, and cable length detection.
- ♦ Support RMON, system log, and port traffic statistics to facilitate network optimization and transformation.
- Support HTTPS, SSLV3, SSHV1/V2, and other encryption methods, making management more secure.



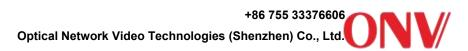
- ♦ Support LLDP to facilitate the network management system to query and judge the communication status of the link.
- ♦ Support Web network management, CLI command line (Console, Telnet), SNMP (V1/V2/V3) and other diversified management and maintenance.

TECHNICAL SPECIFICATION

Model	ONV-IPS58036PFM	ONV-IPS58036PFM-at	
Interface Characteristics			
	2*AC100-240V input ports		
	1*Console RS232 port (115200, N, 8,	1)	
	Power failure alarm switch port (FAULT)		
Fixed Port	4*1/10G uplink SFP+ fiber ports (Data	a)	
	8*100/1000M SFP fiber combo ports	(Data)	
	24*10/100/1000M RJ45 ports (Data/ F	Power)	
	2*DC48-57V input ports (support reve	erse polarity protection)	
Ethernet Port	Port 1-24 can support 10/100/1000Ba	ase-T(X) auto-sensing, full/ half duplex	
Ellemet Fort	MDI/ MDI-X self-adaption		
	10BASE-T: Cat3,4,5 UTP (≤100 meter	ers)	
Twisted Pair Transmission	100BASE-TX: Cat5 or later UTP (≤100 meters)		
	1000BASE-T: Cat5e/6 or later UTP (≤100 meters)	
Ontinal Fiber Port	1/10G SFP+ optical fiber port, default	no include optical module (optional	
Optical Fiber Port	single-mode/ multi-mode, single fiber/	dual fiber optical module. LC)	
Optical Fiber Port	Turbo everelooking 2.5C entired mode	ula avnancian and ring naturark	
Expansion	Turbo overclocking 2.5G optical modu	die expansion and mig network	
Ontinal Cable/ Distance	Multi-mode: 850nm/ 0-550m, 850nm/	0-300m(10G), Single-mode: 1310nm/	
Optical Cable/ Distance	0-40km, 1550nm/ 0-120km.		
Chip Parameter			
Network Management	L3		

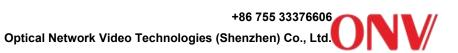
Туре			
	IEEE 802.3 10BASE-T, IEEE 802.3i 10Base-T, IEEE 802.3u 100Base-TX,		
Network Protocol	IEEE 802.3ab 1000Base-T, IEEE 802.3z 1000Base-X, IEEE 802.3ae		
	10GBase-LR/SR, IEEE 802.3x		
Forwarding Mode	Store and Forward (Full wire speed)		
Switching Capacity	128Gbps (non-blocking)		
Forwarding Rate@64byte	95.23Mpps		
CPU	800M		
DRAM	1G		
FLASH	128M		
MAC	16K		
Buffer Memory	12M		
Jumbo Frame	12K		
LED to disease.	Power: PWR (Yellow), System: SYS (Yellow), Network: Link/Act (Yellow),		
LED Indicator	PoE: PoE (Green), Fiber port: L/A (Green)		
Reset Switch	Yes, press and hold the switch for 10 seconds and release it to restore the		
iveset owitch	factory settings		
PoE& Power Supply			
PoE Port	Port 1-24		
PoE Management	PoE working status display, Port PoE on/off, af/at power distribution		
Power Supply Pin	1/2 (+) 3/6(-)		
Max Power Per Port	30W, IEEE 802.3 af/at		
Total PWR/ Input Voltage	2*400W/ (AC100-240V)	2*600W/ (AC100-240V)	
Power Consumption	Standby<20W, Full Load<380W	Standby<22W, Full Load<600W	
Douger Cumply	Built-in power supply, AC100~240V	Built-in power supply, AC100~240V	
Power Supply	50-60Hz, 5.0A	50-60Hz, 6.6A	
	Alarm switch port, 2*AC power input ports, 2*DC48-57V input ports		
Power Input Port	Dual input power port design: AC power supply priority to support		
	anti-reverse connection protection, and automatically switches to DC		

	connection when power fails.		
Physical Parameter			
Operation Temp/ Humidity	-40°C~+75°C, 5%~90% RH non condensing		
Storage Temp/ Humidity	-40°C~+85°C, 5%~95% RH non co	ondensing	
Dimension (L*W*H)	440*378*44.5mm		
Net /Gross Weight	5.5kg/ 6.3kg	6.3kg/ 7.1kg	
Installation	Desktop, 1U/19" cabinet		
Certification& Warranty			
	IEC61000-4-3 (RS): 10V/m (80-10	00MHz)	
	FCC Part 15/CISPR22 (EN55022):	Class A	
	IEC61000-6-2 (Common Industrial	Standard)	
	IEC61000-4-9 (Pulsed magnet field): 1000A/m		
	IEC61000-4-10 (Damped oscillation): 30A/m 1MHz		
	IEC61000-4-12/18 (Shockwave): CM2.5kV, DM1kV		
Lightning Protection	Protection level: IP30, Lightning protection: 6KV 8/20us		
	IEC61000-4-4(EFT): Power cable: ±4kV, data cable: ±2kV		
	IEC61000-4-16 (Common-mode transmission): 30V, 300V, 1s		
	IEC61000-4-2 (ESD): ±8kV contact discharge, ±15kV air discharge		
	IEC61000-4-6 (Radio frequency transmission): 10V(150kHz~80MHz)		
	IEC61000-4-8 (Power frequency magnetic field): 100A/m, 1000A/m, 1s-3s		
	IEC61000-4-5 (Surge): Power cable: CM±4kV/ DM±2kV, data cable: ±4kV		
Mechanical Properties	IEC60068-2-6 (Anti Vibration), IEC	60068-2-27 (Anti Shock), IEC60068-2-32	
iviectianical Properties	(Free Fall)		
Certification	CE mark, commercial, CE/LVD EN62368-1, FCC Part 15 Class A, RoHS		
Warranty	5 years, lifelong maintenance.		
Network Management Feat	ture		
	Port real-time flow management (F	low Interval)	
Interface	Broadcast storm suppression based on port rate		
	Optical port SFP module DDMI real-time digital diagnosis		

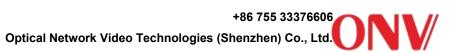


	00110000	0000
www.	onvcom	.com

	Port EEE Green Ethernet Energy-Saving configuration and status view
	IEEE802.3x flow control (Full duplex), Port exception protection mechanism
	Limit the rate of incoming and outgoing packet traffic, mini granularity
	is16Kbps and max is 1Gbps
	ARP protocol, max 1024 entries
	IPV4/IPV6 VRRP, max group is 255
	Pingv6, Telnetv6, TFTPv6, DNSv6, ICMPv6
	IPV4/IPV6 VLANIF interface supports up to 64
105	IPV4 Equal Cost Routing, NG protocol, max 1024 entries
L3 Feature	IPV4/IPV6 static route/ default route, support up to 64 entries
	IPV4 dynamic routing, RIPv1/v2, OSPFv2, routing 500 entries
	L3 network management function, IPV4/IPV6 dual-stack management
	L3 routing and forwarding, support communication between different network
	segments and different VLAN
	VLAN based on MAC, VLAN based on the protocol
VLAN	GVRP VLAN protocol, Port configuration of Access, Trunk, Hybrid
	(4K) VLAN based on port, IEEE802.1q, Voice VLAN, QinQ configuration
Dout Assurance in	LACP dynamic aggregation, Static aggregation, Max 14 aggregation groups
Port Aggregation	and max 8 ports per group.
Coordina Tros	STP BPDU Guard, BPDU filtering and BPDU forwarding
Spanning Tree	STP (IEEE802.1d), RSTP (IEEE802.1w), MSTP (IEEE802.1s)
ERPS Ring Network	ERPS, Recovery time less than 20ms, ITU-T G.8032
	MLD Snooping, Multicast VLAN
Multicast	User quick log out, MVR (Multicast VLAN Registration)
	IGMP Snooping v1/v2/v3 and 1024 multicast groups at most
Mirroring	Bidirectional traffic mirroring for basic ports
Mirroring	Supports 1-to-multiple mirroring, supports up to 4 port sessions
0.05	Flow-based rate limiting, Flow-based redirection
QoS	Queue scheduling algorithm (SP, WRR, SP+WRR)

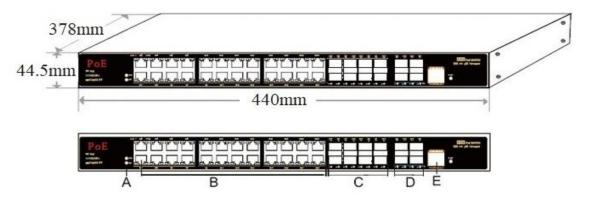


	Flow-based packet filtering, 8*Output queues of each port
	802.1p/ DSCP priority mapping, Diff-Serv QoS, Priority mark/ remark
	ACL distribution based on port and VLAN
	L2-L4 packet filtering function, matching the first 80 bytes message, and
ACL	provides ACL definitions based on source MAC address, destination MAC
	address, source IP address, destination IP address, IP protocol type,
	TCP/UDP port, TCP/UDP port range, VLAN, etc.
	Port based IEEE802.1X authentication
	SSL guarantees data transmission security
	Quad binding function of IP+MAC+VLAN+ports
	MAC address learning limit, MAC address black hole
Coourity	IP Source Guard function, AAA& RADIUS certification
Security	Hierarchical user management and password protection
	SSH 2.0 provides a secure encrypted channel for user login
	Host data backup mechanism, ARP intrusion detection function
	IP source address protection, ARP message speed limit function
	Port isolation, Anti DoS attack, Port broadcast message suppression
DHCP	DHCP Client, DHCP Snooping, DHCP Server
	NTP clock, Viewing CPU Instant Utilization Status
	FTP, TFTP file upload and download management
	One click restore, Web network management (https)
Management	Cable status check, Ping detection, System work log
	Console/ Telnet/ CLI/ SSH command line configuration
	SNMP V1/V2/V3, Link Layer Discovery Protocol(LLDP)
	ONV-NMS platform cluster management (LLDP+SNMP)
	Web browser: Mozilla Firefox 2.5 or higher, Google Chrome V42 or higher,
System	Cat5 and above Ethernet cable
System	TCP/IP, network adapter, and network operating system (such as Microsoft
	Windows, Linux, Mac OS X) installed on each computer in the network Cat5



and above Ethernet cable

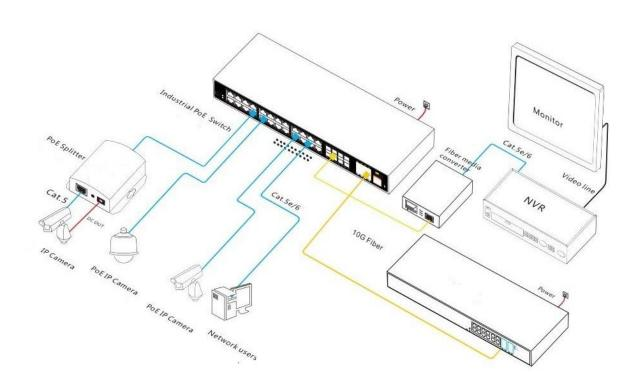
DIMENSION



A. Power indicator

- B. 24*10/100/1000M PoE ports
- C. 8*100/1000M SFP fiber combo ports D. 4*1/10G SFP+ fiber ports
- E. Console port

APPLICATION



ORDERING INFORMATION

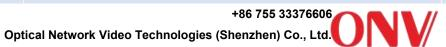
Model	Description	Built-in Power Supply
ONV-IPS58036PFM	L3 managed industrial PoE switch with 24*10/100/1000M RJ45 ports and 8*100/1000M SFP fiber combo ports and 4*1/10G uplink SFP+ fiber ports.	2*400W
ONV-IPS58036PFM-at	Port 1-24 can support IEEE 802.3 af/at PoE standard. It can support built-in redundant dual power supply input and standard 1U/19" cabinet installation.	2*600W
Note: The optical module is not included and needs to be purchased separately.		

PACKING LIST

	Content	Qty	Unit
	36-port 10G uplink managed industrial PoE switch	1	Set
	RJ45-DB9 Adapter Cable	1	PC
Packing List	AC Power Cable	1	PC
	Mounting Kits (Hanging Ear)	1	Set
	User Guide	1	PC
	Warranty Card and Certificate of Conformity	1	PC

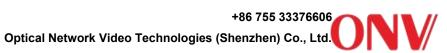
OPTICAL MODULE

Product	Model	Description	Unit
		Industrial SFP optical module, 1.25G multi-mode dual fiber	
1.25G	2630-G	850nm, transmission distance: 550m, LC interface, supports	PC
Optical		DDM function and hot plugging.	
Module	2632-G	Industrial SFP optical module, 1.25G single-mode dual fiber	PC
	2002-G	1310nm, transmission distance: 20km, LC interface, supports	FC



www	on	vcom	.com

		DDM function and hot plugging.	
	2612-T-G	Industrial SFP optical module, 1.25G single-mode single fiber TX1310nm/ RX1550nm, transmission distance: 20km, LC interface, supports DDM function and hot plugging.	PC
	2613-R-G	Industrial SFP optical module, 1.25G single-mode single fiber TX1550nm/ RX1310nm, transmission distance: 20km, LC interface, supports DDM function and hot plugging.	PC
	2612-T-G-SC	Industrial SFP optical module, 1.25G, single-mode single fiber TX1310nm/ RX1550nm, transmission distance: 20km, SC interface, supports DDM function and hot plugging.	PC
	2613-R-G-SC	Industrial SFP optical module, 1.25G, single-mode single fiber TX1550nm/ RX1310nm, transmission distance: 20km, SC interface, supports DDM function and hot plugging.	PC
	6630-G	Industrial SFP+ optical module, 10G multi-mode dual fiber 850nm, transmission distance: 300m, LC interface, supports DDM function and hot plugging.	PC
10G	7832-G	Industrial SFP+ optical module, 10G single-mode dual fiber 1310nm, transmission distance: 20km, LC interface, supports DDM function and hot plugging.	PC
Optical Module	7832-33-G	Industrial SFP+ optical module, 10G single-mode single fiber TX1330nm/ RX1270nm, transmission distance: 20km, LC interface, supports DDM function and hot plugging.	PC
	7832-27-G	Industrial SFP+ optical module, 10G single-mode single fiber TX1270nm/ RX1330nm, transmission distance: 20km, LC interface, supports DDM function and hot plugging.	PC



RELATED PRODUCT

Model	Description
ONV-IPS58028PFM	L3 managed industrial PoE switch with 24*10/100/1000M RJ45 ports and
	4*1/10G uplink SFP+ fiber ports. Port 1-24 can support IEEE 802.3 af/at
	PoE standard. It can support 2AC+DC redundant power supply input and
	standard 1U/19" cabinet installation.
ONV-IPS58052FM	L3 managed industrial PoE switch with 48*10/100/1000M RJ45 ports and
	4*1/10G uplink SFP+ fiber ports. Port 1-48 can support IEEE 802.3 af/at
	PoE standard. It can support 2AC+DC redundant power supply input and
	standard 1U/19" cabinet installation.

CONTACT US

ONV Optical Network Video Technologies (Shenzhen) Co., Ltd.

Tel: 0086-755-33376606

Fax: 0086-755-33376608

WeChat: ONV-PoE-IoT

Email: onv@onv.com.cn

Skype: onv@onv.com.cn

Website: www.onvcom.com

Headquarter Address: Room 1003, Block D, Terra Building, Futian District, Shenzhen

Factory Address: Building B3, Galaxy Artificial Intelligence Industrial Park, No. 333,

Zhongkai 6th Road, Chenjiang Street, Zhongkai High-tech Zone, Huizhou

