Product Datasheet

52-port 10G Uplink Managed Industrial PoE Switch

(ONV-IPS36048PFM)



OVERVIEW

The ONV-IPS36048PFM is a 10G uplink managed industrial PoE switch independently developed by ONV. It has 48*10/100/1000Base-T adaptive RJ45 ports and 4*1/10G uplink SFP+ fiber ports. Port 1-48 can support IEEE 802.3 af/at PoE standard and the single-port PoE power reaches 30W. As a PoE power supply device, it can automatically detect and recognize the power-receiving equipment that meets the standard and supply power through the network cable. It can supply power to PoE terminal equipment such as wireless AP, IP cameras, VoIP phones, and industrial sensors through a network cable. It also meets the network environment that needs a high-density PoE power supply. It is suitable for intelligent transportation, rail transit, electric power, mining, metallurgy, green energy, and industrial scenes such as shipping, metallurgy, and green energy construction forming a cost-effective, stable, and reliable communication network.

The ONV-IPS36048PFM has L2+ network management function to support IPV4/IPV6 management, full line-speed forwarding of static routes, complete security protection mechanism, complete ACL/QoS policy and rich VLAN functions for easy management and maintenance. Supports multiple network redundancy protocols STP/ RSTP/ MSTP (<50ms) and ITU-T G.8032 (<20ms) ERPS to improve link backup and network reliability. When a one-way network fails, communication can be quickly restored to ensure important continuous communication of applications. According to application needs, PoE

power supply management, port flow control, VLAN division, STP, RSTP, and other application configurations can be performed through Web, CLI, and SNMP network management methods.

FEATURE

■ Gigabit line speed access, uplink 1/10G SFP+ fiber port

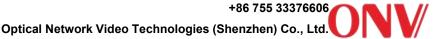
- Support non-blocking wire-speed forwarding.
- ♦ Support full-duplex based on IEEE 802.3x and half-duplex based on Backpressure.
- ♦ Support Gigabit RJ45 port and uplink 1/10G SFP+ fiber port combination, which enables users to flexibly build networking to meet the needs of various scenarios.

■ Smart PoE power supply

- PoE network management, realize PoE port power allocation, priority setting, port power status viewing, time scheduling, etc.
- Comply with IEEE 802.3 af/at PoE standard, automatically identify PoE devices for power supply, and not damage non-PoE devices.
- The PoE port supports the priority mechanism. When the remaining power is insufficient, the power of the high-priority port is given priority to avoid overloading of the device.
- 48*10/100/1000Base-T RJ45 ports support PoE power, meeting the PoE power requirements of security monitoring, industrial automation systems, wireless coverage and other scenarios.

Security

- Port isolation and storm control.
- ♦ IP+MAC+port+VLAN quadruple flexible combination binding function.
- 802.1X authentication provides authentication functions for LAN computers and
 controls the authorization status of controlled ports according to the authentication
 results.



Strong business processing ability

- Support ERPS ring network and STP/RSTP/MSTP to eliminate layer 2 loops and realize link backup.
- Support IEEE802.1Q VLAN, Users can flexibly divide VLAN, Voice VLAN, and QinQ configuration according to their needs.
- Support static and dynamic aggregation to effectively increase link bandwidth, realize load balancing, link backup, and improve link reliability.
- Support QoS, port-based, 802.1P-based and DSCP-based three priority modes and four queue scheduling algorithms: Equ, SP, WRR, and SP+WRR.
- Support ACL to filter data packets by configuring matching rule processing operations and time permissions, and provide flexible security access control policies.
- ♦ Support IGMP V1/V2/V3 multicast protocol, IGMP Snooping meets multi-terminal high-definition video surveillance and video conference access requirements.

Stable and reliable

- ♦ CCC, CE, FCC, RoHS.
- Self-developed power supply, high redundancy, providing a long-term and stable PoE power output.
- ♦ The user-friendly panel can show the device status through the LED indicator of PWR, SYS, Link, and PoE.
- ♦ Low power consumption, with fan, galvanized steel metal housing, and excellent heat dissipation to ensure stable operation of the switch.

■ Easy O&M management

- ♦ CPU monitoring, memory monitoring, Ping detection, and cable detection.
- ♦ HTTPS, SSLV3, SSH V1/V2, and other encryption methods make management more secure.
- RMON, system logs, and port traffic statistics facilitate network optimization and transformation.
- ♦ LLDP facilitates the network management system to query and determine the



communication status of the link.

♦ Web network management, CLI (Console, Telnet), SNMP (V1/V2/V3), Telnet and other diversified management and maintenance methods.

TECHNICAL SPECIFICATION

Model	ONV-IPS36048PFM		
Interface Characteristics			
	2*AC100-240V input ports		
	1*Console RS232 port (115200, N, 8,1)		
Fixed Port	4*1/10G uplink SFP+ fiber ports (Data)		
	48*10/100/1000Base-T PoE ports (Data/Power)		
	2*DC48-57V input ports (support reverse polarity protection)		
Ethernet Port	Port 1-48 can support 10/100/1000Base-T auto-sensing, full/ half duplex		
Luiemet Fort	MDI/ MDI-X self-adaption		
	10BASE-T: Cat3,4,5 UTP (≤100 meters)		
SFP Slot Port	100BASE-TX: Cat5 or later UTP (≤100 meters)		
	1000BASE-T: Cat5e or later UTP (≤100 meters)		
Twisted Pair Transmission	1/10G SFP+ optical fiber port, default no include optical module (optional		
TWISTER FAIL TRAISTILISSION	single-mode/ multi-mode, single fiber/ dual fiber optical module. LC)		
Optical Cable	Multi-mode: 850nm/ 0~550m (1.25G), 850nm/ 0~300m(10G),		
Оршса Саыс	Single-mode: 1310nm/ 0-40km, 1550nm/ 0-120km.		
Chip Parameter	Chip Parameter		
Network Management	L2+		
Туре	LZT		
	IEEE 802.3 10BASE-T, IEEE 802.3i 10Base-T, IEEE 802.3u 100Base-TX,		
Network Protocol	IEEE 802.3ab 1000Base-T, IEEE 802.3z 1000Base-X, IEEE 802.3ae		
	10GBase-SR/LR, IEEE 802.3x		
Forwarding Mode	Store and Forward (Full wire speed)		

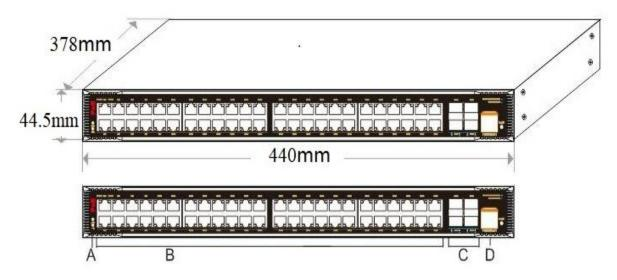
Switching Capacity	176Gbps (non-blocking)	
Forwarding Rate@64byte	131Mpps	
CPU	500MHz	
	4G	
DRAM		
FLASH	256M	
MAC	32K	
Buffer Memory	32M	
Jumbo Frame	9.6K	
LED Indicator	Power: PWR(Yellow), System: SYS(Green), Network: Link/Act (Yellow),	
	PoE: PoE (Green), Fiber port: L/A (Green)	
Reset Switch	Yes	
PoE& Power Supply		
PoE Port	Port 1 to 48	
	PoE power supply total power limit configuration	
	Power delay start, PoE work and time scheduling	
PoE Management	Port PoE working status display, Port PoE output priority configuration	
	Port PoE output power distribution, PoE on/off, af/at power distribution	
Power Supply Pin	1/2(+) 3/6 (-)	
Max Power Per Port	30W, IEEE 802.3 af/at	
Power Consumption	Standby<35W, Full load<600W	
Power Supply	Built-in power supply, AC100~240V 50-60Hz, 6.6A	
	Alarm switch port, 2*AC power input ports, 2*DC48-57V input ports	
	Dual input power port design: AC power supply priority to support	
Power Input Port	anti-reverse connection protection, and automatically switches to DC	
	connection when power fails.	
Physical Parameter		
Operation Temp/ Humidity	-40~+80°C, 5%~90% RH non condensing	
Storage Temp/ Humidity	-40~+85°C, 5%~95% RH non condensing	
Dimension (L*W*H)	440*378*44.5mm	

Net /Gross Weight	6.75kg/ 7.55kg
Installation	Desktop, 1U/19" cabinet
Certification& Warranty	
	IEC61000-4-3 (RS):10V/m (80-1000MHz)
	FCC Part 15/CISPR22 (EN55022): Class A
	IEC61000-6-2 (Common Industrial Standard)
	IEC61000-4-9 (Pulsed magnet field): 1000A/m
	IEC61000-4-10 (Damped oscillation): 30A/m 1MHz
	IEC61000-4-12/18 (Shockwave): CM2.5kV, DM1kV
Lightning Protection	Protection level: IP30, Lightning protection: 6KV 8/20us
	IEC61000-4-4(EFT): Power cable: ±4kV, data cable: ±2kV
	IEC61000-4-16 (Common-mode transmission): 30V, 300V, 1s
	IEC61000-4-2 (ESD): ±8kV contact discharge, ±15kV air discharge
	IEC61000-4-6 (Radio frequency transmission): 10V(150kHz~80MHz)
	IEC61000-4-8 (Power frequency magnetic field): 100A/m, 1000A/m, 1s-3s
	IEC61000-4-5 (Surge): Power cable: CM±4kV/ DM±2kV, data cable: ±4kV
Mechanical Properties	IEC60068-2-6 (Anti Vibration), IEC60068-2-27 (Anti Shock),
iviectianical Properties	IEC60068-2-32 (Free Fall)
Certification	CE mark, commercial, CE/LVD EN62368-1, FCC Part 15 Class A, RoHS
Warranty	5 years, lifelong maintenance.
Network Management Fea	ture
	Port green Ethernet Energy-saving setting
	Broadcast storm control based on port speed
Interface	Port temperature protection setting, IEEE 802.3x flow control (Full duplex)
	The speed limit of the message flow in the access port, mini particle size is
	64Kbps.
	ARP protocol max 1024 entries
L3 Feature	Static routing/ default routing max 128 entries
	L2+ network management, IPV4/ IPV6 dual stack management

	L3 routing and forwarding, and communication between different network
	segments and different VLAN
	Access, Trunk, and Hybrid port configurations
VLAN	Port-based VLAN (4K), IEEE802.1q, QinQ configuration
	Voice VLAN, Protocol-based VLAN, MAC address-based VLAN
Port Aggregation	LACP, Static aggregation, Max 26 aggregation groups and 8 ports per
Port Aggregation	group.
Spanning Tree	STP (IEEE802.1d), RSTP (IEEE802.1w), MSTP (IEEE802.1s)
Ding Naturals Protocol	G.8032 (ERPS), Recovery time less than 20ms. 255 Ring at most, Max
Ring Network Protocol	254 devices per ring.
Multiport	MLD Snooping, Multicast VLAN, IGMP Snooping v1/v2/v3, Max 1024
Multicast	multicast groups, Fast log out
Port Mirroring	Bidirectional data mirroring based on port
	Flow-based Rate Limiting, Flow-based redirection
0.00	Queue Scheduling Algorithm (SP, WRR, SP+WRR)
QoS	Flow-based Packet Filtering, 8*Output queues of each port
	802.1p/ DSCP priority mapping, Diff-Serv QoS, Priority Mark/ Remark
	ACL distribution based on port and VLAN
	L2-L4 packet filtering function, matching the first 80 bytes message, and
ACL	provides ACL definitions based on source MAC address, destination MAC
	address, source IP address, destination IP address, IP protocol type,
	TCP/UDP port, TCP/UDP port range, VLAN, etc.
	Mac black holes, IP source protection
	IEEE802.1X & MAC address authentication
Security	Broadcast storm control, Backup for host datum
	SSH 2.0, SSL, Port isolation, ARP message speed limit
	User hierarchical management and password protection
	Anti-DoS attack, AAA & RADIUS & TACACS+ certification
	IP-MAC-VLAN-Port binding, ARP inspection, MAC learning limit

DHCP	DHCP Client, DHCP Snooping, DHCP Server, DHCP Relay
	NTP clock, One click restore, SNMP V1/V2/V3
	System work log, Web network management (https)
	Ping detection, Link Layer Discovery Protocol (LLDP)
Management	ONV-NMS platform cluster management (LLDP+SNMP)
	Cable status check, Viewing CPU Instant Utilization Status
	Console/ AUX Modem/ Telnet/ CLI command line configuration
	FTP, TFTP, Xmodem, SFTP file upload and download management
	Web browser: Mozilla Firefox 2.5 or higher, Google Chrome V42 or higher,
	Cat5 and above Ethernet cable
System	TCP/IP, network adapter, and network operating system (such as Microsoft
	Windows, Linux, Mac OS X) installed on each computer in the network
	Cat5 and above Ethernet cable

DIMENSION

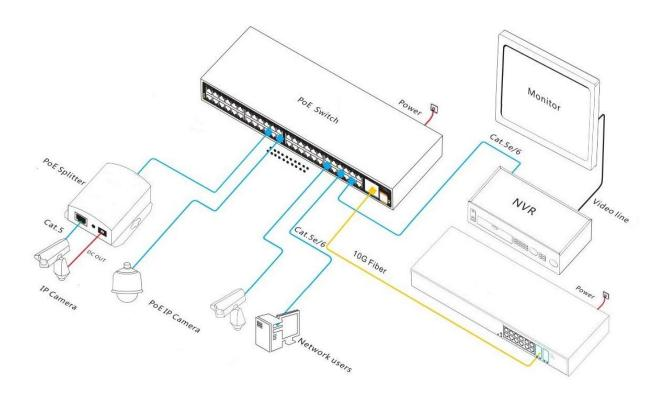


A. Working indicator

- B. 48*10/100/1000M PoE ports
- C. 4*1/10G uplink SFP+ fiber ports
- D. Console port



APPLICATION



ORDERING INFORMATION

Model	Description	Built-in Power Supply
ONV-IPS36048PFM	L2+ managed industrial PoE switch with 4*1/10G	
	uplink SFP+ fiber ports and 48*10/100/1000M	
	RJ45 ports. Port 1-48 can support IEEE 802.3	600W
	af/at PoE standard. It built-in power supply and	
	1U/19" cabinet installation.	
Note: The optical module is not included and needs to be purchased separately.		

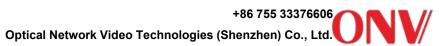
+86 755 33376606
Optical Network Video Technologies (Shenzhen) Co., Ltd.

PACKING LIST

Packing List	Content	Qty	Unit
	52-port 10G uplink managed industrial PoE switch	1	Set
	RJ45-DB9 Adapter Cable	1	PC
	AC Power Cable	1	PC
	Mounting Kits	1	Set
	User Guide	1	PC
	Warranty Card and Certificate of Conformity	1	PC

OPTICAL MODULE


Product	Model	Description	Unit
1.25G Optical Module	2630-G	Industrial SFP optical module, 1.25G multi-mode dual fiber 850nm, transmission distance: 550m, LC interface, supports DDM function and hot plugging.	PC
	2632-G	Industrial SFP optical module, 1.25G single-mode dual fiber 1310nm, transmission distance: 20km, LC interface, supports DDM function and hot plugging.	PC
	2612-T-G	Industrial SFP optical module, 1.25G single-mode single fiber TX1310nm/ RX1550nm, transmission distance: 20km, LC interface, supports DDM function and hot plugging.	PC
	2613-R-G	Industrial SFP optical module, 1.25G single-mode single fiber TX1550nm/ RX1310nm, transmission distance: 20km, LC interface, supports DDM function and hot plugging.	PC
	2612-T-SC-G	Industrial SFP optical module, 1.25G single-mode single fiber TX1310nm/ RX1550nm, transmission distance: 20km, SC interface, supports DDM function and hot plugging.	PC
	2613-R-SC-G	Industrial SFP optical module, 1.25G single-mode single fiber	PC



		TX1550nm/ RX1310nm, transmission distance: 20km, SC	
		interface, supports DDM function and hot plugging.	
		Industrial SFP+ optical module, 10G multi-mode dual fiber	
	6630-G	850nm, transmission distance: 300m, LC interface, supports	PC
		DDM function and hot plugging.	
		Industrial SFP+ optical module, 10G single-mode dual fiber	
10G Optical Module	7832-G	1310nm, transmission distance: 20km, LC interface, supports	PC
		DDM function and hot plugging.	
		Industrial SFP+ optical module, 10G single-mode single fiber	
Module	7832-33-G	TX1330nm/ RX1270nm, transmission distance: 20km, LC	PC
		interface, supports DDM function and hot plugging.	
		Industrial SFP+ optical module, 10G single-mode single fiber	
	7832-27-G	TX1270nm/ RX1330nm, transmission distance: 20km, LC	PC
		interface, supports DDM function and hot plugging.	

RELATED PRODUCT

Model	Description
ONV-IPS36028PFM	L2+ managed industrial PoE switch with 24*10/100/1000M RJ45 ports and
	4*1/10G uplink SFP+ fiber ports. Port 1-24 can support IEEE 802.3 af/at
	PoE standard. It built-in power supply and 1U/19" cabinet installation.
ONV-IPS36036PFM	L2+ managed industrial PoE switch with 24*10/100/1000M RJ45 ports and
	8*100/1000M SFP fiber ports and 4*1/10G uplink SFP+ fiber ports. Port
	1-24 can support IEEE 802.3 af/at PoE standard. It built-in power supply
	and 1U/19" cabinet installation.



www.onvcom.com

CONTACT US

ONV Optical Network Video Technologies (Shenzhen) Co., Ltd.

Tel: 0086-755-33376606

Fax: 0086-755-33376608

WeChat: ONV-PoE-IoT

Email: onv@onv.com.cn

Skype: onv@onv.com.cn

Website: www.onvcom.com

Headquarter Address: Room 1003, Block D, Terra Building, Futian District, Shenzhen

Factory Address: Building B3, Galaxy Artificial Intelligence Industrial Park, No. 333,

Zhongkai 6th Road, Chenjiang Street, Zhongkai High-tech Zone, Huizhou